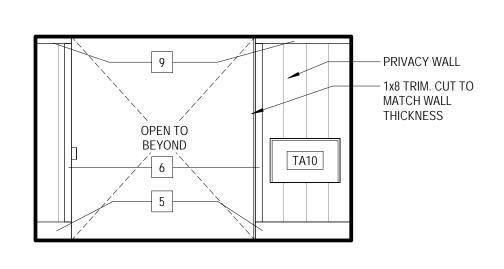
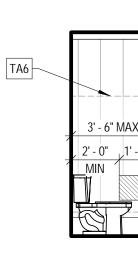
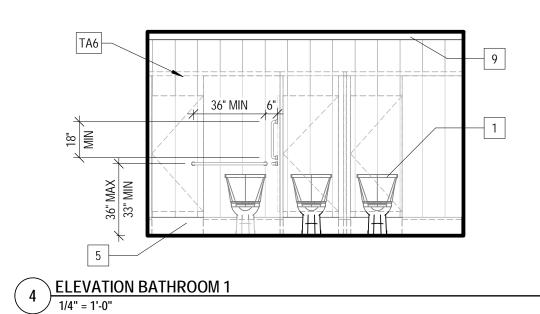


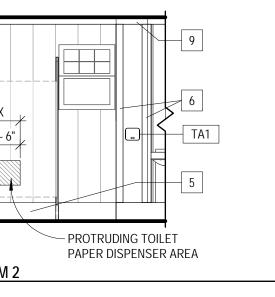
6 ELEVATION BATHROOM 3 / 1/4" = 1'-0"



5 ELEVATION BATHROOM 2 1/4" = 1'-0"





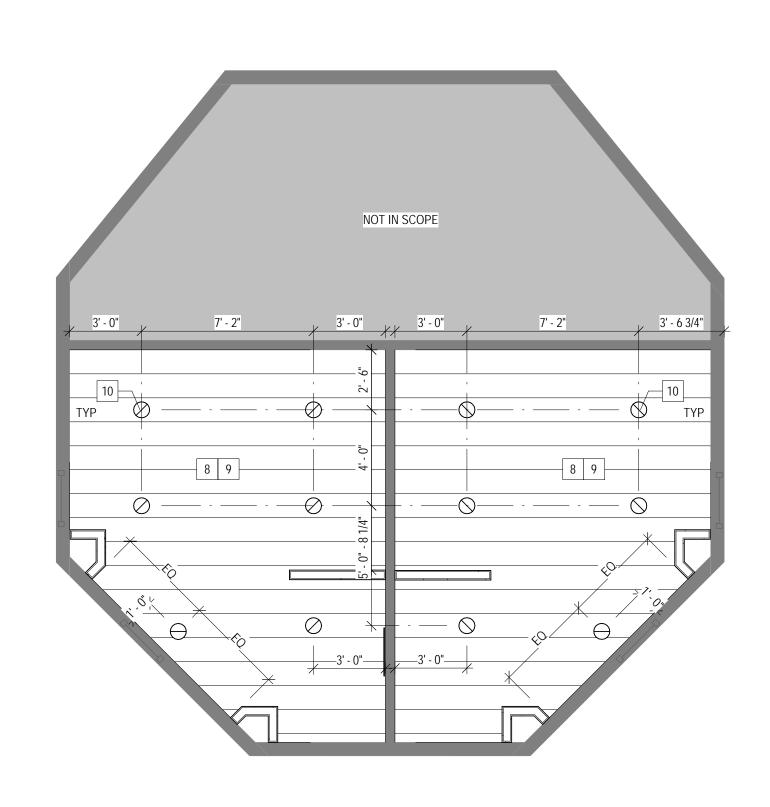


- NEW 5/4 TRIM. MATCH EXISTING SIZE. PAINT TO MATCH EXISTING

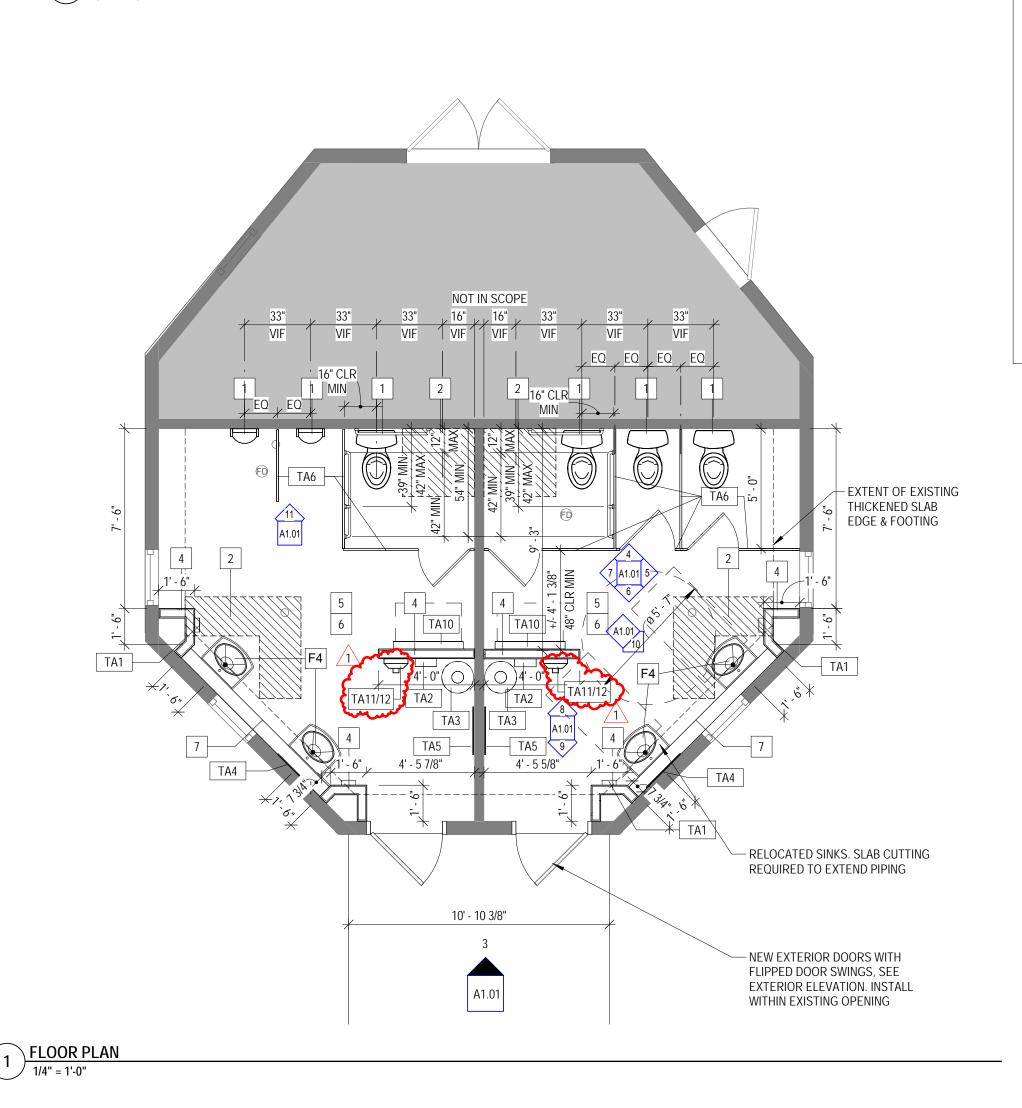
- NEW 5/4X4 TRIM. PAINT TO MATCH EXISTING - NEW 34"X12" TRANSOMS TO MATCH EXISTING, FIELD PAINT TO MATCH EXISTING NEW 5/4X8 TRIM. PAINT TO MATCH EXISTING - 7"x9"x1" WOOD TRIM, PAINT TO MATCH ADJACENT TRIM. ADA SIGNAGE TO BE LOCATED HERE. PROVIDE DRIP CAP ABOVE
- NEW 5/4X4 TRIM. PAINT TO MATCH EXISTING - NEW 36"X80" DOORS TO MATCH EXISTING PANEL LAYOUT. FIBERGLASS. PAINT TO MATCH EXISTING NEW GRADE CLEAR WHITE CEDAR SHINGLE SIDING WITH NEW WEATHER BARRIER

- NEW 5/4X4 TRIM. PAINT TO MATCH EXISTING

– NEW 2X4 WEATHER SKIRT. CUT TOP AT 30 DEGREE ANGLE TO MATCH EXISTING. PROVIDE NEW ALUMINUM FLASHING BEHIND



2 FLOOR PLAN RCP / 1/4" = 1'-0"



#### GENERAL PLAN NOTES

- 1. GENERAL CONTRACTOR SHALL VERIFY ALL FIELD CONDITIONS AND DIMENSIONS. NOTIFY ARCHITECT IF FIELD CONDITIONS ARE DIFFERENT THAN SHOWN IN THE DRAWINGS.
- 2. EXTERIOR DIMENSION ARE GIVEN FROM FACE OF STUD TO FACE OF STUD, TYP. 3. INTERIOR DIMENSIONS ARE GIVEN FROM FACE
- OF STUD TO FACE OF STUD U.N.O. 4. ALL DOORS SHALL BE INSTALLED WITH HINGED SIDE OF FINISHED OPENING 6" FROM ADJACENT WALL, OR CENTERED WITHIN WALL, UNLESS
- NOTED OTHERWISE. 5. ALL DOORS INTENDED FOR PASSAGE MUST MEET ACCESSIBILITY MANEUVERING
- CLEARANCES. 6. EXTERIOR OPENINGS ARE DIMENSIONED TO CENTER LINE OF OPENING UNLESS NOTED
- OTHERWISE. 7. SEE SCHEDULES ON SHEET A1.02 FOR FIXTURES AND FINISHES

#### NEW CONSTRUCTION KEYNOTES

- NEW FIXTURE AT EXISTING PIPING FIXTURE. MODIFY EXISTING PIPING FIXTURE AS NEEDED. INSTALL NEW EXPOSED VALVES.
- PATCH CONCRETE SLAB TO BE SMOOTH 2 AND LEVEL WITH EXISTING FLOOR.
- 3 NOT USED
- 4 NEW FULL HEIGHT WALL. 2X4 STUDS AT 24" OC. PROVIDE PT SILL. PROVIDE 12" #3 PINE TNG BOARD. PAINTED TO MATCH EXISTING.
- 5 PROVIDE NEW 1X10 WOOD BASE. PROVIDE SEALANT AT JOINT WITH WALL PROVIDE 1X4 CORNER BOARDS AT ALL
- 6 INTERIOR OUTSIDE CORNERS.
- NEW STEM WALL. 2X4 STUDS AT 24" OC. PROVIDE PT SILL. PROVIDE 12" #3 PINE TNG BOARD. PROVIDE CONTINUOUS WOOD CAP. PAINTED TO MATCH EXISTING.
- 8 PROVIDE NEW 12" #3 PINE T&G FOR CEILING. PAINT PER FINISH SCHEDULE
- 9 PROVIDE 1X4 PERIMETER TRIM
- 10 NEW LIGHT FIXTURES, TYPE A1. SEE SCHEDULE



273 CORPORATE DRIVE PORTSMOUTH, NH 03801 T 603.436.2551 www.jsainc.com

**CIVIL ENGINEER** HALEY WARD 200 GRIFFIN RD, UNIT 14 PORTSMOUTH, NH 03802

### FOUR TREE ISLAND ADA RESTROOM RENO 4 Four Tree Island Portsmouth, NH 03801

## CITY OF PORTSMOUTH





Scale: Date: Project Number: As indicated 9/9/2024 24076.00

REVISIONS NO. DESCRIPTION 1 ADDENDUM 1

DATE 9/30/2024

# CONSTRUCTION DOCUMENTS

FIRST FLOOR PLAN

A1.01

COPYRIGHT © 2024

DIVISION 011000 - Supplementary Front End       1. Provide in         1. BABAR Requirements       2. Provide in         a. All construction contracts in excess of the simplified acquisition threshold, which is currently \$25(00), will be subject to the Build America, Buy America Act provisions, unless excepted by a waiver. Additional guidance for contractors is available by       DIVISION 073129         b. If subject to BABAA provisions the following materials must comply: Iron and Steel, non- ferrous metals, lumber, composite building materials, and plastic and polymer based pipe and tube       2. Matching , Stainless :         2. Temporary Heat       2. Contractor is responsible to provide temporary heat to ensure proper installation an application of materials and products.       2. Provide in indicated.         DIVISION 012300 - ALTERNATES       3. Internate 1: Alternate 1: Alternate 1 consists of all exterior paving work described on Civil drawings. This consists of the removal of existing pavers, adjusted slopes, and reinstallation of pavers. A portion of new, matching, pavers will be required as described in the drawings. The extent of impermeable surface remains unchanged.       DIVISION 081610         1. Remove existing extentor trim, doors, and transom as described on architectural demolition drawings. Extent of removal and acope of work to be limited to area described. Future repairs are planned outside of this project for the remaining of the extentor and roof and concrete       DIVISION 0824100         2. Demolds of this project for the remaining of the extentor and roof indicated on the drawings. Construction waste legally, separated as required by the local authority       3. Fleid paint <th>Construction Documents – September 9, 2024 Updated 9/30/2024 WEATHER BARRIERS mable WRB. Benjamin Obdyke Flatwrap or equal. sition flashing recommended by manufacturer vide above WRB plus Benjamin Obdyke Slicker Classic Rainscreen or equal NATURAL WOOD SHINGLES " white cedar shingles to match existing isting weathering dimension lel nails JOINT SEALANTS rior, silicone joint sealant at all exterior openings. Provide backer rod where rior sanitary sealant between plumbing fixtures and the wall/floor rior paintable Acrylic Latex Sealant at all at all interior trim edges and joints FIBERGLASS DOORS AND FRAMES glass 6 panel door. Basis-of-design Pella 6 panel Fiberglass Entry door or equal ed. Field paint to match existing trim match new floor plan for hardware</th> <th>Four Tree Island ADA Restroom Reno 24076.00 Prep existing floor and apply Primer: Sherwin Williams TopCoat: Sherwin Williams Floor Prep: Prep existing f CSP #1-3, remove existing recommend product (BOD DIVISION 101400 - SIGNAGE 1. Provide 6"x8" ADA compliant restroot 2. Sign to display the gender for the bar wheelchair accessible icon. 3. Aluminum lettering against a Black p 4. Basis-of-design: Seton Outdoor Alum DIVISION 102110 – TOILET COMPARTMEN 1. Provide blocking as required to prop 2. Partitions to be floor and ceiling and 3. Partitions must be capable of suppor 4. Phenolic partitions with color through 5. Provide 12" clear above the finished 6. Basis-of-design: ASI Phenolic Color</th>	Construction Documents – September 9, 2024 Updated 9/30/2024 WEATHER BARRIERS mable WRB. Benjamin Obdyke Flatwrap or equal. sition flashing recommended by manufacturer vide above WRB plus Benjamin Obdyke Slicker Classic Rainscreen or equal NATURAL WOOD SHINGLES " white cedar shingles to match existing isting weathering dimension lel nails JOINT SEALANTS rior, silicone joint sealant at all exterior openings. Provide backer rod where rior sanitary sealant between plumbing fixtures and the wall/floor rior paintable Acrylic Latex Sealant at all at all interior trim edges and joints FIBERGLASS DOORS AND FRAMES glass 6 panel door. Basis-of-design Pella 6 panel Fiberglass Entry door or equal ed. Field paint to match existing trim match new floor plan for hardware	Four Tree Island ADA Restroom Reno 24076.00 Prep existing floor and apply Primer: Sherwin Williams TopCoat: Sherwin Williams Floor Prep: Prep existing f CSP #1-3, remove existing recommend product (BOD DIVISION 101400 - SIGNAGE 1. Provide 6"x8" ADA compliant restroot 2. Sign to display the gender for the bar wheelchair accessible icon. 3. Aluminum lettering against a Black p 4. Basis-of-design: Seton Outdoor Alum DIVISION 102110 – TOILET COMPARTMEN 1. Provide blocking as required to prop 2. Partitions to be floor and ceiling and 3. Partitions must be capable of suppor 4. Phenolic partitions with color through 5. Provide 12" clear above the finished 6. Basis-of-design: ASI Phenolic Color
Updated 9/30/2024           DIVISION 011000 - Supplementary Front End         1. Provide of 2. Provide of 3. Pro	WEATHER BARRIERS         nable WRB. Benjamin Obdyke Flatwrap or equal.         sition flashing recommended by manufacturer         vide above WRB plus Benjamin Obdyke Slicker Classic Rainscreen or equal         NATURAL WOOD SHINGLES         " white cedar shingles to match existing         isting weathering dimension         el nails         JOINT SEALANTS         rior sanitary sealant between plumbing fixtures and the wall/floor         for paintable Acrylic Latex Sealant at all at all interior trim edges and joints         FIBERGLASS DOORS AND FRAMES         glass 6 panel door. Basis-of-design Pella 6 panel Fiberglass Entry door or equal         ed. Field paint to match existing trim         natch new floor plan         for hardware	<ul> <li>Prep existing floor and apply</li> <li>Primer: Sherwin Williams</li> <li>TopCoat: Sherwin Williams</li> <li>TopCoat: Sherwin Williams</li> <li>Floor Prep: Prep existing freeommend product (BOD</li> <li><u>DIVISION 101400 - SIGNAGE</u></li> <li>Provide 6"x8" ADA compliant restroct</li> <li>Sign to display the gender for the bar wheelchair accessible icon.</li> <li>Aluminum lettering against a Black p</li> <li>Basis-of-design: Seton Outdoor Alur</li> <li><u>DIVISION 102110 - TOILET COMPARTMEN</u></li> <li>Provide blocking as required to prop</li> <li>Partitions to be floor and ceiling and</li> <li>Partitions must be capable of support</li> <li>Phenolic partitions with color through</li> <li>Provide 12" clear above the finished</li> </ul>
Division 01200 – Supplementary Front End         Division 072500           1. BABAA Requirements         a. All construction contracts in excess of the simplified acquisition threshold, which is currently \$250,000, by a waive. Additional guidaneeioa, Buy America Act provisions, unless excepted by a waive. Additional guidaneeioa, Buy America Act provisions, unless excepted by a waive. Additional guidaneeioa, Buy America Act provisions, unless excepted by a waive. Additional guidaneeioa, Buy America Act provisions, unless excepted by a waive. Additional guidaneeioa, Buy America Act provisions, unless excepted by a waive. Additional guidaneeioa, Buy America Act provisions, unless excepted by a waive. Additional guidaneeioa, Buy America Act provisions, and tube         Division 073200           2. Temporary Heat a. Contractor is responsible to provide temporary heat to ensure proper installation and application of reaking pavers, adjusted signes, and reinstallation of pavers. A portion of new, matching, pavers will be required as described on Civil drawings. This consists of the removal ead scepted in the drawings. The extent of impormeable surface remains unchanged.         Division 03200 1. Provide in 3. Sceptel III 3. Sceptel III 3. Sceptel III 3. Sceptel III 3. Sceptel III 3. Sceptel III 3. Objecte of ontervale and scope of work to be limited to area described. Future repairs are planeed outside of this project for the remaining of the exterior and rof 3. Field paul 4. Advise architect of any roted or drawings. Construction of new interior walls 5. Reinforcing bars to be provided with 1½" minimum coverage. Provide size and spacing as indicated on the drawings are future to support limited work 5. Provide dimensional lumber as indicated on drawings. Construction of new interior walls 5. Provide dimensional lumber as indicated on drawings. Construction of new interior walls 5. Provide word bio cind as th	WEATHER BARRIERS hable WRB. Benjamin Obdyke Flatwrap or equal. sition flashing recommended by manufacturer vide above WRB plus Benjamin Obdyke Slicker Classic Rainscreen or equal <u>NATURAL WOOD SHINGLES</u> " white cedar shingles to match existing isting weathering dimension el nails <u>JOINT SEALANTS</u> rior, silicone joint sealant at all exterior openings. Provide backer rod where rior sanitary sealant between plumbing fixtures and the wall/floor for paintable Acrylic Latex Sealant at all at all interior trim edges and joints <u>FIBERGLASS DOORS AND FRAMES</u> glass 6 panel door. Basis-of-design Pella 6 panel Fiberglass Entry door or equal ed. Field paint to match existing trim natch new floor plan for hardware	<ul> <li>Prep existing floor and apply</li> <li>Primer: Sherwin Williams</li> <li>TopCoat: Sherwin Williams</li> <li>TopCoat: Sherwin Williams</li> <li>Floor Prep: Prep existing freeommend product (BOD</li> <li><u>DIVISION 101400 - SIGNAGE</u></li> <li>Provide 6"x8" ADA compliant restroct</li> <li>Sign to display the gender for the bar wheelchair accessible icon.</li> <li>Aluminum lettering against a Black p</li> <li>Basis-of-design: Seton Outdoor Alur</li> <li><u>DIVISION 102110 - TOILET COMPARTMEN</u></li> <li>Provide blocking as required to prop</li> <li>Partitions to be floor and ceiling ancl</li> <li>Partitions must be capable of support</li> <li>Provide 12" clear above the finished</li> </ul>
DIVISION 011000 - Supplementary Front End       1. Provide in         1. BABAR Requirements       2. Provide in         a. All construction contracts in excess of the simplified acquisition threshold, which is currently \$25(00), will be subject to the Build America, Buy America Act provisions, unless excepted by a waiver. Additional guidance for contractors is available by       DIVISION 073129         b. If subject to BABAA provisions the following materials must comply: Iron and Steel, non- ferrous metals, lumber, composite building materials, and plastic and polymer based pipe and tube       2. Matching , Stainless :         2. Temporary Heat       2. Contractor is responsible to provide temporary heat to ensure proper installation an application of materials and products.       2. Provide in indicated.         DIVISION 012300 - ALTERNATES       3. Internate 1: Alternate 1: Alternate 1 consists of all exterior paving work described on Civil drawings. This consists of the removal of existing pavers, adjusted slopes, and reinstallation of pavers. A portion of new, matching, pavers will be required as described in the drawings. The extent of impermeable surface remains unchanged.       DIVISION 081610         1. Remove existing extentor trim, doors, and transom as described on architectural demolition drawings. Extent of removal and acope of work to be limited to area described. Future repairs are planned outside of this project for the remaining of the extentor and roof and concrete       DIVISION 0824100         2. Demolds of this project for the remaining of the extentor and roof indicated on the drawings. Construction waste legally, separated as required by the local authority       3. Fleid paint <td>hable WRB. Benjamin Obdyke Flatwrap or equal. sition flashing recommended by manufacturer vide above WRB plus Benjamin Obdyke Slicker Classic Rainscreen or equal <u>NATURAL WOOD SHINGLES</u> " white cedar shingles to match existing isting weathering dimension iel nails <u>JOINT SEALANTS</u> rior, silicone joint sealant at all exterior openings. Provide backer rod where rior sanitary sealant between plumbing fixtures and the wall/floor rior paintable Acrylic Latex Sealant at all at all interior trim edges and joints <u>FIBERGLASS DOORS AND FRAMES</u> glass 6 panel door. Basis-of-design Pella 6 panel Fiberglass Entry door or equal ed. Field paint to match existing trim natch new floor plan for hardware</td> <td><ul> <li>Primer: Sherwin Williams J.</li> <li>TopCoat: Sherwin Williams J.</li> <li>TopCoat: Sherwin Williams J.</li> <li>Floor Prep: Prep existing free CSP #1-3, remove existing recommend product (BOD)</li> <li>DIVISION 101400 - SIGNAGE</li> <li>Provide 6"x8" ADA compliant restroct</li> <li>Sign to display the gender for the bawheelchair accessible icon.</li> <li>Aluminum lettering against a Black p.</li> <li>Basis-of-design: Seton Outdoor Alum</li> <li>DIVISION 102110 - TOILET COMPARTMENT</li> <li>Provide blocking as required to prop</li> <li>Partitions to be floor and ceiling and</li> <li>Partitions must be capable of support</li> <li>Provide 12" clear above the finished</li> </ul></td>	hable WRB. Benjamin Obdyke Flatwrap or equal. sition flashing recommended by manufacturer vide above WRB plus Benjamin Obdyke Slicker Classic Rainscreen or equal <u>NATURAL WOOD SHINGLES</u> " white cedar shingles to match existing isting weathering dimension iel nails <u>JOINT SEALANTS</u> rior, silicone joint sealant at all exterior openings. Provide backer rod where rior sanitary sealant between plumbing fixtures and the wall/floor rior paintable Acrylic Latex Sealant at all at all interior trim edges and joints <u>FIBERGLASS DOORS AND FRAMES</u> glass 6 panel door. Basis-of-design Pella 6 panel Fiberglass Entry door or equal ed. Field paint to match existing trim natch new floor plan for hardware	<ul> <li>Primer: Sherwin Williams J.</li> <li>TopCoat: Sherwin Williams J.</li> <li>TopCoat: Sherwin Williams J.</li> <li>Floor Prep: Prep existing free CSP #1-3, remove existing recommend product (BOD)</li> <li>DIVISION 101400 - SIGNAGE</li> <li>Provide 6"x8" ADA compliant restroct</li> <li>Sign to display the gender for the bawheelchair accessible icon.</li> <li>Aluminum lettering against a Black p.</li> <li>Basis-of-design: Seton Outdoor Alum</li> <li>DIVISION 102110 - TOILET COMPARTMENT</li> <li>Provide blocking as required to prop</li> <li>Partitions to be floor and ceiling and</li> <li>Partitions must be capable of support</li> <li>Provide 12" clear above the finished</li> </ul>
DIVISION 011000 - Supplementary Front End       1. Provide in         1. BARA Requirements       2. Provide in         a. All construction contracts in excess of the simplified acquisition threshold, which is currently \$25(000, will be subject to the Build America, Buy America Act provisions, unless excepted by a waiver. Additional guidance for contractors is available by       DIVISION 073129         b. If subject to BABAA provisions the following materials must comply. Iron and Steel, non- ferrous metals, lumber, composite building materials, and plastic and polymer based pipe and tube       DIVISION 07320         2. Temporary Heat       DIVISION 012300 - ALTERNATES       DIVISION 012300 . Provide in indicated.         1. Alternate 1: Alternate 1 consists of all exterior paving work described on Civil drawings. This consists of the removal of existing pavers, adjusted slopes, and reinstallation of pavers. A portion of new, matching, pavers will be required as described in the drawings. The extent of impermeable surface remains unchanged.       DIVISION 03510 . Provide fit         DIVISION 024100 - DEMOLITION       4. Bacopie Hinding plumbing future, lighting, trim, piping, and concrete       DIVISION 085413 . Steope Irm are out of and concrete       DIVISION 085413 . Steope Irm are out of and concrete       DIVISION 085410 . Provide fit         1. Provide by poly concrete.       0. Divide of manged with 1 ½" minimum coverage. Provide size and spacing as indicated on the drawings.       Provide size and spacing as indicated on drawings. Construction of new interior walls       DIVISION 085010 . Provide bit are provide wood blocking as required to a provide wood blocking as requ	hable WRB. Benjamin Obdyke Flatwrap or equal. sition flashing recommended by manufacturer vide above WRB plus Benjamin Obdyke Slicker Classic Rainscreen or equal <u>NATURAL WOOD SHINGLES</u> " white cedar shingles to match existing isting weathering dimension iel nails <u>JOINT SEALANTS</u> rior, silicone joint sealant at all exterior openings. Provide backer rod where rior sanitary sealant between plumbing fixtures and the wall/floor rior paintable Acrylic Latex Sealant at all at all interior trim edges and joints <u>FIBERGLASS DOORS AND FRAMES</u> glass 6 panel door. Basis-of-design Pella 6 panel Fiberglass Entry door or equal ed. Field paint to match existing trim natch new floor plan for hardware	<ul> <li>TopCoat: Sherwin William.</li> <li>Floor Prep: Prep existing for CSP #1-3, remove existing recommend product (BOD)</li> <li>DIVISION 101400 - SIGNAGE</li> <li>Provide 6"x8" ADA compliant restroct</li> <li>Sign to display the gender for the bar wheelchair accessible icon.</li> <li>Aluminum lettering against a Black p</li> <li>Basis-of-design: Seton Outdoor Alum</li> <li>DIVISION 102110 - TOILET COMPARTMENT</li> <li>Provide blocking as required to prop</li> <li>Partitions to be floor and ceiling and</li> <li>Partitions must be capable of support</li> <li>Provide 12" clear above the finished</li> </ul>
1. BABAA Requirements       2. Provide tri         a. All construction contracts in excess of the simplified acquisition threshold, which is currently \$250,000, will be subject to the Build America, Buy America Act provisions, unless excepted by a waiver. Additional guidance for contractors is available by contacting (603) 610–7281.       3. At cedar provisions, for following materials, and plastic and polymer based pipe       3. Stainless :         and tube       Contractor is responsible to provide temporary heat to ensure proper installation and application of materials and products.       2. Provide in 1. Provide expension of materials and products.       2. Provide in 1. Provide expension of materials and products.       2. Provide in 1. Provide expension of materials and products.       2. Provide in 1. Provide expension of materials and products.       2. Provide in 1. Provide expension of materials and products.       2. Provide in 1. Provide expension of materials and products.       2. Provide in 1. Provide expension of materials and products.       2. Provide in 1. Provide expension of materials and products.       2. Provide in 1. Provide expension of materials and products.       2. Provide in 1. Provide expension and contract expension and products.       2. Provide in 1. Provide expension expensis expens	sition flashing recommended by manufacturer vide above WRB plus Benjamin Obdyke Slicker Classic Rainscreen or equal <u>NATURAL WOOD SHINGLES</u> " white cedar shingles to match existing sting weathering dimension rel nails <u>JOINT SEALANTS</u> rior, silicone joint sealant at all exterior openings. Provide backer rod where rior sanitary sealant between plumbing fixtures and the wall/floor rior paintable Acrylic Latex Sealant at all at all interior trim edges and joints <u>FIBERGLASS DOORS AND FRAMES</u> glass 6 panel door. Basis-of-design Pella 6 panel Fiberglass Entry door or equal ed. Field paint to match existing trim natch new floor plan for hardware	<ul> <li>Floor Prep: Prep existing the CSP #1-3, remove existing recommend product (BOD)</li> <li><u>DIVISION 101400 - SIGNAGE</u></li> <li>Provide 6"x8" ADA compliant restroct</li> <li>Sign to display the gender for the bar wheelchair accessible icon.</li> <li>Aluminum lettering against a Black p</li> <li>Basis-of-design: Seton Outdoor Alum</li> <li><u>DIVISION 102110 - TOILET COMPARTMEN</u></li> <li>Provide blocking as required to prop</li> <li>Partitions to be floor and ceiling and</li> <li>Partitions must be capable of support</li> <li>Provide 12" clear above the finished</li> </ul>
a. All construction contracts in excess of the simplified acquisition threshold, which is       3. At cedar p         currently \$250,00, will be subject to the Build America, Buy America ALP provisions, unless excepted by a waiver. Additional guidance for contractors is available by       DIVISION 073129         contacting (60) \$160-7281.       Contractor is responsible to Building materials must comply: Iron and Steel, non-       2. Matching , tennos metals, lumber, composite building materials must comply: Iron and Steel, non-       3. At contractor is responsible to provide temporary heat to ensure proper installation and application of materials and products.       DIVISION 073129         2. Temporary Heat       2. Contractor is responsible to provide temporary heat to ensure proper installation and application of materials and products.       2. Provide no.         DIVISION 012300 - ALTERNATES       3. Internate 1. Alternate 1 consists of all exterior paving work described on Civil drawings. This consists of the removal of desking pavers, adjusted slopes, and reinstallation of pavers. A portion of new, matching, pavers will be required as described in the drawings. The extent of in premeable surface remains unchanged.       DIVISION 05100 (01)         DIVISION 024100 - DEMOLITION       4. See 03711       1. Remove existing exterior framewal and scope of work to be limited to area described. Future repairs are planed outside of this project for the remaining plutoning fixtures, lighting, trim, piping, and concrete       DIVISION 05413         1. Drovide point on and cate of the moval and scope of work to be limited to area described.       4. Basisi-of:C         DIVISION 063	vide above WRB plus Benjamin Obdyke Slicker Classic Rainscreen or equal          NATURAL WOOD SHINGLES         " white cedar shingles to match existing isting weathering dimension el nails         JOINT SEALANTS         rior, silicone joint sealant at all exterior openings. Provide backer rod where         rior sanitary sealant between plumbing fixtures and the wall/floor         rior paintable Acrylic Latex Sealant at all at all interior trim edges and joints         FIBERGLASS DOORS AND FRAMES         rglass 6 panel door. Basis-of-design Pella 6 panel Fiberglass Entry door or equal         ed. Field paint to match existing trim         natch new floor plan         for hardware	CSP #1-3, remove existing recommend product (BOD DIVISION 101400 - SIGNAGE 1. Provide 6"x8" ADA compliant restroc 2. Sign to display the gender for the ba wheelchair accessible icon. 3. Aluminum lettering against a Black p 4. Basis-of-design: Seton Outdoor Alum DIVISION 102110 – TOILET COMPARTMEN 1. Provide blocking as required to prop 2. Partitions to be floor and ceiling and 3. Partitions must be capable of suppor 4. Phenolic partitions with color through 5. Provide 12" clear above the finished
currently \$250,000, will be subject to the Build America, Buy America Act provisions, unless excepted by a waiver. Additional guidance for contractors is available by contacting (603) 610-7281.         DIVISION 073120           b.         If subject to BABAA provisions the following materials must compty: Iron and Steel, non- ferrous metals, lumber, composite building materials, and plastic and polymer based pipe and tube         3. Stainless :           2.         Temporary Heat         DIVISION 073200           a.         Contractor is responsible to provide temporary heat to ensure proper installation and application of materials and products.         DIVISION 073200           DIVISION 012300 - ALTERNATES         3. Provide of indicated         3. Provide of Provide provide temporary heat           1.         Alternate 1: Alternate 1 consists of all exterior paving work described on Civil drawings. This consists of the removal of existing pavers, adjusted slopes, and reinstallation of pavers. A portion of new, matching, pavers will be required as described in the drawings. The extent of impermeeable surface remains unchanged.         DIVISION 026100           DIVISION 024100 - DEMOLITION         4. See 08710         1. Remove existing pavers, adjusted slopes, and reins and cord of and concrete         DIVISION 086100           2.         Demolition as indicated on the demolition plans including plumbing fixtures, lighting, trim, piping, and concrete         3. Foroide and 3. Provide and 3. Provide differencips are to be provided with 1 ½" minimum coverage. Provide size and spacing as indicated on the drawings.         Provide bio 3. Provide differencips are	NATURAL WOOD SHINGLES         " white cedar shingles to match existing isting weathering dimension tel nails         JOINT SEALANTS         rior, silicone joint sealant at all exterior openings. Provide backer rod where         tior sanitary sealant between plumbing fixtures and the wall/floor         tior paintable Acrylic Latex Sealant at all at all interior trim edges and joints         FIBERGLASS DOORS AND FRAMES         glass 6 panel door. Basis-of-design Pella 6 panel Fiberglass Entry door or equal         ed. Field paint to match existing trim         natch new floor plan         for hardware	recommend product (BOD         DIVISION 101400 - SIGNAGE         1.       Provide 6"x8" ADA compliant restroct         2.       Sign to display the gender for the base wheelchair accessible icon.         3.       Aluminum lettering against a Black p         4.       Basis-of-design: Seton Outdoor Alum         DIVISION 102110 – TOILET COMPARTMENT         1.       Provide blocking as required to prop         2.       Partitions must be capable of support         3.       Partitions must be capable of support         4.       Phenolic partitions with color through         5.       Provide 12" clear above the finished
unless excepted by a waiver. Additional guidance for contractors is available by contacting (60) 610-7231         DINISION 073102           b.         If subject to BABAA provisions the following materials, and plastic and polymer based pipe and tube         3. Stainless :           2.         Temporary Heat         2.           a.         Contractor is responsible to provide temporary heat to ensure proper installation and application of materials and products.         2.           DIVISION 012300 - ALTERNATES         2.         Provide in           1.         Alternate 1: consists of all exterior paving work described on Civil drawings. This consists of the removal of existing pavers, adjusted siopes, and reinstallation of pavers. A portion of new, matching, pavers will be required as described in the drawings. The extent of impermeable surface remains unchanged.         DIVISION 0361610           0.VISION 024100 - DEMOLITION         4. See 0871         3.         Stainless :           1.         Remove existing exterior trim, doors, and transom as described. Future repairs are planned outside of this project for the remaining of the exterior and roof and concrete         DIVISION 036101         4. See 0871           2.         Derovide is and vocted as required by the local authority         3. Field paint         3. Strick as a sout of a concrete         2. Match exis           3.         Dispose of construction waste legally, separated as required by the local authority         4. Basis-of-C         3. Field paint	<ul> <li>white cedar shingles to match existing sting weathering dimension ell nails</li> <li>JOINT SEALANTS rior, silicone joint sealant at all exterior openings. Provide backer rod where</li> <li>rior sanitary sealant between plumbing fixtures and the wall/floor rior paintable Acrylic Latex Sealant at all at all interior trim edges and joints</li> <li><u>FIBERGLASS DOORS AND FRAMES</u> glass 6 panel door. Basis-of-design Pella 6 panel Fiberglass Entry door or equal ed. Field paint to match existing trim natch new floor plan for hardware</li> </ul>	<ul> <li><u>DIVISION 101400 - SIGNAGE</u> <ol> <li>Provide 6"x8" ADA compliant restroct</li> <li>Sign to display the gender for the bar wheelchair accessible icon.</li> <li>Aluminum lettering against a Black p</li> <li>Basis-of-design: Seton Outdoor Alur</li> </ol> </li> <li><u>DIVISION 102110 - TOILET COMPARTMEI</u> <ol> <li>Provide blocking as required to prop</li> <li>Partitions to be floor and ceiling and</li> <li>Partitions must be capable of support</li> <li>Phenolic partitions with color through</li> <li>Provide 12" clear above the finished</li> </ol> </li> </ul>
contracting (603) 610-7281.       1. Grade "cite"         b. If subject to BABA provisions the following materials must comply: Iron and Steel, non-ferrous metals, lumber, composite building materials, and plastic and polymer based pipe and tube       3. Stainless :         a. Contractor is responsible to provide temporary heat to ensure proper installation and application of materials and products.       DIVISION 073200         DIVISION 012300 - ALTERNATES       3. Provide on indicated in the drawings. This consists of the removal of existing pavers, adjusted slopes, and reinstallation of pavers. A portion of new matching, pavers will be required as described in the drawings. The extent of impermeable surface remains unchanged.       DIVISION 02100-DEMOLITION         1. Remove existing pavers, adjusted slopes, and reinstallation of pavers. A portion of new existing pavers, adjusted slopes, and reinstallation and frawings. Extent of removal and scope of work to be limited to area described. Future repairs are planed outside of the groups including plumbing fixtures, lighting, trim, piping, and concrete       DIVISION 026100         1. Alternation and divide of the demolition planes including plumbing fixtures, lighting, trim, piping, and concrete       1. Scope limit are out of 1. Provide bit 2. Provide provide 3. Sopole iconcrete.         2. Divide 3500 0.2. CAST IN PLACE CONCRETE       DIVISION 087100         1. Sec 08110       1. Provide bit 3. Provide and 3. Provide an	<ul> <li>white cedar shingles to match existing sting weathering dimension ell nails</li> <li>JOINT SEALANTS rior, silicone joint sealant at all exterior openings. Provide backer rod where</li> <li>rior sanitary sealant between plumbing fixtures and the wall/floor rior paintable Acrylic Latex Sealant at all at all interior trim edges and joints</li> <li><u>FIBERGLASS DOORS AND FRAMES</u> glass 6 panel door. Basis-of-design Pella 6 panel Fiberglass Entry door or equal ed. Field paint to match existing trim natch new floor plan for hardware</li> </ul>	<ol> <li>Provide 6"x8" ADA compliant restroct</li> <li>Sign to display the gender for the base wheelchair accessible icon.</li> <li>Aluminum lettering against a Black p</li> <li>Basis-of-design: Seton Outdoor Alum</li> <li><u>DIVISION 102110 – TOILET COMPARTMEN</u></li> <li>Provide blocking as required to prop</li> <li>Partitions to be floor and ceiling anch</li> <li>Partitions must be capable of support</li> <li>Phenolic partitions with color through</li> <li>Provide 12" clear above the finished</li> </ol>
ferrois metals, lumber, composite building materials, and plastic and polymer based pipe       3. Staintest         and tube       DIVISION 072200         a. Contractor is responsible to provide temporary heat to ensure proper installation and application of materials and products.       1. Provide of indicated         DIVISION 012300 - ALTERNATES       3. Provide in consists of all exterior paving work described on Civil drawings. This consists of the removal of existing pavers, adjusted stopes, and reinstallation of pavers. A portion of new, matching, pavers will be required as described in the drawings. The extent of inpermeable surface remains unchanged.       DIVISION 081610         DIVISION 024100 - DEMOLITION       4. See 08711       1. Remove existing exterior trin, doors, and transom as described on architectural demolition drawings. Extent of removal and scope of work to be limited to area described. Future repairs are planned outside of this project for the remaining of the exterior and roof       1. Scope lim         2. Demolition as indicated on the demoliton plans including plumbing fixtures, lighting, trim, piping, and concrete       1. Scope lim         3. Dispose of construction waste legally, separated as required by the local authority       3. Field paint         4. Reinforcing bars to be provided with 1½ minimum coverage. Provide size and spacing as       3. Provide fin         7. Provide fin       6. All hardwas         8. Provide dim chardwings       3. Provide size and spacing as         9. Provide wood       5. All hardwas         9. Division 033000 -	JOINT SEALANTS JOINT SEALANTS rior, silicone joint sealant at all exterior openings. Provide backer rod where rior sanitary sealant between plumbing fixtures and the wall/floor rior paintable Acrylic Latex Sealant at all at all interior trim edges and joints <u>FIBERGLASS DOORS AND FRAMES</u> rglass 6 panel door. Basis-of-design Pella 6 panel Fiberglass Entry door or equal ed. Field paint to match existing trim natch new floor plan for hardware	<ol> <li>Provide 6"x8" ADA compliant restroct</li> <li>Sign to display the gender for the base wheelchair accessible icon.</li> <li>Aluminum lettering against a Black p</li> <li>Basis-of-design: Seton Outdoor Alum</li> <li><u>DIVISION 102110 – TOILET COMPARTMEN</u></li> <li>Provide blocking as required to prop</li> <li>Partitions to be floor and ceiling anch</li> <li>Partitions must be capable of support</li> <li>Phenolic partitions with color through</li> <li>Provide 12" clear above the finished</li> </ol>
and tube       DVISION 072200         2. Temporary Heat       a. Contractor is responsible to provide temporary heat to ensure proper installation and application of materials and products.       1. Provide and indicated.         DIVISION 012300 - ALTERNATES       2. Provide in consists of all exterior paving work described on Civil drawings. This consists of the removal of existing pavers, adjusted siopes, and reinstallation of pavers. A portion of new, matching, pavers will be required as described in the drawings. The extent of impermeable surface remains unchanged.       DIVISION 012300 - ALTERNATES         1. Alternate 1: Alternate 1: described on drawings. The extent of impermeable surface remains unchanged.       DIVISION 024100 - DEMOLITION       1. Provide fit         1. Remove existing exterior tim, doors, and transom as described on architectural demolition drawings. Extent of removal and scope of work to be limited to area described. Future repairs are planned outside of this project for the remaining of the exterior and roof       1. Scope limit         2. Demolition as indicated on the demolition plans including plumbing fixtures, lighting, trim, piping, are out of and concrete       2. Matche axis         3. Dispose of construction waste legally, separated as required by the local authority       3. Field paint         4. Advise architect of any rotized or damaged wood not called to be demolished.       4. Basis-of-C         DIVISION 063000 - CAST IN PLACE CONCRETE       DIVISION 067100         1. Provide bis obe provided with 1 ½" minimum coverage. Provide size and spacing as indicated on drawings.       3. Apply paint </td <td>JOINT SEALANTS rior, silicone joint sealant at all exterior openings. Provide backer rod where for sanitary sealant between plumbing fixtures and the wall/floor for paintable Acrylic Latex Sealant at all at all interior trim edges and joints FIBERGLASS DOORS AND FRAMES rglass 6 panel door. Basis-of-design Pella 6 panel Fiberglass Entry door or equal ed. Field paint to match existing trim natch new floor plan for hardware</td> <td>wheelchair accessible icon. 3. Aluminum lettering against a Black p 4. Basis-of-design: Seton Outdoor Alum <u>DIVISION 102110 – TOILET COMPARTMEN</u> 1. Provide blocking as required to prop 2. Partitions to be floor and ceiling and 3. Partitions must be capable of support 4. Phenolic partitions with color through 5. Provide 12" clear above the finished</td>	JOINT SEALANTS rior, silicone joint sealant at all exterior openings. Provide backer rod where for sanitary sealant between plumbing fixtures and the wall/floor for paintable Acrylic Latex Sealant at all at all interior trim edges and joints FIBERGLASS DOORS AND FRAMES rglass 6 panel door. Basis-of-design Pella 6 panel Fiberglass Entry door or equal ed. Field paint to match existing trim natch new floor plan for hardware	wheelchair accessible icon. 3. Aluminum lettering against a Black p 4. Basis-of-design: Seton Outdoor Alum <u>DIVISION 102110 – TOILET COMPARTMEN</u> 1. Provide blocking as required to prop 2. Partitions to be floor and ceiling and 3. Partitions must be capable of support 4. Phenolic partitions with color through 5. Provide 12" clear above the finished
2. Temporary Heat       DIVISION 072200         a. Contractor is responsible to provide temporary heat to ensure proper installation and application of materials and products.       1. Provide of application of materials and products.         DIVISION 012200 - ALTERNATES       3. Provide In         1. Alternate 1: Alternate 1: Alternate 1: consists of all exterior paving work described on Civil drawings. This consists of the removal of existing pavers, adjusted slopes, and reinstallation of pavers. A portion of new, matching, pavers will be required as described in the drawings. The extent of impermeable surface remains unchanged.       DIVISION 081610         1. Remove existing exterior tim, doors, and transm as described on architectural demolition and incident of the removal of existing exterior tim, doors, and transm as described on architectural demolition       4. See 08711         1. Remove existing exterior tim, doors, and transm as described on architectural demolition       4. See 08711         1. Remove existing exterior tim, doors, and transm as described on architectural demolition       4. See 08711         2. Demolition as indicated on the demolition plans including plumbing fixtures, lighting, tim, piping, and concrete       DIVISION 085113         3. Dispose of construction waste legally, separated as required by the local authority       3. Englobe and the concrete         4. Advise architect of any rotted or damaged wood not called to be demolished.       4. Basis-of-D         DIVISION 081000       61000       - CAST IN PLACE CONCRETE       1. Provide fit         1.	rior, silicone joint sealant at all exterior openings. Provide backer rod where for sanitary sealant between plumbing fixtures and the wall/floor for paintable Acrylic Latex Sealant at all at all interior trim edges and joints <u>FIBERGLASS DOORS AND FRAMES</u> glass 6 panel door. Basis-of-design Pella 6 panel Fiberglass Entry door or equal ed. Field paint to match existing trim natch new floor plan for hardware	<ol> <li>Aluminum lettering against a Black p</li> <li>Basis-of-design: Seton Outdoor Alum</li> <li><u>DIVISION 102110 – TOILET COMPARTMEI</u></li> <li>Provide blocking as required to prop</li> <li>Partitions to be floor and ceiling and</li> <li>Partitions must be capable of support</li> <li>Phenolic partitions with color through</li> <li>Provide 12" clear above the finished</li> </ol>
a.       Contractor is responsible to provide temporary heat to ensure proper installation and application of materials and products.       I. Provide and indicated of materials and products.         DIVISION 012300 - ALTERNATES       3. Provide In consists of all exterior paving work described on Civil drawings. This consists of the removal of existing pavers, adjusted slopes, and reinstallation of pavers. A portion of new, matching, pavers will be required as described in the drawings. The extent of import pavers will be required as described on architectural demolition of new existing exterior tim, doors, and transom as described on architectural demolition drawings. Extent of removal and scope of work to be limited to area described. Future repairs are planned outside of the remaining of the exterior and roof       DIVISION 085413         2.       Demolition as indicated on the demolition plans including plumbing fixtures, lighting, trim, piping, and concrete       1.       Reinforcing bars to be provide with 1%" minimum coverage. Provide size and spacing as included on the drawings.       1.       Provide the sale science of the exterior with the drawing as indicated on the drawings.         1.       Revide a of the exterior tim, doors, and transom as described on architectural demolition drawings. Construction waste legally, separated as required by the local authority       3.       1.       Scope limit         2.       Demolition as indicated on the demolition plans including plumbing fixtures, lighting, trim, piping, and are or of a construction waste legally, separated as required by the local authority       3.       Field paint         3.       Provide as 30.       Provide as 30. <td>rior, silicone joint sealant at all exterior openings. Provide backer rod where for sanitary sealant between plumbing fixtures and the wall/floor for paintable Acrylic Latex Sealant at all at all interior trim edges and joints <u>FIBERGLASS DOORS AND FRAMES</u> glass 6 panel door. Basis-of-design Pella 6 panel Fiberglass Entry door or equal ed. Field paint to match existing trim natch new floor plan for hardware</td> <td><ol> <li>Basis-of-design: Seton Outdoor Alur</li> <li><u>DIVISION 102110 – TOILET COMPARTMEN</u></li> <li>Provide blocking as required to prop</li> <li>Partitions to be floor and ceiling and</li> <li>Partitions must be capable of support</li> <li>Phenolic partitions with color through</li> <li>Provide 12" clear above the finished</li> </ol></td>	rior, silicone joint sealant at all exterior openings. Provide backer rod where for sanitary sealant between plumbing fixtures and the wall/floor for paintable Acrylic Latex Sealant at all at all interior trim edges and joints <u>FIBERGLASS DOORS AND FRAMES</u> glass 6 panel door. Basis-of-design Pella 6 panel Fiberglass Entry door or equal ed. Field paint to match existing trim natch new floor plan for hardware	<ol> <li>Basis-of-design: Seton Outdoor Alur</li> <li><u>DIVISION 102110 – TOILET COMPARTMEN</u></li> <li>Provide blocking as required to prop</li> <li>Partitions to be floor and ceiling and</li> <li>Partitions must be capable of support</li> <li>Phenolic partitions with color through</li> <li>Provide 12" clear above the finished</li> </ol>
application of materials and products.       indicated.         DIVISION 012200 - ALTERNATES       3. Provide In         1. Alternate 1: Alternate 1: consists of all exterior paving work described on Civil drawings. This consists of the removal of existing pavers, adjusted slopes, and reinstallation of pavers. A portion of new, matching, pavers will be required as described in the drawings. The extent of impermeable surface remains unchanged.       DIVISION 081610         2. Vision 022100 - DEMOLITION       3. Handing to the memory and transom as described on architectural demolition drawings. Extent of removal and scope of work to be limited to area described. Future repairs are planned outside of this project for the remaining of the exterior and roof       3. Handing to the scope of work to be limited to area described. Future repairs are out of and concrete       3. Dispose of construction waste legally, separated as required by the local authority       4. Basis-of-D         2. Vision 033000 - CAST IN PLACE CONCRETE       DIVISION 087100       1. Provide fin         1. Provide findicated on the demolisting surfaced as required by the local authority       3. Frieid paint       2. Provide size         3. Protect concrete form hot or cold weather as required       4. Provide findicated on the drawings       3. Provide findicated on the drawings         1. Provide findicated on the drawings       Construction of new interior walls       3. Provide dified findicated on drawings. Construction of new interior walls       4. Provide findicated findicated on drawings. Construction of new interior walls         2. Provide difficult output	rior sanitary sealant between plumbing fixtures and the wall/floor rior paintable Acrylic Latex Sealant at all at all interior trim edges and joints <u>FIBERGLASS DOORS AND FRAMES</u> rglass 6 panel door. Basis-of-design Pella 6 panel Fiberglass Entry door or equal ed. Field paint to match existing trim natch new floor plan for hardware	DIVISION 102110 – TOILET COMPARTMEN1.Provide blocking as required to prop2.Partitions to be floor and ceiling and3.Partitions must be capable of support4.Phenolic partitions with color through5.Provide 12" clear above the finished
Alternate 1: Alternate 1 consists of all exterior paving work described on Civil drawings. This consists of the removal of existing pavers, adjusted slopes, and reinstallation of pavers. A portion of new, matching, pavers will be required as described in the drawings. The extent of impermeable surface remains unchanged.     DIVISION 024100 – DEMOLITION     Remove existing exterior tim, doors, and transom as described on architectural demolition drawings. Extent of removal and scope of work to be limited to area described. Future repairs are planned outside of this project for the remaining of the exterior and roof     DIVISION 024100 – DEMOLITION     Removie existing exterior tim, doors, and transom as described on architectural demolition and including plumbing fixtures. Ighting, trim, piping, and concrete     DIVISION 033000 – CAST IN PLACE CONCRETE     DIVISION 033000 – CAST IN PLACE CONCRETE     DIVISION 030000 – CAST IN PLACE CONCRETE     DIVISION 0601000 – ROUGH CARPENTRY     FSC wood     Provide site as required     the drawings. Construction of new interior walls     Provide site as indicated on the drawings. Construction of new interior walls     Provide wood bicking as required to support finished work     Provide as indicated on the drawings. Construction of new interior walls     Provide difference as indicated on drawings. Construction of new interior walls     Provide wood bicking as indicated on drawings. Construction of new interior walls     Provide difference as indicated on drawings. Construction of new interior walls     Provide difference as indicated on drawings.     Provide wood bicking as indicated on drawings.     Provide wood b	rior paintable Acrylic Latex Sealant at all at all interior trim edges and joints <u>FIBERGLASS DOORS AND FRAMES</u> rglass 6 panel door. Basis-of-design Pella 6 panel Fiberglass Entry door or equal ed. Field paint to match existing trim natch new floor plan for hardware	<ol> <li>Provide blocking as required to prop</li> <li>Partitions to be floor and ceiling ancl</li> <li>Partitions must be capable of support</li> <li>Phenolic partitions with color through</li> <li>Provide 12" clear above the finished</li> </ol>
DIVISION 012300 - ALTERNATES       3. Provide in         1. Atternate 1: Atternate 1: consists of all exterior paving work described on Civil drawings. This consists of the removal of existing pavers, adjusted slopes, and reinstallation of pavers. A portion of new, matching, pavers will be required as described in the drawings. The extent of impermeable surface remains unchanged.       DIVISION 081610         0. VISION 024100 - DEMOLITION       3. Handing to the extend of the provide principal strength streng	rior paintable Acrylic Latex Sealant at all at all interior trim edges and joints <u>FIBERGLASS DOORS AND FRAMES</u> rglass 6 panel door. Basis-of-design Pella 6 panel Fiberglass Entry door or equal ed. Field paint to match existing trim natch new floor plan for hardware	<ol> <li>Provide blocking as required to prop</li> <li>Partitions to be floor and ceiling ancl</li> <li>Partitions must be capable of support</li> <li>Phenolic partitions with color through</li> <li>Provide 12" clear above the finished</li> </ol>
1. Alternate 1: Alternate	FIBERGLASS DOORS AND FRAMES glass 6 panel door. Basis-of-design Pella 6 panel Fiberglass Entry door or equal ed. Field paint to match existing trim natch new floor plan for hardware	<ol> <li>Partitions to be floor and ceiling and</li> <li>Partitions must be capable of support</li> <li>Phenolic partitions with color through</li> <li>Provide 12" clear above the finished</li> </ol>
consists of the removal of existing pavers, adjusted slopes, and reinstallation of pavers. A portion       DIVISION 081610         of new, matching, pavers will be required as described in the drawings. The extent of impermeable surface remains unchanged.       1. Provide fit         DIVISION 024100 - DEMOLITION       3. Handing to the removal of existing pavers, and transom as described on architectural demolition       4. See 08711         1. Remove existing exterior trim, doors, and transom as described on architectural demolition drawings. Extent of semonal and scope of work to be limited to area described. Future repairs are planned outside of this project for the remaining of the exterior and roof       1. Scope limited to area described. Future repairs are planned outside of this project for the remaining of the exterior and roof       1. Scope limited to area described. Future repairs are out of area out of and concrete         2. Demolition as indicated on the demolition plans including plumbing fixtures, lighting, trim, piping, and concrete       2. Match exist         3. Dispose of construction waste legally, separated as required by the local authority       3. Field paint         4. Advise architect of any rotted or damaged wood not called to be demolished.       1. Provide 300 Provide 30	rglass 6 panel door. Basis-of-design Pella 6 panel Fiberglass Entry door or equal ed. Field paint to match existing trim natch new floor plan for hardware	<ol> <li>Partitions must be capable of support</li> <li>Phenolic partitions with color through</li> <li>Provide 12" clear above the finished</li> </ol>
impermeable surface remains unchanged.       2. Provide pr         DIVISION 024100 - DEMOLITION       3. Handing to         1. Remove existing exterior trim, doors, and transom as described on architectural demolition drawings. Extent of removal and scope of work to be limited to area described. Future repairs are planned outside of this project for the remaining of the exterior and roof       DIVISION 085413         2. Demolition as indicated on the demolition plans including plumbing fixtures, lighting, trim, piping, and concrete       1. Scope limited to area described.         3. Dispose of construction waste legally, separated as required by the local authority       3. Field paint         4. Advise architect of any rotted or damaged wood not called to be demolished.       4. Basis-of-D         DIVISION 033000 - CAST IN PLACE CONCRETE       1. Provide fix         1. Provide 3300 pi concrete.       1. Provide fix         2. Provide de mains       3. Frield paint         3. Protect concrete from hot or cold weather as required       4. Provide fix         DIVISION 061000 - ROUGH CARPENTRY       5. All hardwas         1. FSC wood       2. Provide mode work         2. Provide dimensional lumber as indicated on drawings. Construction of new interior walls       1. Provide fix         3. Provide dimensional lumber as indicated on drawings. Construction of new interior walls       1. Provide fix         4. Wood in contact with concrete slab to be pressure treated       3. Apply paint	ed. Field paint to match existing trim natch new floor plan for hardware	<ol> <li>Phenolic partitions with color through</li> <li>Provide 12" clear above the finished</li> </ol>
3. Handing it         DIVISION 024100 - DEMOLITION       3. Kanding it         1. Remove existing exterior tim, doors, and transom as described on architectural demolition       4. See 08710         1. Remove existing exterior tim, doors, and transom as described. Future repairs are       DIVISION 085413         1. planned outside of this project for the remaining of the exterior and roof       1. Scoope limited to area described. Future repairs are         2. Demolition as indicated on the demolition plans including plumbing fixtures, lighting, trim, piping, and concrete       3. Fladding it         3. Dispose of construction waste legally, separated as required by the local authority       4. Basis-of-D         4. Advise architect of any rotted or damaged wood not called to be demolished.       4. Basis-of-D         DIVISION 033000 - CAST IN PLACE CONCRETE       DIVISION 087100         1. Provide 3.       Provide dimensional lumb rot cold weather as required       2. Provide dimensional lumb rot cold weather as required         1. Provide 1000 - ROUGH CARPENTRY       1. Provide pi       3. All hardward         1. Provide dimensional lumber as indicated on drawings. Construction of new interior walls       3. Provide pi         2. Provide dimensional lumber as andicated on drawings. Construction of new interior walls       3. Provide pi         3. Provide dimensional lumber as indicated on drawings.       3. Provide tim wood as indicated on drawings.       3. Aprovide tim         0	natch new floor plan for hardware	
DIVISION 0241100 - DEMOLITION       4. See 08710         1. Remove existing exterior trim, doors, and transom as described on architectural demolition       DIVISION 085413         1. Remove existing exterior trim, doors, and transom as described on architectural demolition       DIVISION 085413         1. Scope limit       1. Scope limit         2. Demolition as indicated on the demolition plans including plumbing fixtures, lighting, trim, piping, and concrete       1. Scope limit         3. Dispose of construction waste legally, separated as required by the local authority       3. Field paint         4. Advise architect of any rotted or damaged wood not called to be demolished.       DIVISION 083000 - CAST IN PLACE CONCRETE         1. Provide 3500 pis concrete.       DIVISION 081000 - ROUGH CARPENTRY         2. Reinforcing bars to be provided with 1 ½" minimum coverage. Provide size and spacing as indicated on the drawings       2. Provide dimensional lumber as indicated on drawings. Construction of new interior walls         3. Provide 500 061000 - ROUGH CARPENTRY       3. Apply pair         1. FSC wood       3. Provide find the concrete slab to be pressure treated         2. Pressure-treated       3. Apply pair         3. Provide tim wood as indicated on drawings.       3. Apply pair         4. Provide tim wood as indicated on drawings.       3. Apply pair         4. Provide tim wood as indicated on drawings.       3. Apply pair         4. Provide tim wood as i	for hardware	6. Basis-of-design: ASI Phenolic Color
1. Remove existing exterior trim, doors, and transom as described on architectural demolition drawings. Extent of removal and scope of work to be limited to area described. Future repairs are planned outside of this project for the remaining of the exterior and roof       DIVISION 085413         2. Demolition as indicated on the demolition plans including plumbing fixtures, lighting, trim, piping, and concrete       2. Match exite         3. Dispose of construction waste legally, separated as required by the local authority       3. Field paini         4. Advise architect of any rotted or damaged wood not called to be demolished.       4. Basis-of-D         DIVISION 033000 - CAST IN PLACE CONCRETE       DIVISION 087100         1. Provide 3500 psi concrete.       2. Provide trim for to provide with 1 ½" minimum coverage. Provide size and spacing as indicated on the drawings.         3. Protect concrete from hot or cold weather as required       4. Provide 36         2. Moto in contact with concrete slab to be prosure treated       3. Provide with 2. Provide with 2. Provide 36         3. Provide dimensional lumber as indicated on drawings. Construction of new interior walls       1. Provide pair         3. Provide dimensional lumber as indicated on drawings.       Construction vertice         3. Provide dimensional lumber as indicated on drawings.       Construction of new interior walls         3. Provide dimensional lumber as indicated on drawings.       Construction of new interior walls         4. Wood in contact with concrete slab to be pressure treated       <		
drawings. Extent of removal and scope of work to be limited to area described. Future repairs are planned outside of this project for the remaining of the exterior and roof       DIVISION 085413         2. Demolition as indicated on the demolition plans including plumbing fixtures, lighting, trim, piping, and concrete       1. Scope limit         3. Dispose of construction waste legally, separated as required by the local authority       4. Advise architect of any rotted or damaged wood not called to be demolished.       2. Match exis         DIVISION 033000 – CAST IN PLACE CONCRETE       DIVISION 087100       1. Provide 3500 psi concrete.       2. Provide 3500 psi concrete.         2. Reinforcing bars to be provided with 1 ½" minimum coverage. Provide size and spacing as indicated on the drawings       3. Provide size and spacing as       3. Provide size and spacing as         3. Protect concrete from hot or cold weather as required       4. Provide size       4. Provide size and spacing as         DIVISION 061000 – ROUGH CARPENTRY       1. FSC wood       4. Provide size         3. Provide vidi dimensional lumber as indicated on drawings. Construction of new interior walls       1. Provide piesus         3. Provide vidi do blocking as required to support finished work       2. Patch all       2. Provide vidi         4. Wood in contact with concrete slab to be pressure treated       3. Apply pair       4. Intervid Wide         1. FSC wood.       0. Provide trim wood as indicated on drawings.       0. FG       0. Provide trim wood as indicat		
planned outside of this project for the remaining of the exterior and roof       1. Scope liminary         2. Demolition as indicated on the demolition plans including plumbing fixtures, lighting, trim, piping, and concrete       2. Match exis         3. Dispose of construction waste legally, separated as required by the local authority       3. Field paint         4. Advise architect of any rotted or damaged wood not called to be demolished.       4. Basis-of-D         DIVISION 033000 - CAST IN PLACE CONCRETE       DIVISION 037000         1. Provide 3500 psi concrete.       2. Provide 3500 psi concrete.         2. Reinforcing pars to be provided with 1 ½" minimum coverage. Provide size and spacing as indicated on the drawings       3. Provide 3. Provide 3. Provide 3. Provide 3. Provide size and spacing as indicated on the drawings.         3. Protect concrete from hot or cold weather as required       4. Provide 3. Provide 3. Provide 3. Provide 4. Provide 5. All hardwas         DIVISION 061000 - ROUGH CARPENTRY       1. FSC wood         1. FSC wood       1. Provide parsumet finished work         2. Provide wood blocking as required to support finished work       2. Patch alle         3. Provide wood blocking as indicated on drawings.       0. Provide 4. Interior Wut         0. FSC wood.       2. Provide 5. All hardwas         1. FSC wood.       2. Patch alle         1. FSC wood.       3. Apply pair		<u>DIVISION 102800 – TOILET ACCESSORIE</u> 1. See schedule for list of accessories
2. Demolition as indicated on the demolition plans including plumbing fixtures, lighting, trim, piping, and concrete       are out of         3. Dispose of construction waste legally, separated as required by the local authority       4. Advise architect of any rotted or damaged wood not called to be demolished.       4. Basis-of-D         DIVISION 033000 - CAST IN PLACE CONCRETE       DIVISION 033000 - CAST IN PLACE CONCRETE       1. Provide 3500 psi concrete.       1. Provide 3500 psi concrete.         2. Reinforcing bars to be provided with 1 ½" minimum coverage. Provide size and spacing as indicated on the drawings       3. Provide size       3. Provide 3. Provide de 3. Apply pair       1. FSC wood       1. Provide DIVISION 061000 - ROUGH CARPENTRY         1. FSC wood       2. Provide de 3. Apply pair       3. Apply pair       3. Provide wood blocking as required to support finished work       2. Patch alle       3. Apply pair         1. FSC wood.       2. Provide trim wood as indicated on drawings.       0. Interior We       0. Interior We       0. Interior We         2. Provide de 3. Apply pair       1. FSC wood.       0. Provide trim wood as indicated on drawings.       0. FG         3. Provide trim wood as indicated on drawings.       0. Provide trim wood as indicated on drawings.       0. FG       0. Provide TCA	d to replacing the two existing transom windows about the doors. All other windows	2. Provide blocking to properly secure
and concrete       2. Match exist         3. Dispose of construction waste legally, separated as required by the local authority       3. Field paint         4. Advise architect of any rotted or damaged wood not called to be demolished.       4. Basis-of-D         DIVISION 033000 - CAST IN PLACE CONCRETE       DIVISION 033000 - CAST IN PLACE CONCRETE         1. Provide 3500 psi concrete.       2. Provide diata spacing as indicated on the drawings         3. Provide add on the drawings       3. Provide add on the drawings         3. Provide of the drawings       3. Provide add on the drawings         3. Provide dimensional lumber as indicated on drawings. Construction of new interior walls       1. Provide diata and the drawings         3. Provide dimensional lumber as indicated on drawings. Construction of new interior walls       1. Provide piece         3. Provide dimensional lumber as indicated on drawings. Construction of new interior walls       1. Provide piece         3. Provide dimensional lumber as indicated on drawings. Construction of new interior walls       1. Provide piece         4. Wood in contract with concrete slab to be pressure treated       3. Apply paint         4. Interior in wood as indicated on drawings.       0         5. Provide tim wood as indicated on drawings.       0         6. Provide tim wood as indicated on drawings.       0         7. Provide tim wood as indicated on drawings.       0         8. P		3. Install in locations shown on the draw
3. Dispose of construction waste legally, separated as required by the local authority       3. Field paint         4. Advise architect of any rotted or damaged wood not called to be demolished.       4. Basis-of-D         DIVISION 033000 - CAST IN PLACE CONCRETE       DIVISION 087100         1. Provide 3500 psi concrete.       1. Provide hi         2. Reinforcing bars to be provided with 1 ½" minimum coverage. Provide size and spacing as indicated on the drawings       2. Provide disease         3. Protect concrete from hot or cold weather as required       4. Provide 300         DIVISION 061000 - ROUGH CARPENTRY       5. All hardware         1. FSC wood       1. Provide disease indicated on drawings. Construction of new interior walls       1. Provide paint         3. Provide dimensional lumber as indicated on drawings. Construction of new interior walls       1. Provide paint       3. All hardware         DIVISION 064010 - EXTERIOR ARCHITECTURAL WOODWORK       0       1. Provide paint       3. Provide disease indicated on drawings.         1. FSC wood       0       1. Frow of       0       1. Interior Wo         0. DIVISION 064010 - EXTERIOR ARCHITECTURAL WOODWORK       0       1       0         1. Provide trim wood as indicated on drawings.       0       0       1         2. Pressure-treated       0       0       0       0       1         3. Provide trim wood as i	ng transom window size and grill pattern. Provide new transoms as fixed	4. Equivalent manufacturers are accep
DIVISION 033000 - CAST IN PLACE CONCRETE       DIVISION 087100         1. Provide 3500 psi concrete.       1. Provide 1         2. Reinforcing bars to be provided with 1 ½" minimum coverage. Provide size and spacing as indicated on the drawings       2. Provide dia 3. Provide size and spacing as indicated on the drawings         3. Protect concrete from hot or cold weather as required       3. Provide 00000         DIVISION 061000 - ROUGH CARPENTRY       5. All hardware         1. FSC wood       2. Provide dimensional lumber as indicated on drawings. Construction of new interior walls       1. Provide p3         2. Provide dimensional lumber as indicated on drawings. Construction of new interior walls       1. Provide p3         3. Provide wood blocking as required to support finished work       2. Patch all e         4. Wood in contact with concrete slab to be pressure treated       3. Apply pain         1. FSC wood.       0 1         2. Pressure-treated       0 1         3. Provide trim wood as indicated on drawings.       0 1         4. Prime all sides of trim prior to installation       5. Exterior W         0 DIVISION 064020 – INTERIOR ARCHITECTURAL WOODWORK       0 1         0 DIVISION 064020 – INTERIOR ARCHITECTURAL WOODWORK       0 1	match existing trim	
1. Provide 3500 psi concrete.       1. Provide hi         2. Reinforcing bars to be provided with 1 ½" minimum coverage. Provide size and spacing as indicated on the drawings.       2. Provide di         3. Protect concrete from hot or cold weather as required       3. Protect concrete from hot or cold weather as required       4. Provide 30         DIVISION 061000 – ROUGH CARPENTRY       5. All hardway       5. All hardway         1. FSC wood       1. Provide particle partinterpartinteret particle particle particle particle par	sign: Pella Impervia Fiberglass window or equal	DIVISION 220000 - PLUMBING
1. Provide 3500 psi concrete.       1. Provide hi         2. Reinforcing bars to be provided with 1 ½" minimum coverage. Provide size and spacing as indicated on the drawings.       2. Provide dia 3. Provide size and spacing as a provide size and provide particula wood provide particulary a		1. Provide new plumbing fixtures as sc
2. Reinforcing bars to be provided with 1 ½" minimum coverage. Provide size and spacing as indicated on the drawings       2. Provide deters as indicated on the drawings         3. Protect concrete from hot or cold weather as required       4. Provide size and spacing as indicated on the drawings         DIVISION 061000 - ROUGH CARPENTRY       5. All hardware         1. FSC wood       5. All hardware         2. Provide dimensional lumber as indicated on drawings. Construction of new interior walls       1. Provide parts         3. Provide wood blocking as required to support finished work       2. Patch all edits         4. Wood in contact with concrete slab to be pressure treated       3. Apply pairs         1. FSC wood.       0. Provide trim wood as indicated on drawings.         2. Pressure-treated       3. Apply pairs         3. Provide trim wood as indicated on drawings.       0. Provide wood blocking as required to support finished work         1. FSC wood.       0. 2 0         2. Pressure-treated       0. Apply pairs         3. Provide trim wood as indicated on drawings.       0. 2 0         3. Provide trim wood as indicated on drawings.       0. 5 Exterior W         4. Prime all sides of trim prior to installation       5. Exterior W         0. IVISION 064020 - INTERIOR ARCHITECTURAL WOODWORK       0. 1 0         0. IVISION 064020 - INTERIOR ARCHITECTURAL WOODWORK       0. 2 0		2. See the existing building drawings, s
indicated on the drawings       3. Provide st         3. Protect concrete from hot or cold weather as required       4. Provide 8"         5. All hardward       5. All hardward         DIVISION 061000 – ROUGH CARPENTRY       1. FSC wood         2. Provide dimensional lumber as indicated on drawings. Construction of new interior walls       1. Provide participation         3. Provide wood blocking as required to support finished work       2. Patch all edited         4. Wood in contact with concrete slab to be pressure treated       3. Apply pair         4. Wood in contact with concrete slab to be pressure treated       3. Apply pair         1. FSC wood.       0 IVISION 064010 – EXTERIOR ARCHITECTURAL WOODWORK         1. FSC wood.       0 For         2. Pressure-treated       0 For         3. Provide trim wood as indicated on drawings.       0 For         3. Provide trim prior to installation       5. Exterior Word         DIVISION 064020 – INTERIOR ARCHITECTURAL WOODWORK       0 1         0 IVISION 064020 – INTERIOR ARCHITECTURAL WOODWORK       0 1	es as recommended by manufacturer dbolt w/ construction cylinder and ADA compliant push-pull hardware.	<ol> <li>Cut the existing slab and install new piping to the vertical chase construct</li> </ol>
3. Protect concrete from hot or cold weather as required       4. Provide 8"         DIVISION 061000 - ROUGH CARPENTRY       5. All hardwa         1. FSC wood       DIVISION 090000         2. Provide dimensional lumber as indicated on drawings. Construction of new interior walls       1. Provide page         3. Provide wood blocking as required to support finished work       2. Patch all ed         4. Wood in contact with concrete slab to be pressure treated       3. Apply pair         1. FSC wood.       0 1         2. Pressure-treated       0 1         3. Provide trim wood as indicated on drawings.       0         4. Prime all sides of trim prior to installation       5. Exterior W         0IVISION 064020 - INTERIOR ARCHITECTURAL WOODWORK       0 1	ace mounted closer on interior side of door.	chase space. Avoid cutting the slabs
DIVISION 061000 - ROUGH CARPENTRY       5. All hardward         1. FSC wood       DIVISION 090000         2. Provide dimensional lumber as indicated on drawings. Construction of new interior walls       1. Provide particular         3. Provide wood blocking as required to support finished work       2. Patch all e         4. Wood in contact with concrete slab to be pressure treated       3. Apply pairing         4. Wood in contact with concrete slab to be pressure treated       3. Apply pairing         1. FSC wood.       0         2. Pressure-treated       0         3. Provide trim wood as indicated on drawings.       0         4. Prime all sides of trim prior to installation       5. Exterior W         0       0         1. Prime all sides of trim prior to installation       5. Exterior W	gh by 2" less than door width kick plate on the push side of the door	sheet 12 and indicated on the floor p
1. FSC wood       DIVISION 090000         2. Provide dimensional lumber as indicated on drawings. Construction of new interior walls       1. Provide pa         3. Provide wood blocking as required to support finished work       2. Patch all e         4. Wood in contact with concrete slab to be pressure treated       3. Apply pain         4. Interior Wood       3. Apply pain         5. Exterior Wood       0         1. FSC wood.       0         2. Pressure-treated       0         3. Provide trim wood as indicated on drawings.       0         4. Prime all sides of trim prior to installation       5. Exterior W         0. DIVISION 064020 – INTERIOR ARCHITECTURAL WOODWORK       0	oil-rubbed bronze finish	existing vent system
<ul> <li>2. Provide dimensional lumber as indicated on drawings. Construction of new interior walls</li> <li>3. Provide wood blocking as required to support finished work</li> <li>4. Wood in contact with concrete slab to be pressure treated</li> <li>3. Apply pain</li> <li>4. Interior Wood</li> <li>1. FSC wood.</li> <li>2. Pressure-treated</li> <li>3. Provide trim wood as indicated on drawings.</li> <li>4. Prime all sides of trim prior to installation</li> <li>5. Exterior Wood</li> <li>1. Provide pressure treated</li> <li>1. Provide pressure treated</li> <li>2. Pressure-treated</li> <li>3. Provide trim wood as indicated on drawings.</li> <li>4. Prime all sides of trim prior to installation</li> <li>2. DIVISION 064020 – INTERIOR ARCHITECTURAL WOODWORK</li> </ul>		4. Provide new code compliant supply
3. Provide wood blocking as required to support finished work       2. Patch all e         4. Wood in contact with concrete slab to be pressure treated       3. Apply pain         4. Unterior Wo       4. Interior Wo         5. Pressure-treated       0. Provide trim wood as indicated on drawings.         4. Prime all sides of trim prior to installation       5. Exterior Wo         0. DIVISION 064020 – INTERIOR ARCHITECTURAL WOODWORK       0. 10	PAINTING AND COATING	can remain. Replace the existing val
4. Wood in contact with concrete slab to be pressure treated       3. Apply pair         4. Unterior Wo       4. Interior Wo         0 IVISION 064010 – EXTERIOR ARCHITECTURAL WOODWORK       0 1         1. FSC wood.       0 2         2. Pressure-treated       0 Fo         3. Provide trim wood as indicated on drawings.       wi         4. Prime all sides of trim prior to installation       5. Exterior W         0       1         0       1         0       1         0       1         0       1         0       1         0       1         0       1         0       2         0       1         0       2         0       1         0       1         0       1         0       1         0       1         0       1         0       1         0       1         0       1         0       1         0       2	t colors as scheduled	5. At demolished toilets terminate and
4. Interior Wo         0       1         1. FSC wood.       0         2. Pressure-treated       0         3. Provide trim wood as indicated on drawings.       0         4. Prime all sides of trim prior to installation       5. Exterior W         0       1         DIVISION 064020 – INTERIOR ARCHITECTURAL WOODWORK       0	sting surfaces to receive paint	raised concrete slab and piping. Cap
DIVISION 064010 – EXTERIOR ARCHITECTURAL WOODWORK       0       1         1. FSC wood.       0       2         2. Pressure-treated       0       For         3. Provide trim wood as indicated on drawings.       with       1         4. Prime all sides of trim prior to installation       5. Exterior W       0         DIVISION 064020 – INTERIOR ARCHITECTURAL WOODWORK       0       1	per manufacturers directions	<ol><li>Provide new covers over the existing</li></ol>
1. FSC wood.       o       2         2. Pressure-treated       o       Fo         3. Provide trim wood as indicated on drawings.       with       trime all sides of trim prior to installation         4. Prime all sides of trim prior to installation       5. Exterior W       o       1         DIVISION 064020 – INTERIOR ARCHITECTURAL WOODWORK       o       1       0       2	at primer. At wood base prime all sides	DIVISION 260000 - ELECTRICAL
2. Pressure-treated       o       Fo         3. Provide trim wood as indicated on drawings.       with         4. Prime all sides of trim prior to installation       5. Exterior W         OIVISION 064020 – INTERIOR ARCHITECTURAL WOODWORK       o       1	ats finish paint. Finish luster per schedule	1. Demolish existing lighting fixtures as
3. Provide trim wood as indicated on drawings.       wi         4. Prime all sides of trim prior to installation       5. Exterior W         0       1         DIVISION 064020 – INTERIOR ARCHITECTURAL WOODWORK       0	the interior of Fiberglass doors and windows provide 2 coats of finish per the above	2. Connect new lighting to the existing
DIVISION 064020 – INTERIOR ARCHITECTURAL WOODWORK       0       1         0       2	put 1 coat of primer	3. Provide new code compliant wiring b
DIVISION 064020 – INTERIOR ARCHITECTURAL WOODWORK	od Paint Schedule	room.
	at primer all sides of trim	
6 Exterior El		
	ats exterior latex paint	
	rglass Paint Schedule	
<ol> <li>Provide trim wood as indicated on drawings.</li> <li>Treat all knotholes with two coats of Shellac Based primer, prior to painting. Use Zinsser BIN</li> <li>Concrete I</li> </ol>	erglass Paint Schedule rs and windows come pre-primed	
Ultimate Stain Blocker or equal	erglass Paint Schedule rs and windows come pre-primed	
E. Debra all sides of based solution orients installation.	erglass Paint Schedule rs and windows come pre-primed ats exterior latex paint to match exterior trim for Paint Schedule	
	erglass Paint Schedule rs and windows come pre-primed ats exterior latex paint to match exterior trim fic concrete paint: Basis-of-Design Conflex Ultracrete or Loxon Water Blocking	
	erglass Paint Schedule rs and windows come pre-primed ats exterior latex paint to match exterior trim for Paint Schedule lic concrete paint: Basis-of-Design Conflex Ultracrete or Loxon Water Blocking	

MARK	DESCRIPTION	MANUFACTURER	SIZE (W X H X D) - IF APPLICABLE	TOILET ACCESSORIES, FIXTURES, AND MODEL #	IFURNISHING	BUILD AMERICA BUY	COM
IARK	DESCRIPTION	MANUFACIURER	SIZE (W X H X D) - IF APPLICABLE	MODEL #	OF= Owner Furnished CF= Contractor Furnished OI= Owner Installed CI= Contractor Installed	AMERICA COMPLIANT	COM
	120			TOILET ACCE	SSORIES		
TA1	SOAP DISPENSER	TBD	TBD	TBD	OFOI		
TA2	PAPER TOWEL DISPENSER	TBD	TBD	TBD	OFOI		
TA3	TRASH CAN	TBD	TBD	TBD	OFOI		
TA4	MIRROR	AMERICAN SPECIALTIES	24"W x 36"H	0600-B2436	CFCI		STAIN
TA5	MIRROR - FULL HEIGHT	AMERICAN SPECIALTIES	24"W x 72" H	0600-B2472	CFCI		STAIN
TA6	TOILET PARTITIONS	AMERICAN SPECIALTIES		COLOR-THRU PHENOLIC PARTITIONS FLOOR TO CEILING ANCHORED	CFCI		COLO
TA7	GRAB BARS	AMERICAN SPECIALTIES	18", 36", AND 42"	3800-P SERIES	CFCI		1 1/2
TA8	TOILET PAPER DISPENSER	TBD	TBD	TBD	OFOI		Reuse
TA9	SANITARY NAPKIN HOLDER	AMERICAN SPECIALTIES		20852	CFCI		ROVA
TA10	BABY CHANGING STATION	AMERICAN SPECIALTIES	35 5/32" x 24 1/4" x 3 7/8"	9014	CFCI		BABY
TA11	ELECTRIC HAND DRYER	ULINE	12x13x7	XLERATOR H-3887	CFCI		PROV
TA12	WALL GUARD	ULINE	32x16x1/16	H-7856	2		
					2		
	LIGHTING SCHEDULE						
A1	4" SURFACE MOUNT DOWNLIGHT	DMF LIGHTING	4" ROUND	DRD5S-4-R-10-9-35-T	CFCI		SURF
	the second se			PLUMBING F		0/	
-	T			LOWBING	INTORES	Ť	- T
F1	TOILET LEFT TRIP LEVER	AMERICAN STANDARD	30 1/4" DEEP x 20 1/2" WIDE	3483.100 + 4142.601	CFCI		CADE
F2	TOILET LEFT RIGHT LEVER	AMERICAN STANDARD	30 1/4" DEEP x 20 1/2" WIDE	3483.100 + 4142.901	CFCI		CADE
F3	URINAL	AMERICAN STANDARD	14 1/8" x 18 7/8" x 26 1/8"	6590.001 + 6063.051.002	CFCI		WASH
F4	SINK	AMERICAN STANDARD	20 7/8" DEEP X 22 1/16" WIDE	0955901EC (SINK) + 0059020EC (SHROUD)	CFCI		MURI
F5	FAUCET	AMERICAN STANDARD		775.203 + (1) 605XRCT	CFCI		NEXT

# TOILET ACCESSORIES, FIXTURES, AND LIGHTING SCHEDULE

	PAINT LEGEND			
FINISH CODE	MANUFACTURER	DESCRIPTION	SERIES/COLOR	
PTE-1	SHERWIN WILLIAMS	EXTERIOR TRIM PAINT	MATCH EXISTING EXTERIOR TRIM, SEMI-GLOSS	HEATHER BOL
PT-1	SHERWIN WILLIAMS	INTERIOR WALL PAINT	WHITE, SEMI-GLOSS	HEATHER BOU
PT-2	SHERWIN WILLIAMS	INTERIOR CEILING PAINT	WHITE, FLAT	HEATHER BOU
PT-3	SHERWIN WILLIAMS	INTERIOR TRIM PAINT 1	MATCH EXISTING IN MENS RESTROOM, SEMI-GLOSS	HEATHER BOL
PT-4		NOT USED		
PTF-1	SHERWIN WILLIAMS	CONCRETE FLOOR PAINT	MATCH EXISTING COLOR	HEATHER BOU

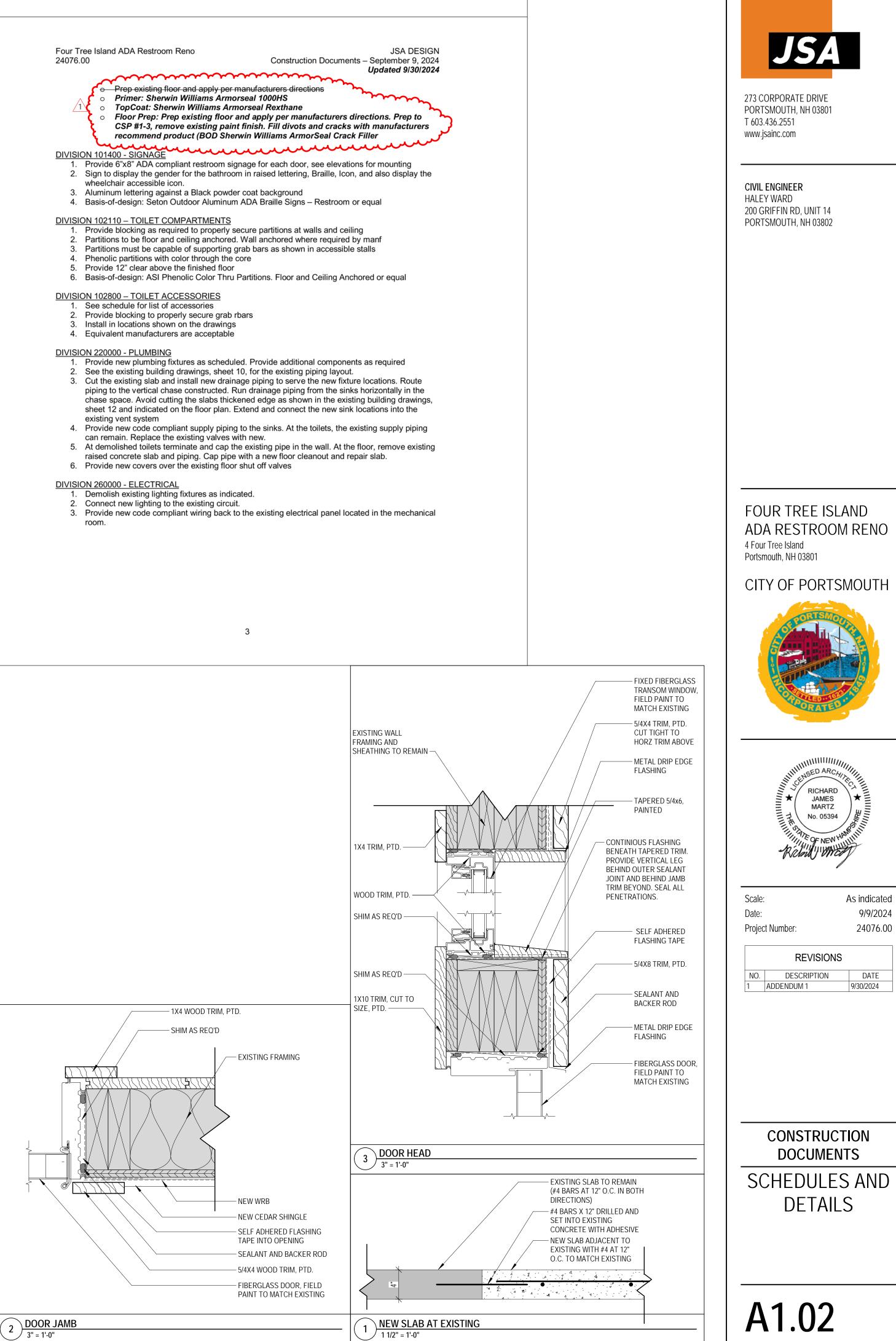
### PAINT LEGEND

COMMENTS	REVISIONS	5	
		-	
STAINLESS STEEL FRAME MIRROR W/ TEMPERED GLASS. STAINLESS STEEL FRAME MIRROR W/ TEMPERED GLASS.			
COLOR-THRU PHENOLIC PARTITIONS FLOOR TO CEILING ANCHORED. PROVIDE DIMENSIONS AND LAYOUT AS SHOWN ON DRAWINGS. URINAL SCREENS 48" HIGH. COLOR PASTEL GREY 3074 11/2" DIA SNAP FLANGE GRAB BARS W/ 304 STAINLESS PEENED FINISH			
Reuse Existing ROVAL SURFACE MOUNTED SANITARY WASTE RECEPTACLE BABY CHANGING STATION, HORIZONTAL - PLASTIC, SURFACE MOUNTED PROVIDE NEW DEDICATED ELECTRICAL CIRCUIT FOR EACH LOCATION			
SURFACE MOUNT DOWNLIGHT. MOUNTS IN 40 OCTAGONAL JUNCTION BOX			1X4 WOOD TRIM, PTI
CADET FLOWISE CHAIR HEIGHT ELONGATED PRESSUE-ASSISTED TOILET 1.1 GPF. TANK WITH COVER LOCKING DEVICE. LEFT-HAND TRIP LEVER		_	SHIM AS REQ'D
CADET FLOWISE CHAIR HEIGHT ELONGATED PRESSUE-ASSISTED TOILET 1.1 GPF. TANK WITH COVER LOCKING DEVICE. RIGHT-HAND TRIP LEVER WASHBROOK FLOWISE UNIVERSAL URINAL, TOP SPUD. 0.5 GPF SENSOR-OPERATED FLUSH VALVE. BATTERY POWERED MURRO UNIVERSAL DESIGN WALL-HUNG LAVATORY WITH EVERCLEAN. CENTER HOLD ONLY LESS OVERFLOW. CHINA SHROUD/KNEE GUARD. WHITE. PROVIDE TAILPIECE, DRAIN, AND ANY OTHER COMPONENTS REQUIRED NEXTGEN SELECTRONIC INTEGRATED TOUCHLESS FAUCET WITH ABOVE-DECK MIXING, BATTERY POWERED. 0.35 GPM. PROVIDE 1 REMOTE	-		
CONTROL FOR BUILDING			

REVISION

 $\sim$ 

MANUFACTURER'S REP		REMARKS
URGEOIS	Heather.R.Bourgeois@sherwin.com	ALL EXTERIOR WOOD TRIM, DOOR, AND WINDOW
URGEOIS	Heather.R.Bourgeois@sherwin.com	ALL INTERIOR WALLS
URGEOIS	Heather.R.Bourgeois@sherwin.com	ALL INTERIOR CEILINGS
URGEOIS	Heather.R.Bourgeois@sherwin.com	INTERIOR TRIM IN BOTHS RESTROOMS
URGEOIS	Heather.R.Bourgeois@sherwin.com	ALL CONCRETE FLOORS



COPYRIGHT © 2024