


LOCATION MAP

PLANS FOR THE CONSTRUCTION

FOR

PORTSMOUTH HIGH SCHOOL TENNIS COURTS



VICINITY MAP

CITY OF Portsmouth, NH

PREPARED FOR:

CITY OF PORTSMOUTH SCHOOL DEPARTMENT 50 Andrew Jarvis Drive Portsmouth, New Hampshire 03801

PREPARED BY:



ARCHITECTURE ENGINEERING ENVIRONMENTAL LAND SURVEYNG

2346 POST ROAD, SUITE 100 WARWICK, RI 02886 (401) 400-4492

DOMINICK CELTRUDA, R.L.A. NH LICENSED LANDSCAPE ARCHITECT NO 00190

LICENSED LANDSCAPE ARCHITECT

DATES

ISSUE DATE: 01/03/2023 **REVISION:** TBD

CONTENTS

TITLE SHEET

GN-01 GENERAL NOTES

EX-01 EXISTING CONDITIONS PLAN

BP-01 BORING AND PAVEMENT CORE PLAN

EC-01 EROSION CONTROL PLAN EC-02 EROSION CONTROL NOTES

DM-01 SITE PREPARATION PLAN

EL-01 SITE LIGHTING PLAN

EL-02 SITE LIGHTING SPECS EL-03 MUSCO LIGHTING LAYOUT 1

EL-04 MUSCO LIGHTING LAYOUT 2

EL-05 MUSCO LIGHTING LAYOUT 3 SM-01 SITE MATERIALS PLAN

SL-01 SITE LAYOUT PLAN GD-01 GRADING/DRAINAGE PLAN

THESE DRAWINGS SHALL NOT BE UTILIZED BY ANY PERSON, FIRM OR CORPORATION WITHOUT THE SPECIFIC WRITTEN PERMISSION OF BL COMPANIES

DN-01 SITE DETAILS 1

DN-02 SITE DETAILS 2 DN-03 SITE DETAILS 3

CAD FILE: CV210192001

PERSONNEL OR BY THE ENGINEER.

WORK CONFLICTS WITH OTHER SITE FEATURES.

- 2. CONTRACTOR SHALL BE SOLEY RESPONSIBLE FOR JOB SITE SAFETY ALL CONSTRUCTION MEANS AND METHODS.
- 3. LIMIT OF WORK SHALL BE EROSION CONTROL BARRIERS, LIMIT OF GRADING AND/OR AS INDICATED ON THE PLANS.
- . PORTIONS OF THE PARK, WALK AND ADJACENT PROJECT AREA DISTURBED BY THE CONTRACTORS OPERATIONS SHALL BE RESTORED TO THEIR CONDITIONS PRIOR TO DISTURBANCE.
- 5. CONTRACTOR TO VERIFY UTILITY CONNECTION LOCATIONS AND ELEVATIONS IN THE FIELD PRIOR TO COMMENCING WORK.
- . ANY ALTERATIONS TO THE PLAN SET MADE IN THE FIELD DURING CONSTRUCTION SHALL BE RECORDED BY THE CONTRACTOR ON RECORD DOCUMENTS.
- ANY AREA OUTSIDE THE LIMIT OF WORK THAT IS DISTURBED SHALL BE RESTORED TO ITS ORIGINAL CONDITION AT NO COST TO THE
- B. EXISTING TREES AND SHRUBS OUTSIDE THE LIMITS OF GRADING SHALL BE REMOVED ONLY UPON PRIOR APPROVAL OF THE OWNER.
- 9. FOR DRAWING LEGIBILITY, ALL TOPOGRAPHIC FEATURES, EXISTING UTILITIES, PROPERTY BOUNDARIES, EASEMENTS, ETC. MAY NOT BE SHOWN ON ALL DRAWINGS. REFER TO ALL REFERENCED DRAWINGS AND OTHER DRAWINGS IN THIS SET FOR ADDITIONAL INFORMATION.
- 10. THE CONTRACTOR SHALL IDENTIFY, LOCATE, AND PROTECT ALL EXISTING BOUNDS, MONUMENTS, AND BENCHMARKS. THE CONTRACTOR SHALL OBTAIN APPROVAL FROM THE ENGINEER BEFORE ANY DISTURBANCE OR RELOCATION.
- 11. THE CONTRACTOR SHALL PROVIDE AND MAINTAIN ACCESS TO ALL PROPERTIES AT ALL TIMES DURING CONSTRUCTION.
- 12. THE CONTRACTOR SHALL PROVIDE AND MAINTAIN CLEAR ACCESSIBLE PATHS NO LESS THAN 4' WIDE FOR ALL PEDESTRIANS.
- 13. THE CONTRACTOR SHALL NOT BE ALLOWED TO STORE ANY EXCESS MATERIAL WITHIN THE PROJECT LIMITS.
- 14. AT NO TIME SHALL THE CONTRACTOR BE ALLOWED TO STORE ANY EQUIPMENT, TOOLS, OR MATERIALS OUTSIDE OF THE EXISTING PROJECT AREA OR DESIGNATED AREAS. THE CONTRACTOR SHALL ENSURE PROPER SIGHT DISTANCE IS MAINTAINED AT ALL INTERSECTIONS AND
- 15. AT THE END OF EACH WORK DAY, ANY EQUIPMENT, TOOLS, AND MATERIALS, INCLUDING SURPLUS FROM EXCAVATIONS, THAT ARE NOT TO BE RE-USED WITHIN 24 HOURS SHALL BE REMOVED FROM THE SITE UNLESS PREVIOUSLY APPROVED BY THE ENGINEER.
- 16. CONTRACTOR SHALL TAKE AND VERIFY ALL DIMENSIONS AND CONDITIONS OF THE WORK AND BE RESPONSIBLE FOR COORDINATION OF SAME. FIELD VERIFY ALL EXISTING CONDITIONS PRIOR TO START OF WORK.
- 17. EXISTING SIGNS IMPACTED BY THE PROJECT SHALL BE REMOVED BY THE CONTRACTOR AND RELOCATED AS DIRECTED BY INSPECTION
- 18. FINAL GRADE FOR WALKWAYS TO MATCH EXISTING WHERE POSSIBLE AND AT ALL EXISTING MANHOLE RIMS AND/OR CATCH BASIN FRAMES,
- WHEN RESET NOT SPECIFIED, UNLESS OTHERWISE DIRECTED BY THE ENGINEER.
- 19. ALL ACCESSIBLE PARKING SPACES AND WALKWAYS MUST BE CONSTRUCTED TO COMPLY WITH THE AMERICANS WITH DISABILITIES ACT. 20. ALL WORK MUST BE PERFORMED IN ACCORDANCE WITH THESE PLANS, SPECIFICATIONS AND CONDITIONS OF APPROVAL AND ALL
- APPLICABLE REQUIREMENTS, RULES, REGULATIONS, STATUTORY REQUIREMENTS, CODES, LAWS AND STANDARDS OF ALL GOVERNMENTAL ENTITIES WITH JURISDICTION OVER THIS PROJECT. 21. THE GEOTECHNICAL REPORT AND RECOMMENDATIONS SET FORTH HEREIN ARE A PART OF THE CONSTRUCTION DOCUMENTS AND IN CASE OF CONFLICT, DISCREPANCY OR AMBIGUITY, THE MORE STRINGENT REQUIREMENTS AND/OR RECOMMENDATIONS CONTAINED IN THE PLANS

AND THE GEOTECHNICAL REPORT AND RECOMMENDATIONS SHALL TAKE PRECEDENCE UNLESS SPECIFICALLY NOTED OTHERWISE ON THE

- PLANS. THE CONTRACTOR MUST NOTIFY THE ENGINEER OF ANY SUCH CONFLICT BETWEEN THE GEOTECHNICAL REPORT AND THE PLANS PRIOR TO PROCEEDING WITH ANY FURTHER WORK. 22. THESE PLANS ARE BASED ON INFORMATION AVAILABLE AT THE TIME OF PREPARATION. CONTRACTOR MUST FIELD VERIFY EXISTING CONDITIONS AND NOTIFY THE ENGINEER IF ACTUAL SITE CONDITIONS DIFFER FROM THOSE SHOWN ON THE PLANS, OR IF THE PROPOSED
- 23. ALL DIMENSIONS SHOWN ON THE PLANS MUST BE FIELD VERIFIED BY THE CONTRACTOR PRIOR TO THE START OF CONSTRUCTION. THE CONTRACTOR MUST NOTIFY THE ENGINEER IF ANY CONFLICTS, DISCREPANCIES OR AMBIGUITIES EXISTING PRIOR TO PROCEEDING WITH THE WORK. NO EXTRA COMPENSATION WILL BE PAID TO THE CONTRACTOR FOR WORK WHICH HAS TO BE REDONE/REPAIRED DUE TO DIMENSIONS OR GRADES SHOWN INCORRECTLY ON THE PLAN SET PRIOR TO CONTRACTOR GIVING ENGINEER NOTICE.
- 24. DEBRIS MUST NOT BE BURIED ON THE SITE AND ALL UNSUITABLE EXCAVATED MATERIAL AND DEBRIS MUST BE DISPOSED OF IN ACCORDANCE WITH THE REQUIREMENTS OF ANY AND ALL GOVERNMENTAL AUTHORITIES WHICH HAVE JURISDICTION OVER THIS PROJECT.
- 25. THE CONTRACTOR SHALL EXERCISE EXTREME CARE WHEN PERFORMING ANY WORK ACTIVITIES ADJACENT TO PAVEMENT, STRUCTURES, ETC. WHICH ARE TO REMAIN. THE CONTRACTOR IS RESPONSIBLE FOR TAKING ALL APPROPRIATE MEASURES REQUIRED TO ENSURE THE STRUCTURAL STABILITY OF SIDEWALKS AND PAVEMENT. UTILITIES, BUILDINGS AND INFRASTRUCTURE WHICH ARE TO REMAIN AND TO PROVIDE A SAFE WORK AREA FOR THIRD PARTIES, PEDESTRIANS AND ANYONE INVOLVED IN THE PROJECT.
- 26. THE CONTRACTOR IS RESPONSIBLE FOR REPAIRING ANY DAMAGE DONE TO ANY NEW OR EXISTING CONSTRUCTION OR PROPERTY DURING THE COURSE OF CONSTRUCTION, INCLUDING BUT NOT LIMITED TO DRAINAGE, UTILITIES, PAVEMENT, STRIPING, CURB, ETC. AND SHALL BEAR ALL COSTS ASSOCIATED WITH SAME TO INCLUDE, BUT NOT BE LIMITED TO, REDESIGN, RE-SURVEY, RE-PERMITTING AND CONSTRUCTION. THE CONTRACTOR IS RESPONSIBLE FOR AND MUST REPLACE ALL SIGNAL INTERCONNECTION CABLE. WRING CONDUITS. AND ANY UNDERGROUND ACCESSORY EQUIPMENT DAMAGED DURING CONSTRUCTION AND MUST BEAR ALL COSTS ASSOCIATED WITH SAME. THE REPAIR OF ANY SUCH NEW OR EXISTING CONSTRUCTION OR PROPERTY MUST RESTORE SUCH CONSTRUCTION OR PROPERTY TO A N EQUIVALENT TO OR BETTER THAN THE CONDITIONS PRIOR TO COMMENCEMENT OF THE CONSTRUCTION, AND WITH APPLICABLE CODES, LAWS RULES, REGULATIONS, STATUTORY REQUIREMENTS AND STATUTES. CONTRACTOR MUST BEAR ALL COSTS ASSOCIATED WITH SAME. CONTRACTOR IS RESPONSIBLE TO DOCUMENT ALL EXISTING DAMAGE AND TO NOTIFY THE OWNER AND THE CONSTRUCTION MANAGER PRIOR TO THE START OF CONSTRUCTION.
- 27. THE ENGINEER IS NOT RESPONSIBLE FOR CONSTRUCTION METHODS, MEANS, TECHNIQUES OR PROCEDURES, GENERALLY OR FOR THE CONSTRUCTION MEANS, METHODS, TECHNIQUES OR PROCEDURES FOR COMPLETION OF THE WORK DEPICTED BOTH ON THESE PLANS, AND FOR ANY CONFLICTS/SCOPE REVISIONS WHICH RESULT FROM SAME. CONTRACTOR IS RESPONSIBLE FOR DETERMINING THE METHODS/MEANS FOR COMPLETION OF THE WORK PRIOR TO THE COMMENCEMENT OF CONSTRUCTION.
- 28. THE ENGINEER OF RECORD IS NOT RESPONSIBLE FOR JOB SITE SAFETY. THE ENGINEER OF RECORD HAS NOT BEEN RETAINED TO PERFORM OR BE RESPONSIBLE FOR JOB SITE SAFETY. SAME BEING WHOLLY OUTSIDE OF ENGINEER'S SERVICES AS RELATED TO THE PROJECT. THE ENGINEER OF RECORD IS NOT RESPONSIBLE TO IDENTIFY OR REPORT ANY JOB SITE SAFETY ISSUES, AT ANY TIME.
- 29. ALL CONTRACTORS MUST CARRY THE SPECIFIED STATUTORY WORKER'S COMPENSATION INSURANCE, EMPLOYER'S LIABILITY INSURANCE AND LIMITS OF COMMERCIAL GENERAL LIABILITY INSURANCE (CGL). ALL CONTRACTORS MUST HAVE THEIR CGL POLICIES ENDORSED TO NAME THE ENGINEER AND ITS SUBCONTRACTORS AS ADDITIONAL NAMED INSURED AND TO PROVIDE CONTRACTUAL LIABILITY COVERAGE SUFFICIENT TO INSURE THIS HOLD HARMLESS AND INDEMNITY OBLIGATIONS ASSUMED BY THE CONTRACTORS. ALL CONTRACTORS MUST FURNISH THE ENGINEER WITH CERTIFICATIONS OF INSURANCE AS EVIDENCE OF THE REQUIRED INSURANCE PRIOR TO COMMENCING WORK AND UPON RENEWAL OF EACH POLICY DURING THE ENTIRE PERIOD OF CONSTRUCTION AND FOR ONE YEAR AFTER THE COMPLETION OF CONSTRUCTION. IN ADDITION, ALL CONTRACTORS WILL, TO THE FULLEST EXTENT PERMITTED UNDER THE LAW, INDEMNIFY, DEFEND AND HOLD HARMLESS THE ENGINEER, OWNER AND SUBCONSULTANTS FROM AND AGAINST ANY DAMAGES, INJURIES, CLAIMS, ACTIONS, PENALTIES, EXPENSES, PUNITIVE DAMAGES, TORT DAMAGES, STATUTORY CLAIMS, STATUTORY CAUSES OF ACTION, LOSSES, CAUSES OF ACTION, LIABILITIES OR COSTS, INCLUDING, BUT NOT LIMITED TO, REASONABLE ATTORNEYS' FEES AND DEFENSE COSTS, ARISING OUT OF OR IN ANY WAY CONNECTED WITH OR TO THE PROJECT, INCLUDING ALL CLAIMS BY EMPLOYEES OF THE CONTRACTORS, ALL CLAIMS BY THIRD PARTIES AND ALL CLAIMS RELATED TO THE PROJECT. CONTRACTOR MUST NOTIFY ENGINEER AT LEAST THIRTY (30) DAYS PRIOR TO ANY TERMINATION, SUSPENSION OR CHANGE OF ITS INSURANCE HEREUNDER.
- 30. NEITHER THE PROFESSION ACTIVITIES OF THE ENGINEER, NOR THE PRESENCE OF THE ENGINEER AND/OR SUBCONSULTANTS AT A PROJECT SITE, SHALL RELIEVE THE GENERAL CONTRACTOR OF ITS OBLIGATIONS, DUTIES AND RESPONSIBILITIES INCLUDING, BUT NOT LIMITED TO, CONSTRUCTION MEANS, METHODS, SEQUENCE, TECHNIQUES OR PROCEDURES NECESSARY FOR PERFORMING, OVERSEEING, SUPERINTENDING AND COORDINATING THE WORK IN ACCORDANCE WITH THE CONSTRUCTION DOCUMENTS AND COMPLIANCE WITH ANY HEALTH OR SAFETY PRECAUTIONS REQUIRED BY ANY REGULATORY AGENCIES WITH JURISDICTION OVER THE PROJECT AND/OR PROPERTY.
- 31. IF THE CONTRACTOR DEVIATES FROM THE CONTRACT DOCUMENTS, INCLUDING THE NOTES CONTAINED HEREIN, WITHOUT FIRST OBTAINING PRIOR WRITTEN AUTHORIZATION OF THE ENGINEER, THE CONTRACTOR IS SOLELY RESPONSIBLE FOR THE PAYMENT OF ALL COSTS INCURRED IN CORRECTING ANY WORK DONE WHICH DEVIATES FROM THE PLANS, ALL FINES AND/OR PENALTIES ASSESSED WITH RESPECT THERETO AND ALL COMPENSATORY OR PUNITIVE DAMAGES RESULTING FROM THE DEVIATIONS.
- 32. CONTRACTOR IS RESPONSIBLE FOR MAINTENANCE AND PROTECTION OF TRAFFIC PLAN FOR ALL WORK THAT AFFECTS PUBLIC TRAVEL EITHER IN THE R.O.W. OR ON SITE. THE COST FOR THIS ITEM MUST BE INCLUDED IN THE CONTRACTOR'S PRICE.
- 33. ALL SIGNING AND PAVEMENT STRIPING MUST CONFORM TO MANUAL ON UNIFORM TRAFFIC CONTROL DEVICES OR LOCALLY APPROVED
- 34. ENGINEER IS NOT RESPONSIBLE FOR ANY INJURY OR DAMAGES RESULTING FROM CONTRACTOR'S FAILURE TO BUILD OR CONSTRUCT IN STRICT ACCORDANCE WITH THE APPROVED PLANS.
- 35. OWNER MUST MAINTAIN AND PRESERVE ALL PHYSICAL SITE FEATURES AND DESIGN FEATURES DEPICTED ON THE PLANS AND RELATED DOCUMENTS, IN STRICT ACCORDANCE WITH THE APPROVED PLAN(S) AND DESIGN AND, FURTHER ENGINEER IS NOT RESPONSIBLE FOR ANY FAILURE TO SO MAINTAIN OR PRESERVE SITE AND/OR DESIGN FEATURES.
- 36. ALL DIMENSIONS MUST BE TO FACE OF CURB, EDGE OF PAVEMENT, OR EDGE OF BUILDING, UNLESS NOTED OTHERWISE.
- 37. ALL CONSTRUCTION AND MATERIALS MUST COMPLY WITH AND CONFORM TO APPLICABLE FEDERAL, STATE AND LOCAL REGULATIONS, LAWS, ORDINANCES, RULES AND CODES, AND ALL APPLICABLE OSHA REQUIREMENTS.
- 38. CONTRACTOR MUST INSTALL ALL ELEMENTS AND COMPONENTS IN STRICT COMPLIANCE WITH AND ACCORDANCE WITH MANUFACTURER'S STANDARDS AND RECOMMENDED INSTALLATION CRITERIA AND SPECIFICATIONS.
- 39. CONTRACTOR IS RESPONSIBLE TO MAINTAIN ON-SITE STORMWATER POLLUTION PREVENTION PLAN (SWPPP) IN COMPLIANCE WITH EPA REQUIREMENTS FOR SITES WHERE ONE (1) ACRE OR MORE (UNLESS THE LOCAL JURISDICTION REQUIRES FEWER) IS DISTURBED BY CONSTRUCTION ACTIVITIES. CONTRACTOR IS RESPONSIBLE TO ENSURE THAT ALL ACTIVITIES, INCLUDING THOSE OF SUBCONTRACTORS, ARE IN COMPLIANCE WITH THE SWPPP, INCLUDING BUT NOT LIMITED TO LOGGING ACTIVITIES (MINIMUM ONCE PER WEEK AND AFTER RAINFALL EVENTS) AND CORRECTIVE MEASURES, AS APPROPRIATE.

DEMOLITION & SITE PREPARATION NOTES:

- 1. THE CONTRACTOR SHALL INCLUDE THE BID COST OF REMOVING ANY EXISTING SITE FEATURES AND APPURTENANCES NECESSARY TO ACCOMPLISH THE CONSTRUCTION OF THE PROPOSED SITE IMPROVEMENTS. THE CONTRACTOR SHALL ALSO INCLUDE IN THE BID THE COST NECESSARY TO RESTORE SUCH ITEMS IF THEY ARE SCHEDULED TO REMAIN AS PART OF THE FINAL SITE IMPROVEMENTS. REFER TO PLANS TO DETERMINE EXCAVATION AND DEMOLITION REQUIREMENTS AND TO DETERMINE EXCAVATION AND DEMOLITION REQUIREMENTS AND TO DETERMINE THE LOCATION OF THE PROPOSED SITE IMPROVEMENTS.
- 2. THE OWNER RESERVES THE RIGHT TO REVIEW ALL MATERIALS DESIGNATED FOR REMOVAL AND TO RETAIN OWNERSHIP OF SUCH MATERIALS. IF THE OWNER RETAINS ANY MATERIAL, THE CONTRACTOR SHALL MAKE ARRANGEMENTS WITH THE OWNER TO HAVE THOSE MATERIALS REMOVED OFF SITE TO A DESIGNATED MUNICIPAL PROPERTY AT NO ADDITIONAL COST. ALL GEOTECHNICALLY OR UNSUITABLE EXCESS SOIL FROM CONSTRUCTION ACTIVITIES SHALL BE DISPOSED OF BY THE CONTRACTOR AT NO ADDITIONAL COST TO THE TOWN. REMOVAL ACTIVITIES SHALL BE IN ACCORDANCE WITH THE STATE AND LOCAL REGULATIONS AT NO ADDITIONAL COST TO THE TOWN.
- 3. UNLESS SPECIFICALLY NOTED TO BE REMOVED AND STOCKPILED (R&S) OR REUSED AND RELOCATED (R&R), ALL SITE FEATURES CALLED TO BE REMOVED AND DEMOLISHED (R&D) SHALL BE REMOVED WITH THEIR FOOTINGS, ATTACHMENTS, BASE MATERIAL, ETC. TRANSPORTED FROM THE SITE AND DISPOSED OF IN A LAWFUL MANNER AT AN ACCEPTABLE DISPOSAL SITE AND AT NO ADDITIONAL COST TO THE OWNER.
- 4. ALL EXISTING SITE FEATURES TO REMAIN SHALL BE PROTECTED THROUGHOUT THE CONSTRUCTION PERIOD. ANY FEATURES DAMAGED DURING CONSTRUCTION OPERATIONS SHALL BE REPAIRED OR REPLACED TO THE SATISFACTION OF THE OWNER AND/OR OWNER'S REPRESENTATIVE AT NO ADDITIONAL COST.
- 5. DURING EARTHWORK OPERATIONS, CONTRACTOR SHALL TAKE CARE TO NOT DISTURB EXISTING MATERIALS TO REMAIN, OUTSIDE THE LIMITS OF EXCAVATION AND BACKFILL AND SHALL TAKE WHATEVER MEASURES NECESSARY, AT THE CONTRACTOR'S EXPENSE, TO PREVENT ANY EXCAVATED MATERIAL FROM COLLAPSING. ALL BACKFILL MATERIALS SHALL BE PLACED AND COMPACTED AS SPECIFIED TO THE SUBGRADE REQUIRED FOR THE INSTALLATION OF THE REMAINDER OF THE CONTRACT WORK.
- 6. IT SHALL BE THE CONTRACTOR'S OPTION, WITH CONCURRENCE OF THE OWNER'S REPRESENTATIVE, TO REUSE EXISTING BITUMINOUS CONCRETE PAVEMENT BASE COURSE AND/ OR SUB BASE GRAVEL MATERIALS IF IT MEETS THE REQUIREMENT OF THE SPECIFICATIONS FOR DENSE GRADED CRUSHED STONE.
- 7. STRIP AND STOCKPILE EXISTING TOPSOIL FOR LATER REUSE AS REQUIRED. STOCKPILE SHALL HAVE APPROPRIATE EROSION AND SEDIMENT CONTROLS. THE CONTRACTOR SHALL CONFIRM THAT THE TOPSOIL IS SUITABLE FOR REUSE AND IT MEETS THE REQUIREMENTS OF THE SPECIFICATIONS FOR TOPSOIL
- 8. CLEAR AND GRUB VEGETATION SHALL INCLUDE REMOVAL OF ALL GRASS/LAWN, SHRUBS, UNDERBRUSH, REMOVAL OF ROOTS.
- 9. THE CONTRACTOR SHALL PROTECT EXISTING TREES TO REMAIN (SEE DETAIL). THE CONTRACTOR SHALL INSTALL TREE PROTECTION BARRIERS AFTER CLEARING TURF AND UNDERBRUSH BY HAND AND TAKE DUE CARE TO PRÉVENT INJURY TO TREES DURING CLEARING OPERATIONS.
- 10. THE STORAGE OF MATERIALS AND EQUIPMENT WILL BE PERMITTED AT LOCATIONS DESIGNATED BY OWNER OR OWNER'S REPRESENTATIVE. PROTECTION OF STORED MATERIALS AND EQUIPMENT SHALL BE THE SOLE RESPONSIBILITY OF THE CONTRACTOR.
- 11. ALL TREES TO REMAIN SHALL BE PRUNED BY LICENSED ARBORIST. CONTRACTOR MUST CONSULT WITH THE TOWN OF ENFIELD'S TREE WARDEN PRIOR TO
- 12. CONTRACTOR SHALL PERFORM ALL WORK IN ACCORDANCE WITH THE REQUIREMENTS OF THE OCCUPATIONAL SAFETY AND HEALTH ACT OF 1970, (29 U.S.C. 651 et seq.), AS AMENDED AND ANY MODIFICATIONS, AMENDMENTS OR REVISIONS TO SAME.
- 13. THE ENGINEER AND OWNER HAVE NO CONTRACTUAL, LEGAL, OR OTHER RESPONSIBILITY FOR JOB SITE SAFETY OR JOB SITE SUPERVISION, OR ANYTHING
- 14. CONTRACTOR MUST RAISE ANY QUESTIONS CONCERNING THE ACCURACY OR INTENT OF THE CONSTRUCTION DOCUMENTS, CONCERNS REGARDING THE APPLICABLE SAFETY STANDARDS, OR THE SAFETY OF THE CONTRACTOR OR THIRD PARTIES IN PERFORMING THE WORK ON THIS PROJECT. WITH THE ENGINEER, IN WRITING, AND RESPONDED TO BY THE ENGINEER, IN WRITING, PRIOR TO THE INITIATION OF ANY SITE ACTIVITY AND ANY DEMOLITION ACTIVITY. ALL DEMOLITION ACTIVITIES MUST BE PERFORMED IN ACCORDANCE WITH THE REQUIREMENTS OF THESE PLANS AND SPECIFICATIONS AND ALL APPLICABLE FEDERAL, STATE AND LOCAL REGULATIONS, RULES, REQUIREMENTS, STATUTES, ORDINANCES AND CODES.
- 15. PRIOR TO STARTING ANY DEMOLITION, CONTRACTOR IS RESPONSIBLE FOR: 1) OBTAINING ALL REQUIRED PERMITS AND MAINTAINING THEM ON SITE FOR REVIEW BY THE ENGINEER AND OTHER PUBLIC AGENCIES WITH JURISDICTION THROUGHOUT THE DURATION OF THE PROJECT, SITE WORK, AND DEMOLITION WORK; 2) NOTIFYING, AT A MINIMUM, THE MUNICIPAL ENGINEER, DESIGN ENGINEER, AND OWNER, 72 HOURS PRIOR TO THE START OF WORK; 3' NSTALLING THE REQUIRED SOIL EROSION AND SEDIMENT CONTROL MEASURES PRIOR TO SITE DISTURBANCE. 4) IN ACCORDANCE WITH STATE LÁW, THE CONTRACTOR MUST CALL THE STATE ONE-CALL DAMAGE PROTECTION SYSTEM FOR UTILITY MARKOUT, IN ADVANCE OF ANY EXCAVATION; 5) LOCATING AND PROTECTING ALL UTILITIES AND SERVICES WITHIN AND ADJACENT TO THE LIMITS OF PROJECT ACTIVITIES. THE CONTRACTOR MUST USE AND COMPLY WITH THE REQUIREMENTS OF THE APPLICABLE UTILITY NOTIFICATION SYSTEM TO LOCATE ALL THE UNDERGROUND UTILITIES.; 6) PROTECTING AND MAINTAINING IN OPERATION, ALL ACTIVE UTILITIES AND SYSTEMS THAT ARE NOT BEING REMOVED DURING ALL DEMOLITION ACTIVITIES.; 7) ARRANGING FOR AND COORDINATING WITH THE APPLICABLE UTILITY SERVICE PROVIDER(S) FOR THE TEMPORARY OR PERMANENT TERMINATION OF SERVICE REQUIRED BY THE PROJECT PLANS. THE CONTRACTOR MUST PROVIDE THE UTILITY ENGINEER AND OWNER WRITTEN NOTIFICATION THAT THE EXISTING UTILITIES AND SERVICES HAVE BEEN TERMINATED AND ABANDONED IN ACCORDANCE WITH JURISDICTIONAL AND UTILITY COMPANY REQUIREMENTS.: 8) COORDINATION WITH UTILITY COMPANIES REGARDING WORKING "OFF-PEAK" HOURS OR ON WEEKENDS AS MAY BE REQUIRED TO MINIMIZE THE IMPACT ON THE AFFECTED PARTIES. WORK REQUIRED TO BE DONE "OFF-PEAK" IS TO BE DONE AT NO ADDITIONAL COST TO THE OWNER.; AND 9) IN THE EVENT THE CONTRACTOR DISCOVERS ANY HAZARDOUS MATERIAL, THE REMOVAL OF WHICH IS NOT ADDRESSED IN THE PROJECT PLANS AND SPECIFICATIONS, THE CONTRACTOR MUST IMMEDIATELY CEASE ALL WORK AND IMMEDIATELY NOTIFY THE OWNER AND ENGINEER OF THE DISCOVERY OF SUCH MATERIALS.
- 16. THE ENGINEER IS NOT RESPONSIBLE FOR JOB SITE SAFETY OR SUPERVISION. CONTRACTOR MUST PROCEED WITH THE DEMOLITION IN A SYSTEMATIC AND SAFE MANNER, FOLLOWING ALL THE OSHA REQUIREMENTS, TO ENSURE PUBLIC AND CONTRACTOR SAFETY.
- 17. THE CONTRACTOR MUST PROVIDE ALL "MEANS AND METHODS" NECESSARY TO PREVENT MOVEMENT, SETTLEMENT, OR COLLAPSE OF EXISTING STRUCTURES, AND ANY OTHER IMPROVEMENTS THAT ARE REMAINING ON OR OFF SITE. THE CONTRACTOR IS RESPONSIBLE FOR ALL REPAIRS OF DAMAGE TO ALL ITEMS THAT ARE TO REMAIN.
- 18. CONTRACTOR MUST USE NEW MATERIAL FOR ALL REPAIRS. CONTRACTOR'S REPAIR MUST INCLUDE THE RESTORATION OF ANY ITEMS REPAIRED TO THE PRE-DEMOLITION CONDITION, OR BETTER. CONTRACTOR SHALL PERFORM ALL REPAIRS AT THE CONTRACTOR'S SOLE EXPENSE.
- 19. THE CONTRACTOR MUST NOT PERFORM ANY EARTH MOVEMENT ACTIVITIES. DEMOLITION OR REMOVAL OF FOUNDATION WALLS, FOOTINGS, OR OTHER MATERIALS WITHIN THE LIMITS OF DISTURBANCE UNLESS SAME IS IN STRICT ACCORDANCE AND CONFORMANCE WITH THE PROJECT PLANS AND SPECIFICATIONS, AND/OR UNDER THE WRITTEN DIRECTION OF THE OWNER'S STRUCTURAL OR GEOTECHNICAL ENGINEER.
- 20. CONTRACTOR MUST BACKFILL ALL EXCAVATION RESULTING FROM, OR INCIDENTAL TO, DEMOLITION ACTIVITIES. BACKFILL MUST BE ACCOMPLISHED WITH APPROVED BACKFILL MATERIALS. AND MUST BE SUFFICIENTLY COMPACTED TO SUPPORT NEW IMPROVEMENTS AND PERFORMED IN COMPLIANCE WITH THE RECOMMENDATIONS AND GUIDANCE IN THE GEOTECHNICAL REPORT. BACKFILLING MUST OCCUR IMMEDIATELY AFTER DEMOLITION ACTIVITIES. AND MUST BE DONE SO AS TO PREVENT WATER ENTERING THE EXCAVATION. FINISHED SURFACES MUST BE GRADED TO PROMOTE POSITIVE DRAINAGE.
- 21. EXPLOSIVES MUST NOT BE USED WITHOUT PRIOR WRITTEN CONSENT OF BOTH THE OWNER AND ALL APPLICABLE GOVERNMENTAL AUTHORITIES. ALL THE REQUIRED PERMITS AND EXPLOSIVE CONTROL MEASURES THAT ARE REQUIRED BY THE FEDERAL, STATE, AND LOCAL GOVERNMENTS MUST BE IN PLACE PRIOR TO CONTRACTOR STARTING AN EXPLOSIVE PROGRAM AND/OR ANY DEMOLITION. THE CONTRACTOR IS ALSO RESPONSIBLE FOR ALL INSPECTION AND SEISMIC VIBRATION TESTING THAT IS REQUIRED TO MONITOR THE EFFECTS ON ALL LOCAL STRUCTURES.
- 22. CONTRACTOR MUST PROVIDE TRAFFIC CONTROL AND GENERALLY ACCEPTED SAFE PRACTICES IN CONFORMANCE WITH THE CURRENT FHWA "MANUAL ON UNIFORM TRAFFIC CONTROL DEVICES" (MUTCD), AND THE FEDERAL, STATE, AND LOCAL REGULATIONS WHEN DEMOLITION RELATED ACTIVITIES IMPACT ROADWAYS AND/OR ROADWAY RIGHT-OF-WAY.
- 23. CONTRACTOR MUST CONDUCT DEMOLITION ACTIVITIES IN SUCH A MANNER TO ENSURE MINIMUM INTERFERENCE WITH ROADS, STREETS, SIDEWALKS, WALKWAYS, AND OTHER ADJACENT FACILITIES. STREET CLOSURE PERMITS MUST BE RECEIVED FROM THE APPROPRIATE GOVERNMENTAL AUTHORITY PRIOR TO THE COMMENCEMENT OF ANY ROAD OPENING OR DEMOLITION ACTIVITIES IN OR ADJACENT TO THE RIGHT-OF-WAY.
- 24. DEMOLITION ACTIVITIES AND EQUIPMENT MUST NOT USE AREAS OUTSIDE THE DEFINED PROJECT LIMIT LINE, WITHOUT WRITTEN PERMISSION OF THE OWNER AND ALL GOVERNMENTAL AGENCIES WITH JURISDICTION.
- 25. THE CONTRACTOR MUST USE DUST CONTROL MEASURES TO LIMIT AIRBORNE DUST AND DIRT RISING AND SCATTERING IN THE AIR IN ACCORDANCE WITH FEDERAL, STATE, AND/OR LOCAL STANDARDS. AFTER THE DEMOLITION IS COMPLETE, CONTRACTOR MUST CLEAN ALL ADJACENT STRUCTURES AND IMPROVEMENTS TO REMOVE ALL DUST AND DEBRIS CAUSED BY THE DEMOLITION OPERATIONS. THE CONTRACTOR IS RESPONSIBLE FOR RETURNING ALL
- 26. CONTRACTOR IS RESPONSIBLE TO SAFEGUARD THE SITE AS NECESSARY TO PERFORM THE DEMOLITION IN SUCH A MANNER AS TO PREVENT THE ENTRY
- 27. CONTRACTOR IS RESPONSIBLE FOR SITE JOB SAFETY, WHICH MUST INCLUDE, BUT NOT BE LIMITED TO, THE INSTALLATION AND MAINTENANCE OF BARRIERS, FENCING AND OTHER APPROPRIATE SAFETY ITEMS NECESSARY TO PROTECT THE PUBLIC FROM AREAS OF CONSTRUCTION AND CONSTRUCTION
- 28. THIS DEMOLITION PLAN IS INTENDED TO IDENTIFY THOSE EXISTING ITEMS/CONDITIONS WHICH ARE TO BE REMOVED. IT IS NOT INTENDED TO PROVIDE DIRECTION AS TO THE MEANS, METHODS, SEQUENCING, TECHNIQUES AND PROCEDURES TO BE USED TO ACCOMPLISH THAT WORK. ALL MEANS, METHODS, SEQUENCING, TECHNIQUES AND PROCEDURES TO BE USED MUST BE IN STRICT ACCORDANCE WITH ALL STATE, FEDERAL, LOCAL, AND JURISDICTIONAL REQUIREMENTS. THE CONTRACTOR MUST COMPLY WITH ALL OSHA AND OTHER SAFETY PRECAUTIONS NECESSARY TO PROVIDE A SAFE WORK SITE.
- 29. DEBRIS MUST NOT BE BURIED ON THE SUBJECT SITE. ALL DEMOLITION WASTES AND DEBRIS (SOLID WASTE) MUST BE DISPOSED OF IN ACCORDANCE WITH ALL MUNICIPAL, COUNTY, STATE, AND FEDERAL LAWS AND APPLICABLE CODES. THE CONTRACTOR MUST MAINTAIN RECORDS TO DEMONSTRATE PROPER DISPOSAL ACTIVITIES. TO BE PROMPTLY PROVIDED TO THE OWNER UPON REQUEST.
- 30. CONTRACTOR MUST MAINTAIN A RECORD SET OF PLANS UPON WHICH IS INDICATED THE LOCATION OF EXISTING UTILITIES THAT ARE CAPPED, ABANDONED IN PLACE. OR RELOCATED DUE TO DEMOLITION ACTIVITIES. THIS RECORD DOCUMENT MUST BE PREPARED IN A NEAT AND WORKMAN-LIKE MANNER, AND TURNED OVER TO THE OWNER/DEVELOPER UPON COMPLETION OF THE WORK.

LAYOUT NOTES:

ADJACENT AREAS TO THEIR "PRE-DEMOLITION" CONDITION.

OF UNAUTHORIZED PERSONS AT ANY TIME.

- 1. COORDINATE ALL LAYOUT ACTIVITIES WITH THE SCOPE OF WORK CALLED FOR BY DEMOLITION, GRADING, AND UTILITIES OPERATIONS ENCOMPASSED BY THIS CONTRACT. SET, PROTECT AND REPLACE REFERENCE STAKES AS NECESSARY OR AS REQUIRED BY THE OWNER'S REPRESENTATIVE.
- 2. ALL WORK SHALL BE PERFORMED BY CONTRACTOR UNLESS SPECIFICALLY INDICATED THAT THE WORK WILL BE PERFORMED "BY OWNER"
- 3. THE LAYOUT OF SITE AMENITIES MUST BE APPROVED BY THE OWNER'S REPRESENTATIVE PRIOR TO INSTALLATION.
- 4. ALL PROPOSED SITE FEATURES SHALL BE LAID OUT AND STAKED FOR REVIEW AND APPROVAL BY THE OWNER'S REPRESENTATIVE PRIOR TO COMMENCEMENT OF INSTALLATION. ANY REQUIRED ADJUSTMENTS TO THE LAYOUT SHALL BE UNDERTAKEN AS DIRECTED, AT NO ADDITIONAL COST TO THE
- 5. ALL PROPOSED PAVEMENTS SHALL MEET THE LINE AND GRADE OF EXISTING ADJACENT PAVEMENT SURFACES AND SHALL BE TREATED WITH AN RS-1 TACK COAT AT POINT OF CONNECTION. ALL PATHWAY WIDTHS SHALL BE AS NOTED ON THE LAYOUT AND MATERIALS PLAN.
- 6. THE CONTRACTOR SHALL VERIFY ALL DIMENSIONS AND GRADES ON THE GROUND AND REPORT ANY DISCREPENCIES IMMEDIATELY TO THE OWNER.

GRADING & UTILITIES NOTES:

- 1. ALL WORK RELATING TO INSTALLATION, RENOVATION, OR MODIFICATION OF DRAINAGE SERVICES SHALL BE PERFORMED IN ACCORDANCE WITH THE STANDARDS OF THE CITY OF PORTSMOUTH AND ITS DEPARTMENT OF PUBLIC WORKS.
- 2. THE CONTRACTOR SHALL VERIFY ALL DIMENSIONS, GRADES, AND INVERT ELEVATIONS IN THE FIELD AND REPORT ANY DISCREPANCIES IMMEDIATELY TO THE OWNER AND OWNER'S REPRESENTATIVE.
- 3. ALL NEW WALKWAYS MUST CONFORM TO CURRENT AMERICANS WITH DISABILITIES ACT (ADA) REGULATIONS: WALKWAYS SHALL MAINTAIN A CROSS PITCH OF NOT MORE THAN ONE AND A HALF PERCENT MAXIMUM AND THE RUNNING SLOPE (PARALLEL TO DIRECTION OF TRAVEL) OF 4.5% MAXIMUM.
- 4. MINIMUM SLOPE ON ALL WALKWAYS WILL BE 1:100 OR 1% TO PROVIDE POSITIVE DRAINAGE. ANY DISCREPANCIES NOT ALLOWING THIS TO OCCUR SHALL BE REPORTED TO THE OWNER'S REPRESENTATIVE PRIOR TO CONTINUING WORK.
- 5. ALL UTILITY GRATES, COVERS, OR OTHER SURFACE ELEMENTS INTENDED TO BE EXPOSED AT GRADE SHALL BE FLUSH WITH THE ADJACENT FINISHED GRADE AND ADJUSTED TO PROVIDE A SMOOTH TRANSITION AT ALL EDGES REGARDLESS OF WHETHER THEY ARE INDICATED AS ADJUSTED (ADJ.) ON PLANS
- 6. THE CONTRACTOR SHALL SET SUBGRADE ELEVATIONS TO ALLOW FOR POSITIVE DRAINAGE AND PROVIDE EROSION CONTROL DEVICES, STRUCTURES, MATERIALS. AND CONSTRUCTION METHODS TO DIRECT SILT MIGRATION AWAY FROM DRAINAGE AND OTHER UTILITY SYSTEMS. PUBLIC / PRIVATE STREETS AND WORK AREAS. CLEAN BASINS REGULARLY AND AT THE END OF THE PROJECT.
- 7. CONTRACTOR SHALL ENSURE ALL AREAS ARE PROPERLY PITCHED TO DRAIN, WITH NO SURFACE WATER PONDING OR PUDDLING
- 8. EXCAVATION REQUIRED WITHIN PROXIMITY OF KNOWN EXISTING UTILITY LINES SHALL BE DONE BY HAND. CONTRACTOR SHALL REPAIR ANY DAMAGE TO EXISTING UTILITY LINES OR STRUCTURES INCURRED DURING CONSTRUCTION OPERATIONS AT NO COST TO THE OWNER.
- 9. WHERE NEW EARTHWORK MEETS EXISTING EARTHWORK, CONTRACTOR SHALL BLEND NEW EARTHWORK SMOOTHLY INTO EXISTING, PROVIDING VERTICAL CURVES OR ROUNDS AT ALL TOP AND BOTTOM OF SLOPES.
- 10. WHERE A SPECIFIC LIMIT OF WORK LINE IS NOT OBVIOUS OR IMPLIED, BLEND GRADES TO EXISTING CONDITIONS WITHIN 5 FEET OF PROPOSED CONTOURS.
- 11. RESTORE ALL DISTURBED AREAS AND LIMITS OF ALL REMOVALS TO LOAM AND SEED UNLESS OTHERWISE NOTED.
- 12. WHERE NEW IMPROVEMENTS MEET EXISTING CONDITIONS, MEET LINE AND GRADE OF EXISTING ADJACENT PAVEMENTS, TYPICAL,
- 13. ROADWAY CROSS SLOPES MAY VARY BUT SHALL NOT EXCEED 3% CONTRACTOR SHALL NOTIVY THE TOWNS REPRESENTATIVE IF ANY DISCREPANCIES OCCUR.
- 14. CONTRACTOR MUST VERTICALLY AND HORIZONTALLY LOCATE ALL UTILITIES AND SERVICES WITHIN THE LIMITS OF DISTURBANCE OR THE CONTRACTOR MUST USE, REFER TO, AND COMPLY WITH THE REQUIREMENTS OF THE APPLICABLE UTILITY NOTIFICATION SYSTEM TO LOCATE ALL THE UNDERGROUND UTILITIES. THE CONTRACTOR IS RESPONSIBLE FOR REPAIRING ALL DAMAGE TO ANY EXISTING UTILITIES DURING CONSTRUCTION, AT NO COST TO THE OWNER. CONTRACTOR SHALL BEAR ALL COSTS ASSOCIATED WITH DAMAGE TO ANY EXISTING UTILITIES DURING CONSTRUCTION.
- 15. IT IS THE CONTRACTOR'S RESPONSIBILITY TO REVIEW ALL CONSTRUCTION CONTRACT DOCUMENTS INCLUDING, BUT NOT LIMITED TO, ALL OF THE DRAWINGS AND SPECIFICATIONS ASSOCIATED WITH THE PROJECT WORK SCOPE PRIOR TO THE INITIATION AND COMMENCEMENT OF CONSTRUCTION. SHOULD THE CONTRACTOR FIND A CONFLICT AND/OR DISCREPANCY BETWEEN THE DOCUMENTS RELATIVE TO THE SPECIFICATIONS OR THE RELATIVE OR APPLICABLE CODES, REGULATIONS, LAWS, RULES, STATUTES AND/OR ORDINANCES, IT IS THE CONTRACTOR'S SOLE RESPONSIBILITY TO NOTIFY THE ENGINEER, IN WRITING, OF SAID CONFLICT AND/OR DISCREPANCY PRIOR TO THE START OF CONSTRUCTION. CONTRACTOR'S FAILURE TO NOTIFY THE ENGINEER SHALL CONSTITUTE CONTRACTOR'S FULL AND COMPLETE ACCEPTANCE OF ALL RESPONSIBILITY TO COMPLETE THE SCOPE OF WORK AS DEFINED BY THE DRAWINGS AND IN FULL COMPLIANCE WITH ALL FEDERAL, STATE AND LOCAL REGULATIONS, LAWS, STATUTES, ORDINANCES AND CODES AND, FURTHER, CONTRACTOR SHALL BE RESPONSIBLE FOR ALL COSTS ASSOCIATED WITH SAME.
- 16. THE CONTRACTOR MUST LOCATE AND CLEARLY AND UNAMBIGUOUSLY DEFINE VERTICALLY AND HORIZONTALLY ALL ACTIVE AND INACTIVE UTILITY AND/OR SERVICE SYSTEMS THAT ARE TO BE REMOVED. THE CONTRACTOR IS RESPONSIBLE TO PROTECT AND MAINTAIN ALL ACTIVE AND INACTIVE SYSTEMS THAT ARE NOT BEING REMOVED/RELOCATED DURING SITE ACTIVITY.
- 17. THE CONTRACTOR MUST FAMILIARIZE ITSELF WITH THE APPLICABLE UTILITY SERVICE PROVIDER REQUIREMENTS AND IS RESPONSIBLE FOR ALL COORDINATION REGARDING UTILITY DEMOLITION AS IDENTIFIED OR REQUIRED FOR THE PROJECT. THE CONTRACTOR MUST PROVIDE THE OWNER WITH WRITTEN NOTIFICATION THAT THE EXISTING UTILITIES AND SERVICES HAVE BEEN TERMINATED AND ABANDONED IN ACCORDANCE WITH THE JURISDICTION AND UTILITY COMPANY REQUIREMENTS AND ALL OTHER APPLICABLE REQUIREMENTS, RULES, STATUTES, LAWS, ORDINANCES AND CODES.
- 18. THE CONTRACTOR MUST INSTALL ALL STORM SEWER COMPONENTS WHICH FUNCTION BY GRAVITY PRIOR TO THE INSTALLATION OF ALL OTHER UTILITIES.
- 19. ALL NEW UTILITIES/SERVICES MUST BE INSTALLED IN ACCORDANCE WITH THE UTILITY/SERVICE PROVIDER INSTALLATION SPECIFICATIONS AND STANDARDS.
- 20. SITE GRADING MUST BE PERFORMED IN ACCORDANCE WITH THESE PLANS AND SPECIFICATIONS AND THE RECOMMENDATIONS SET FORTH IN THE GEOTECHNICAL REPORT REFERENCED IN THE CONSTRUCTION DOCUMENTS. THE CONTRACTOR IS RESPONSIBLE FOR REMOVING AND REPLACING UNSUITABLE MATERIALS WITH SUITABLE MATERIALS AS SPECIFIED IN THE GEOTECHNICAL REPORT. ALL EXCAVATED OR FILLED AREAS MUST BE COMPACTED AS OUTLINED IN THE GEOTECHNICAL REPORT. MOISTURE CONTENT AT TIME OF PLACEMENT MUST BE SUBMITTED IN A COMPACTION REPORT PREPARED BY A QUALIFIED GEOTECHNICAL ENGINEER, REGISTERED WITH THE STATE WHERE THE WORK IS PERFORMED, VERIFYING THAT ALL FILLED AREAS AND SUBGRADE AREAS WITHIN THE BUILDING PAD AREA AND AREAS TO BE PAVED HAVE BEEN COMPACTED IN ACCORDANCE WITH THESE PLANS, SPECIFICATIONS AND THE RECOMMENDATIONS SET FORTH IN THE GEOTECHNICAL REPORT AND ALL APPLICABLE REQUIREMENTS. RULES. STATUTES. LAWS. ORDINANCES AND CODES. SUBBASE MATERIAL FOR SIDEWALKS. CURB. OR ASPHALT MUST BE FREE OF ORGANICS AND OTHER UNSUITABLE MATERIALS. SHOULD SUBBASE BE DEEMED UNSUITABLE BY OWNER, OR OWNER'S REPRESENTATIVE, SUBBASE IS TO BE REMOVED AND FILLED WITH APPROVED FILL MATERIAL COMPACTED AS DIRECTED
- 21. EARTHWORK ACTIVITIES INCLUDING, BUT NOT LIMITED TO, EXCAVATION, BACKFILL, AND COMPACTING MUST COMPLY WITH THE RECOMMENDATIONS IN THE GEOTECHNICAL REPORT AND ALL APPLICABLE REQUIREMENTS, RULES, STATUTES, LAWS, ORDINANCES AND CODES. EARTHWORK ACTIVITIES MUST COMPLY WITH THE STANDARD STATE DOT SPECIFICATIONS FOR ROADWAY CONSTRUCTION (LATEST EDITION) AND ANY AMENDMENTS OR REVISIONS THERETO.
- 22. ALL FILL, COMPACTION, AND BACKFILL MATERIALS REQUIRED FOR UTILITY INSTALLATION MUST BE AS PER THE RECOMMENDATIONS PROVIDED IN THE GEOTECHNICAL REPORT AND MUST BE COORDINATED WITH THE APPLICABLE UTILITY COMPANY SPECIFICATIONS. WHEN THE PROJECT DOES NOT HAVE GEOTECHNICAL RECOMMENDATIONS, FILL AND COMPACTION MUST, AT A MINIMUM, COMPLY WITH THE STATE DOT REQUIREMENTS AND SPECIFICATIONS AND CONSULTANT SHALL HAVE NO LIABILITY OR RESPONSIBILITY FOR OR AS RELATED TO FILL, COMPACTION AND BACKFILL. FURTHER, CONTRACTOR IS FULLY RESPONSIBLE FOR EARTHWORK BALANCE.
- 23. THE CONTRACTOR MUST COMPLY, TO THE FULLEST EXTENT, WITH THE LATEST OSHA STANDARDS AND REGULATIONS. AND/OR ANY OTHER AGENCY WITH JURISDICTION FOR EXCAVATION AND TRENCHING PROCEDURES. THE CONTRACTOR IS RESPONSIBLE FOR DETERMINING THE "MEANS AND METHODS" REQUIRED TO MEET THE INTENT AND PERFORMANCE CRITERIA OF OSHA, AS WELL AS ANY OTHER ENTITY THAT HAS JURISDICTION FOR EXCAVATION AND/OR TRENCHING PROCEDURES AND CONSULTANT SHALL HAVE NO RESPONSIBILITY FOR OR AS RELATED FOR OR AS RELATED TO EXCAVATION AND TRENCHING
- 24. PAVEMENT MUST BE SAW CUT IN STRAIGHT LINES, AND EXCEPT FOR EDGE OF BUTT JOINTS, MUST EXTEND TO THE FULL DEPTH OF THE EXISTING PAVEMENT. ALL DEBRIS FROM REMOVAL OPERATIONS MUST BE REMOVED FROM THE SITE AT THE TIME OF EXCAVATION. STOCKPILING OF DEBRIS WILL NOT
- 25. THE TOPS OF EXISTING MANHOLES, INLET STRUCTURES, AND SANITARY CLEANOUT TOPS MUST BE ADJUSTED, AS NECESSARY, TO MATCH PROPOSED GRADES IN ACCORDANCE WITH ALL APPLICABLE STANDARDS, REQUIREMENTS, RULES, STATUTES, LAWS, ORDINANCES AND CODES.
- 26. DURING THE INSTALLATION OF ALL UTILITIES, THE CONTRACTOR MUST MAINTAIN A CONTEMPORANEOUS AND THOROUGH RECORD OF CONSTRUCTION TO IDENTIFY THE AS-INSTALLED LOCATIONS OF ALL UNDERGROUND INFRASTRUCTURE. THE CONTRACTOR MUST CAREFULLY NOTE ANY INSTALLATIONS THAT DEVIATE FROM THE INFORMATION CONTAINED IN THE UTILITY PLAN. THIS RECORD MUST BE KEPT ON A CLEAN COPY OF THE DRAINAGE OR UTILITY PLAN, WHICH CONTRACTOR MUST PROMPTLY PROVIDE TO THE OWNER AT THE COMPLETION OF WORK.
- 27. THE CONTRACTOR IS FULLY RESPONSIBLE FOR VERIFICATION OF EXISTING TOPOGRAPHIC INFORMATION AND UTILITY INVERT ELEVATIONS PRIOR TO COMMENCING ANY CONSTRUCTION. CONTRACTOR MUST CONFIRM AND ENSURE 1% MINIMUM SLOPE AGAINST ALL ISLANDS, GUTTERS, AND CURBS; 1.0% ON ALL CONCRETE SURFACES; AND 1.5% MINIMUM ON ASPHALT (EXCEPT WHERE ADA REQUIREMENTS OR EXISTING TOPOGRAPHY LIMIT GRADES), TO PREVENT PONDING. CONTRACTOR MUST IMMEDIATELY IDENTIFY, IN WRITING TO THE ENGINEER, ANY DISCREPANCIES THAT MAY OR COULD AFFECT THE PUBLIC SAFETY, HEALTH OR GENERAL WELFARE, OR PROJECT COST. IF CONTRACTOR PROCEEDS WITH CONSTRUCTION WITHOUT PROVIDING PROPER NOTIFICATION, MUST BE AT THE CONTRACTOR'S OWN RISK.
- 28. PROPOSED TOP OF CURB ELEVATIONS ARE GENERALLY 6" ABOVE EXISTING LOCAL ASPHALT GRADE UNLESS OTHERWISE NOTED. FIELD ADJUST TO CREATE A MINIMUM OF 1% GUTTER GRADE ALONG CURB FACE. IT IS CONTRACTOR'S OBLIGATION TO ENSURE THAT DESIGN ENGINEER APPROVES FINAL CURBING CUT SHEETS PRIOR TO INSTALLATION OF SAME.
- 29. IN THE EVENT OF DISCREPANCIES AND/OR CONFLICTS BETWEEN PLANS OR RELATIVE TO OTHER PLANS, THE SITE PLAN WILL TAKE PRECEDENCE AND CONTROL. CONTRACTOR MUST IMMEDIATELY NOTIFY THE DESIGN ENGINEER, IN WRITING, OF ANY DISCREPANCIES AND/OR CONFLICTS. 30. CONTRACTOR IS REQUIRED TO SECURE ALL NECESSARY AND/OR REQUIRED PERMITS AND APPROVALS FOR ALL OFF SITE MATERIAL SOURCES AND DISPOSAL
- 31. REINFORCED CONCRETE (RCP) STORM DRAINAGE PIPE MUST BE CLASS III WITH SILT TIGHT JOINTS. HIGH-DENSITY POLYETHYLENE PIPE (HDPE) IS CALLED MUST CONFORM TO AASHTO M294 AND TYPE S (SMOOTH INTERIOR WITH ANGULAR CORRUGATIONS) WITH GASKET FOR SILT TIGHT JOINT.
- 32. STORM PIPE LENGTHS INDICATED ARE NOMINAL AND MEASURED CENTER OF INLET AND/OR MANHOLES STRUCTURE TO CENTER OF STRUCTURE.

FACILITIES. CONTRACTOR MUST SUPPLY A COPY OF APPROVALS TO ENGINEER AND OWNER PRIOR TO INITIATING ANY WORK.

33. CONTRACTOR MUST ENSURE THAT ALL UTILITY TRENCHES LOCATED IN EXISTING PAVED ROADWAYS INCLUDING SEWER, WATER AND STORM SYSTEMS, MUST BE REPAIRED IN ACCORDANCE WITH REFERENCED MUNICIPAL, COUNTY AND/OR DOT DETAILS AS APPLICABLE. CONTRACTOR MUST COORDINATE INSPECTION AND APPROVAL OF COMPLETED WORK WITH THE AGENCY WITH JURISDICTION OVER SAME.

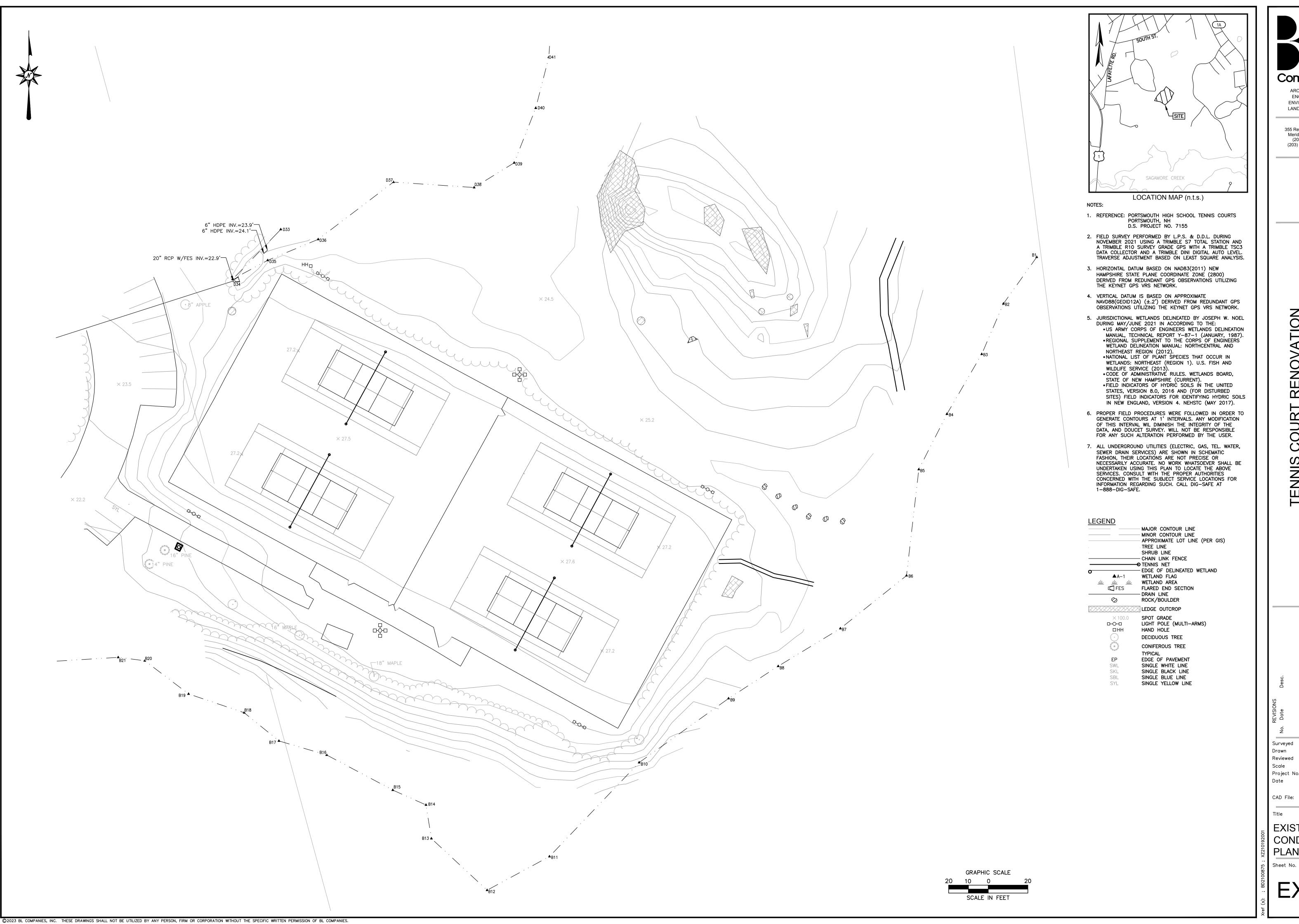
ARCHITECTURE ENGINEERING ENVIRONMENTAL LAND SURVEYING

2101920

01/03/2023 Date CAD File:

Project No

GENERAL SITE CONSTRUCTION





355 Research Parkway Meriden, CT 06450 (203) 630-1406 (203) 630-2615 Fax

LAND SURVEYING

03801 COURT RENOVATIO STSMOUTH HIGH SCHOOL JARVIS DR., PORTSMOUTH, N

TENNIS PORT ANDREW J

Surveyed Drawn Reviewed

Scale 1"=20'-0" 2101920 Project No. 01/03/2023 Date

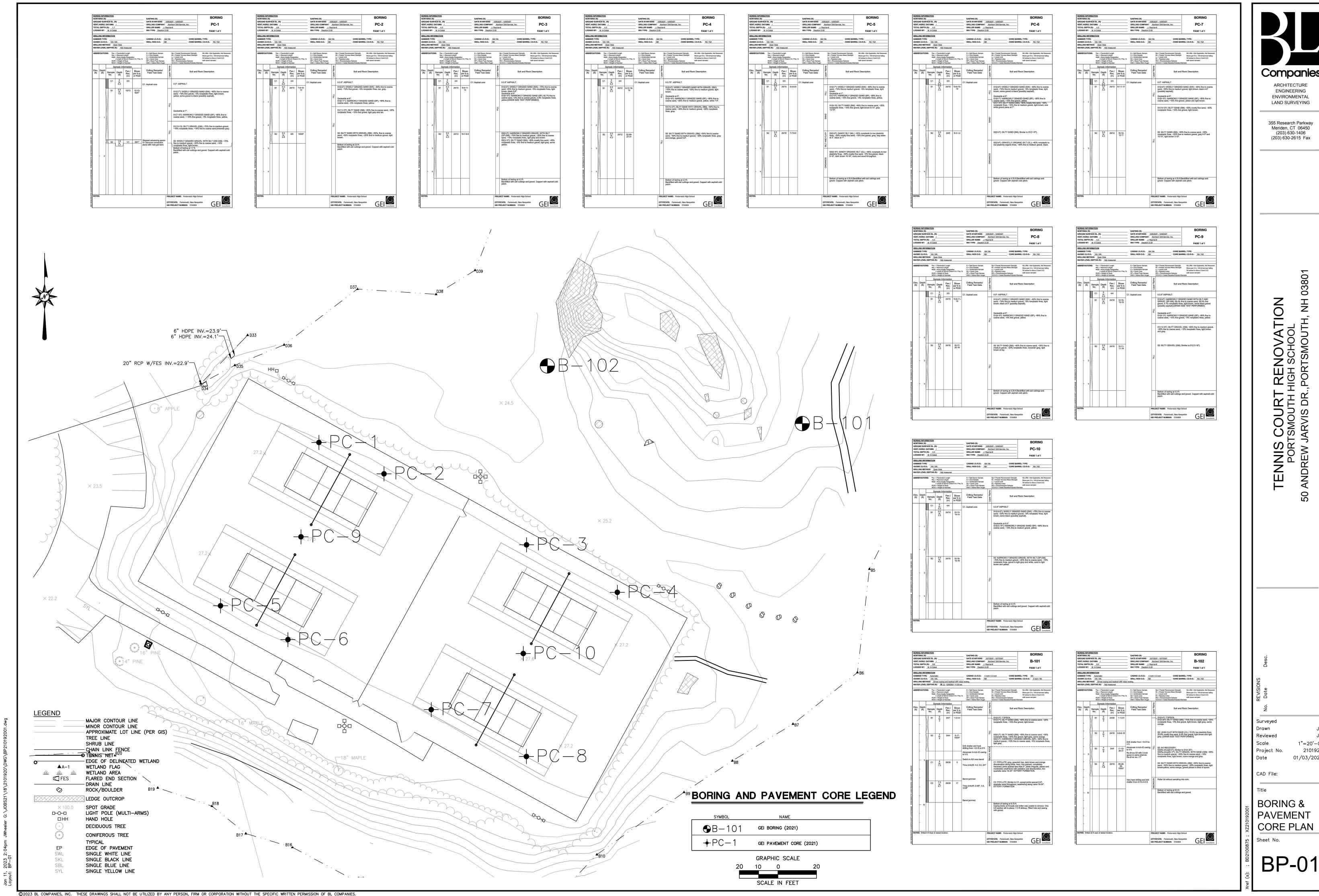
CAD File:

Title

EXISTING

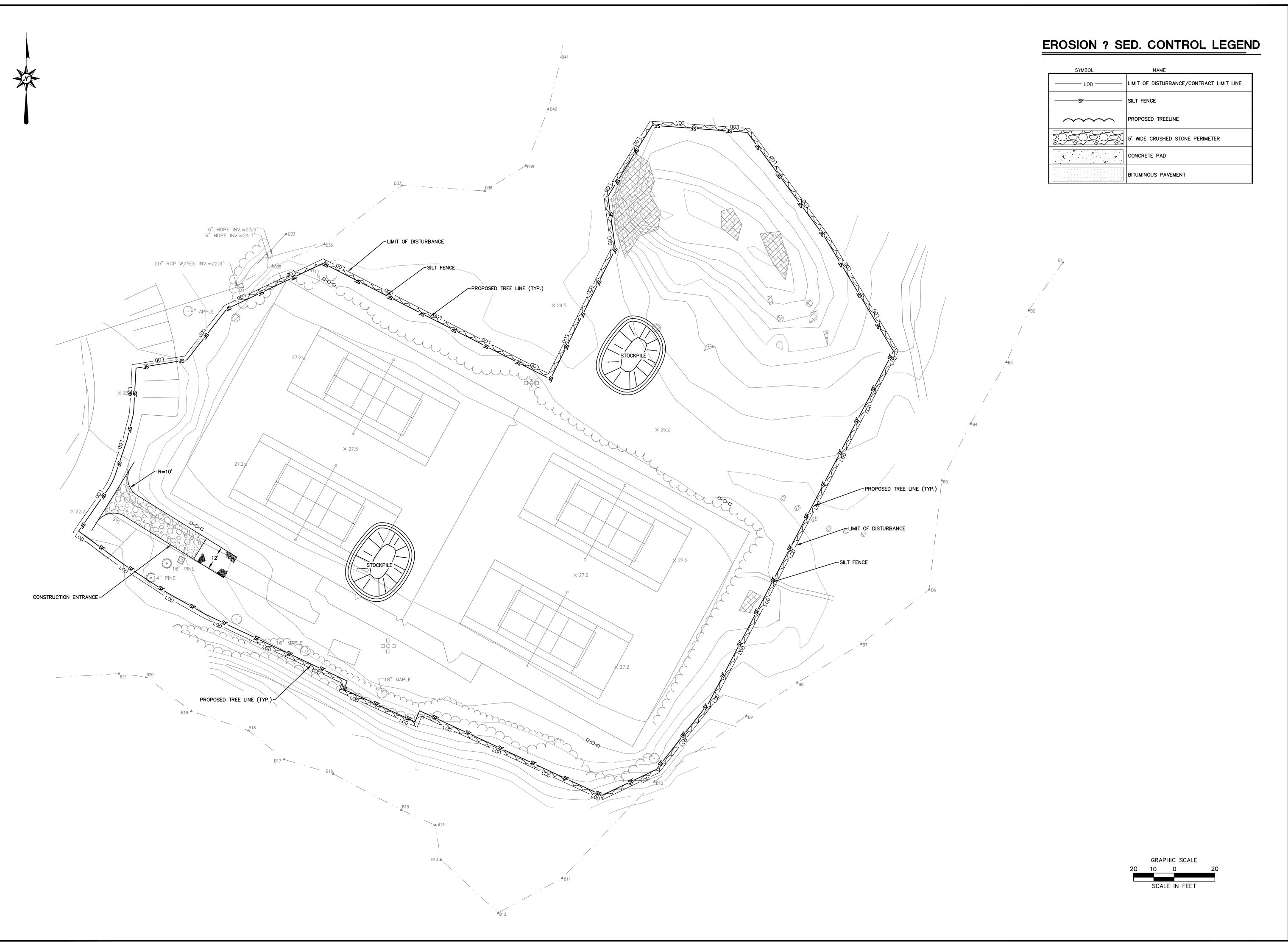
CONDITIONS PLAN

EX-01



Companies

1"=20'-0" 2101920 01/03/2023



ARCHITECTURE ENGINEERING **ENVIRONMENTAL** LAND SURVEYING

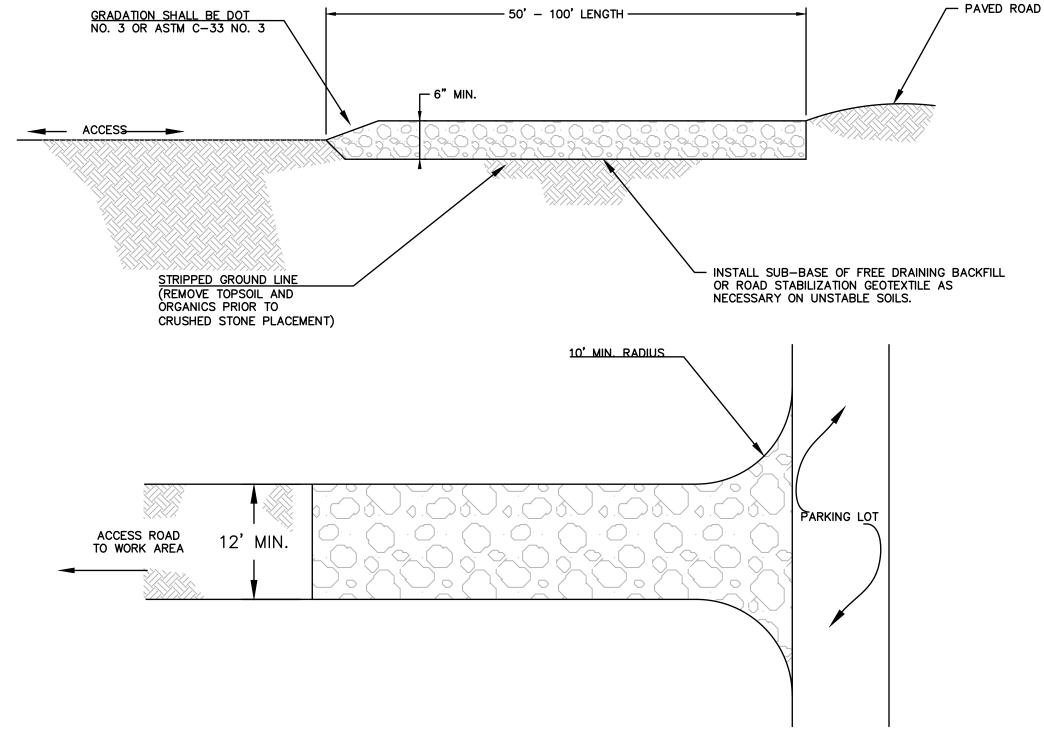
355 Research Parkway Meriden, CT 06450 (203) 630-1406 (203) 630-2615 Fax

Surveyed

SEDIMENTATION AND EROSION CONTROL PLAN

EROSION & SEDIMENT CONTROL NOTES:

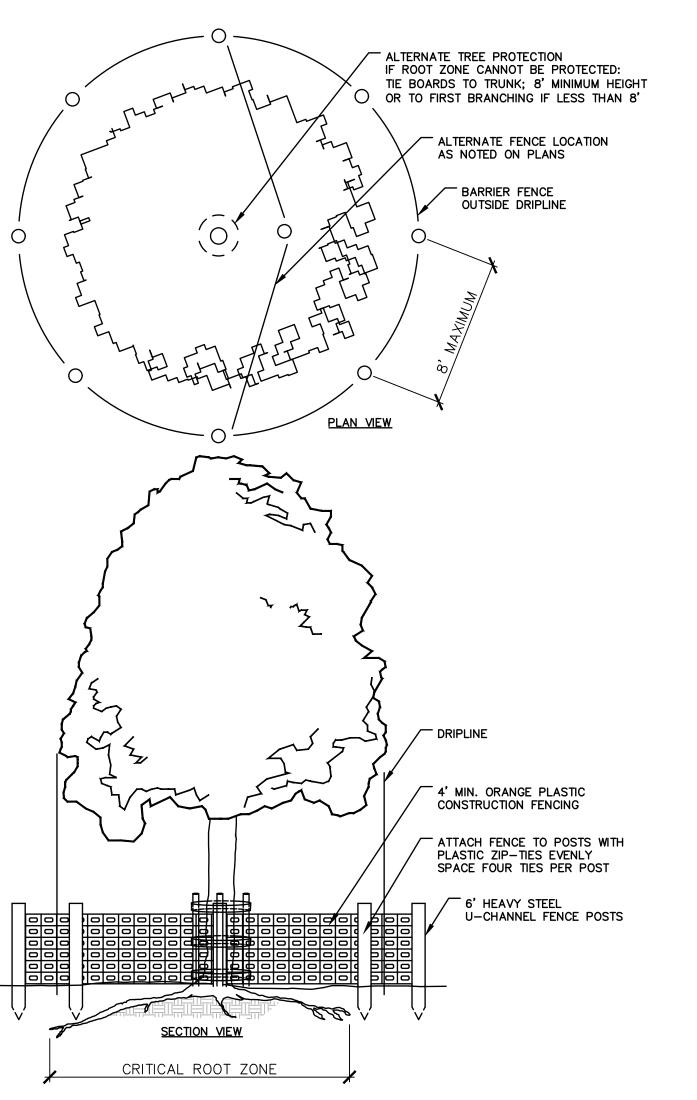
- ALL SEDIMENT AND EROSION CONTROL DEVICES SHALL BE PUT INTO PLACE PRIOR TO BEGINNING ANY CONSTRUCTION OR DEMOLITION. REFER TO PLANS FOR APPROXIMATE LOCATION OF EROSION AND SEDIMENT CONTROL. REFER TO SPECIFICATION AND DETAILS FOR TYPE OF
- THE CONTRACTOR SHALL BE RESPONSIBLE FOR CONTINUAL MAINTENANCE OF ALL CONTROL DEVICES THROUGHOUT THE DURATION OF THE
- . CONTRACTOR SHALL MEET ALL THE STATE OF NEW HAMPSHIRE AND THE CITY OF PORTSMOUTH WETLAND ORDINANCE REGULATIONS FOR SEDIMENT AND EROSION CONTROL.
- . EXCAVATED MATERIAL STOCKPILED ON THE SITE SHALL BE SURROUNDED BY A RING OF UNBROKEN SEDIMENT AND EROSION CONTROL FENCE. THE LIMITS OF ALL GRADING AND DISTURBANCE SHALL BE KEPT TO A MINIMUM WITHIN THE APPROVED AREA OF CONSTRUCTION. ALL AREAS OUTSIDE OF THE LIMIT OF CONTRACT SHALL REMAIN TOTALLY UNDISTURBED UNLESS OTHERWISE APPROVED BY OWNER'S
- 5. ALL CATCH BASINS AND DRAIN GRATES WITHIN THE LIMIT OF WORK SHALL BE PROTECTED WITH SILT SACKS DURING THE ENTIRE DURATION OF CONSTRUCTION
- EROSION CONTROL BARRIERS TO BE INSTALLED AT THE TOE OF SLOPES. SEE GRADING AND DRAINAGE PLANS, NOTES, DETAILS, AND
- THE CONTRACTOR SHALL PROVIDE DUST CONTROL FOR CONSTRUCTION OPERATIONS AS APPROVED BY THE OWNER'S REPRESENTATIVE AND NEW HAMPSHIRE DEPARTMENT OF ENVIRONMENTAL SCIENCES REQUIREMENTS.
- 8. ALL POINTS OF CONSTRUCTION EGRESS OR INGRESS SHALL BE MAINTAINED TO PREVENT TRACKING OR FLOWING OF SEDIMENT ON TO PUBLIC/ PRIVATE ROADS.
- 9. ALL MATERIAL HAULING VEHICLES SHALL BE COMPLETELY COVERED PRIOR TO LEAVING THE SITE.
- 10. CONTRACTOR SHALL BE RESPONSIBLE FOR WHEEL CLEANING OF ALL CONSTRUCTION VEHICLES PRIOR TO EXITING THE SITE. CONTRACTOR SHALL ENSURE THAT MATERIAL HAULING VEHICLES REMAIN ON PAVED SURFACES AS MUCH AS POSSIBLE
- 11. ALL EROSION AND SEDIMENT CONTROL MEASURES ARE TO BE CONSTRUCTED AND MAINTAINED IN ACCORDANCE WITH THE NEW HAMPSHIRE DEPARTMENT OF ENVIRONMENTAL SCIENCES AND THE NPDES GENERAL PERMIT FOR STORMWATER DISCHARGES FROM CONSTRUCTION
- 12. ANY EROSION AND SEDIMENT CONTROL MEASURES FOR THE STABILIZATION OF SLOPES ARE TEMPORARY FOR CONSTRUCTION PHASES ONLY. SEE GRADING PLAN FOR FINAL STABILIZATION OF SLOPES.
- 13. SEDIMENT CONTROL MEASURES SHALL BE ADJUSTED TO MEET FIELD CONDITIONS AT THE TIME OF AND DURING ALL PHASES OF CONSTRUCTION AND BE CONSTRUCTED PRIOR TO AND IMMEDIATELY AFTER ANY GRADING OR DISTURBANCE OF EXISTING SURFACE MATERIAL
- 14. DAILY INSPECTION AND MAINTENANCE OF ALL SEDIMENT CONTROL STRUCTURES SHALL BE PROVIDED TO ENSURE THAT THE INTENDED PURPOSES IS ACCOMPLISHED. THE CONTRACTOR SHALL BE RESPONSIBLE FOR ALL SEDIMENT LEAVING THE LIMIT OF WORK. SEDIMENT CONTROL MEASURES SHALL BE IN WORKING CONDITION AT THE END OF EACH WORKING DAY.
- 15. ALL SEDIMENT WILL BE PREVENTED FROM ENTERING ANY STORM DRAINAGE SYSTEM.
- 16. ALL DRAINAGE SWALES AND GROUND SURFACES WITHIN THE LIMIT OF WORK SHALL BE PROTECTED.
- 17. AFTER SIGNIFICANT RAINFALL SEDIMENT CONTROL STRUCTURES SHALL BE INSPECTED FOR INTEGRITY. ANY DAMAGED DEVICES SHALL BE CORRECTED IMMEDIATELY.
- 18. ALL STOCKPILES SHALL BE PROTECTED. STOCKPILES SHALL BE PROTECTED FROM CONTACT WITH ONSITE STORMWATER RUNOFF USING TEMPORARY PERIMETER SEDIMENT BARRIERS. A COVER (TARP) OR APPROPRIATE TEMPORARY STABILIZATION WILL BE PROVIDED TO MINIMIZE SEDIMENT DISCHARGE.
- 19. STABILIZED PORTIONS OF A SITE SHALL BE INSPECTED AT LEAST ONCE PER MONTH.
- 20. ANY SEDIMENT TRACKED ONTO PAVED AREAS SHALL BE SWEPT AT THE END OF EACH WORKING DAY.
- 21. ALL TOPSOIL ENCOUNTERED WITHIN THE WORK AREA SHALL BE STRIPPED TO ITS FULL DEPTH AND STOCKPILED FOR REUSE. TOPSOIL NOT NEEDED AFTER COMPLETION OF ALL FINAL TOPSOIL SPREADING AND GRASSING SHALL BE REMOVED FROM THE SITE AND LEGALLY RECYCLED OR DISPOSED OF. TOPSOIL PILES SHALL REMAIN SEGREGATED FROM EXCAVATED SUBSURFACE SOIL MATERIALS.
- 22. TEMPORARY DIVERSION DITCHES, PERMANENT DITCHES, CHANNELS, EMBANKMENTS AND ANY DENUDED SURFACE WHICH WILL BE EXPOSED FOR A PERIOD OF 14 CALENDAR DAYS OR MORE SHALL BE CONSIDERED CRITICAL VEGETATION AREAS. THESE AREAS SHALL BE MULCHED WITH STRAW. MULCH SHALL BE SPREAD UNIFORMLY IN A CONTINUOUS BLANKET OF SUFFICENT THICKNESS TO COMPLETELY HIDE THE SOIL
- 23. AN EROSION CONTROL BARRIER SHALL BE INSTALLED ALONG THE EDGE OF PROJECT PRIOR TO COMMENCEMENT OF DEMOLITION OR CONSTRUCTION ACTIVITIES.
- 24. THE CONTRACTOR IS RESPONSIBLE FOR REMOVAL OF ALL EROSION AND SEDIMENT CONTROLS AT THE COMPLETION OF SITE CONSTRUCTION.
- 25. MEANS OF EROSION AND SEDIMENT PROTECTION AS NOTED ON THE DRAWINGS INDICATE THE MINIMUM PROVISIONS NECESSARY. ADDITIONAL MEANS OF PROTECTION SHALL BE PROVIDED BY THE CONTRACTOR AS REQUIRED FOR CONTINUED OR UNFORSEEN EROSION PROBLEMS, AT NO ADDITIONAL EXPENSE TO THE OWNER.
- 26. THE CONTRACTOR SHALL USE TEMPORARY SEEDING, MULCHING OR OTHER APPROVED STABILIZATION MEASURES TO PROTECT EXPOSED AREAS DURING PROLONGED CONSTRUCTION OR OTHER LAND DISTURBANCES.
- 27. A STORMWATER POLLUTION PREVENTION PLAN (SWPPP) SHALL BE PREPARED PRIOR TO THE BEGINNING OF CONSTRUCTION CONSISTENT WITH THE REQUIREMENTS OF THE NATIONAL POLLUTANT DISCHARGE ELIMINATION SYSTEM (NPDES) CONSTRUCTION GENERAL PERMIT. THE CONTRACTOR WILL BE RESPONSIBLE FOR COMPLIANCE WITH CONDITIONS OF THE SWPPP THROUGHOUT CONSTRUCTION.



CONSTRUCTION ENTRANCE

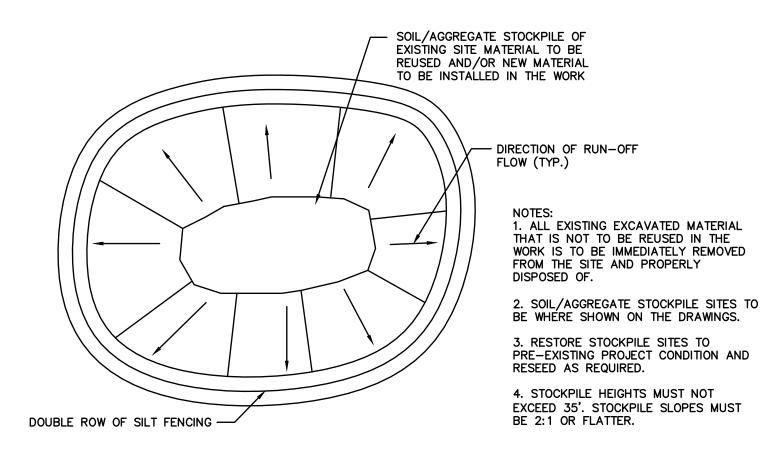
PROPOSED

COMPACTED FILL



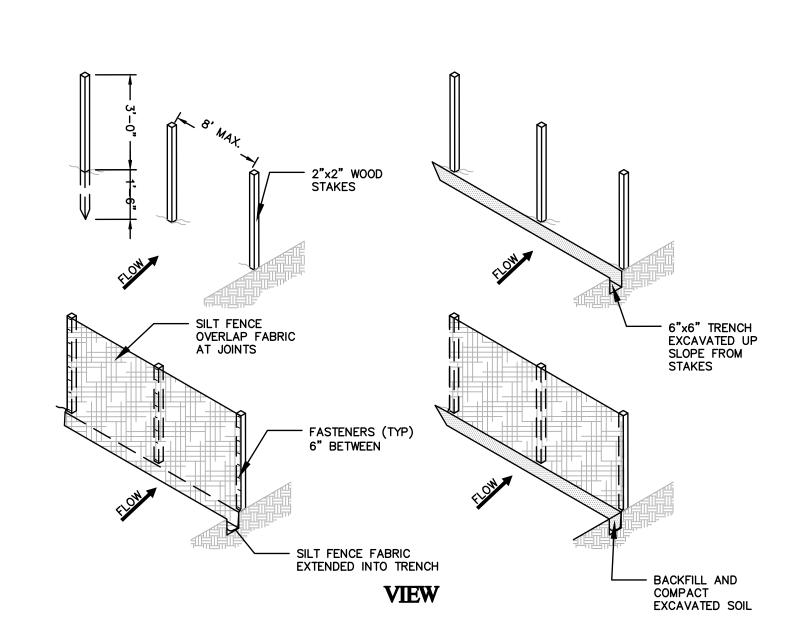
TREE PROTECTION

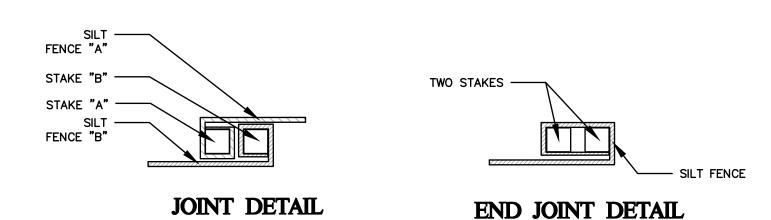
N.T.S.



MATERIALS STOCKPILE DETAIL

N.T.S.





INSPECTION SCHEDULE SHALL COMPLY WITH THE 2008 EPA CONSTRUCTION GENERAL PERMIT

MAINTENANCE SHALL OCCUR WHEN NECESSARY AND PER SEDIMENTATION AND EROSION CONTROL NOTES. SILT FENCE SHALL BE REPLACED EVERY 6 MONTHS AND STACKS SHALL BE INSPECTED TO ENSURE STRUCTURAL INTEGRITY. SILT FENCE SHALL BE INSPECTED WEEKLY AND ALL MAINTENANCE ISSUES SHALL BE CORRECTED AT THAT TIME.

SILT FENCE

TYPICAL EROSION CONTROL ON SLOPES

©2023 BL COMPANIES, INC. THESE DRAWINGS SHALL NOT BE UTILIZED BY ANY PERSON, FIRM OR CORPORATION WITHOUT THE SPECIFIC WRITTEN PERMISSION OF BL COMPANIES.

ARCHITECTURE ENGINEERING ENVIRONMENTAL LAND SURVEYING 355 Research Parkway

Meriden, CT 06450

(203) 630-1406 (203) 630-2615 Fax

0380

Surveyed Drawn Reviewed Scale 2101920 Project No

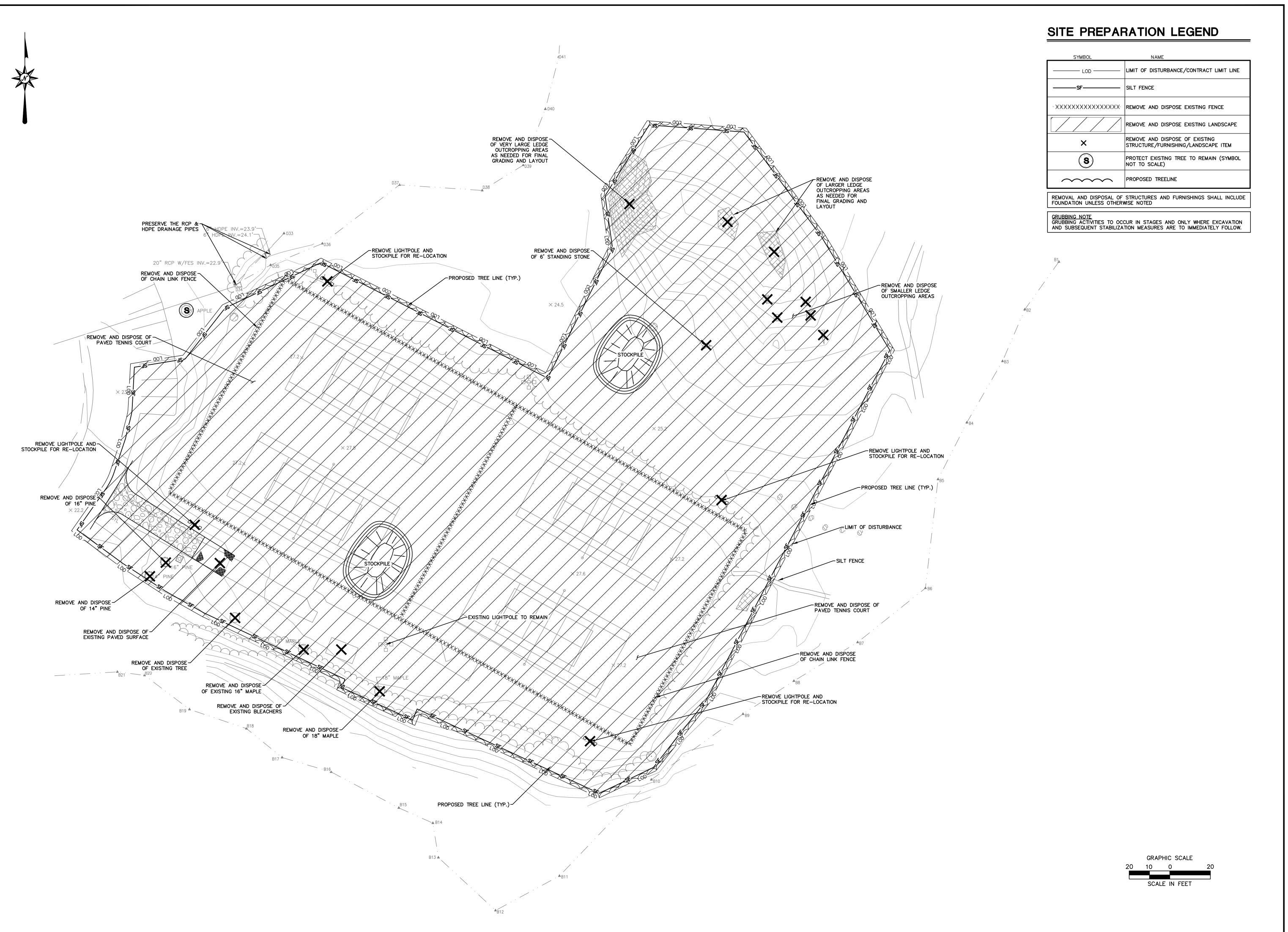
Date 01/03/2023 CAD File:

SEDIMENTATION & EROSION

CONTROL NOTES & DETAILS

Sheet No.

EC-02



Companies

ENGINEERING ENVIRONMENTAL LAND SURVEYING

355 Research Parkway Meriden, CT 06450 (203) 630-1406 (203) 630-2615 Fax

JRT RENOVATION
OTH HIGH SCHOOL
S DR., PORTSMOUTH, NH 0380

TENNI PC 50 ANDREV

o. Date Desc.

Surveyed
Drawn
Reviewed

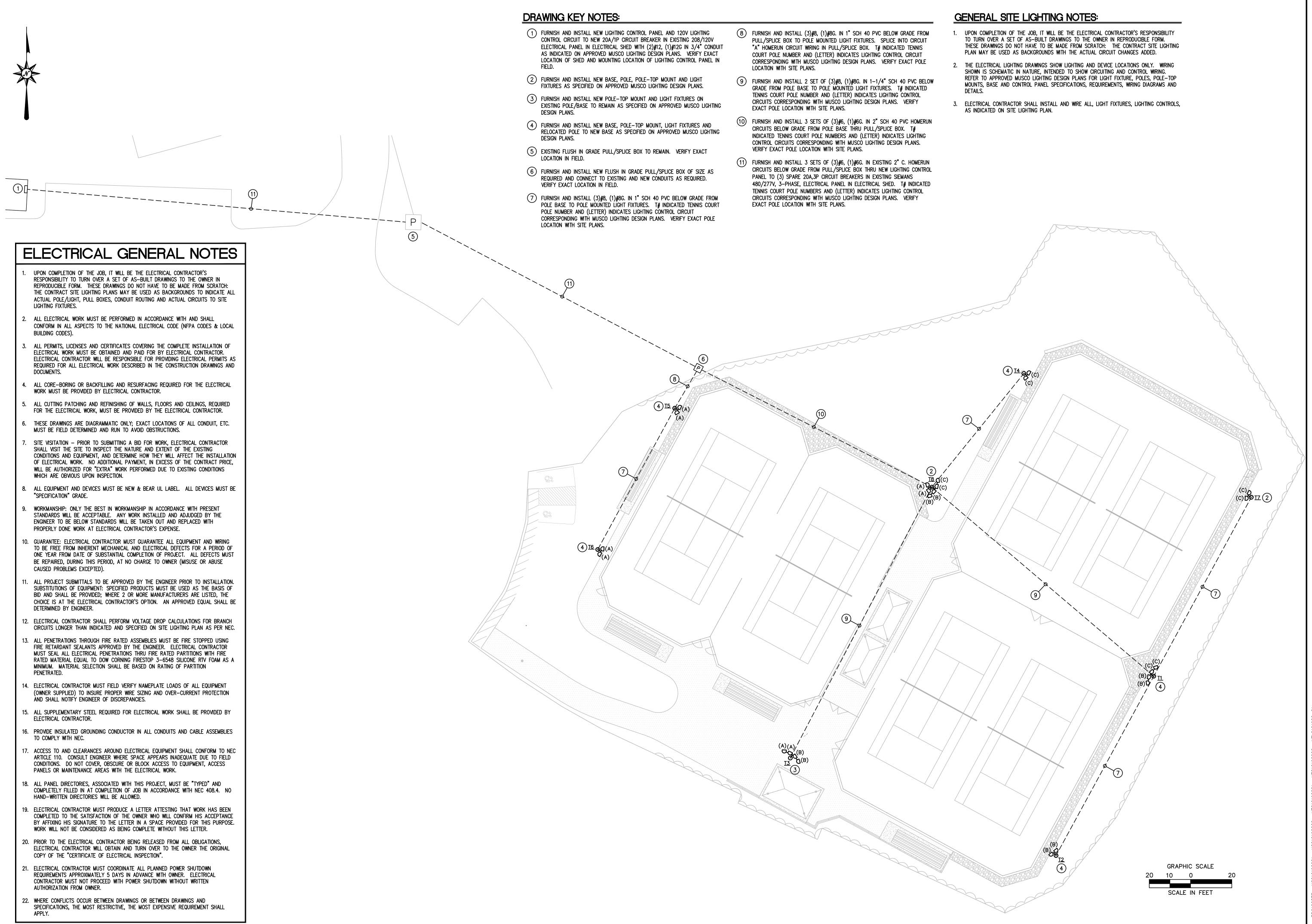
Drawn JW
Reviewed DC
Scale 1"=20'-0"
Project No. 2101920
Date 01/03/2023

Date 01/0

Title SITE

PREPARATION
PLAN
Sheet No.

DM-01



Companies ARCHITECTURE ENGINEERING

> **ENVIRONMENTAL** LAND SURVEYING

Meriden, CT 06450 (203) 630-1406 (203) 630-2615 Fax

355 Research Parkway

Surveyed Drawn

Reviewed Scale Project No.

Date 10/12/2022

1"=20'-0"

2101920

CAD File: EL2101901

SITE LIGHTING PLAN

Sheet No.

EL-01

REGULATORY REQUIREMENTS: ALL WORK SHALL BE DONE IN ACCORDANCE WITH APPLICABLE FEDERAL, STATE AND LOCAL CODES AND ORDINANCES. WHERE APPROVAL STANDARDS HAVE BEEN ESTABLISHED BY OSHA. UL. ASME. AGA. AMCA. ANSI. ARI. NFPA. THE STATE FIRE INSURANCE REGULATORY BODY. AND FM. FOLLOW THESE STANDARDS WHETHER INDICATED ON THE DRAWINGS AND SPECIFICATIONS. INCLUDE COST OF WORK REQUIRED TO COMPLY WITH REQUIREMENTS OF THESE AUTHORITIES IN THE ORIGINAL PROPOSAL. COMPLY WITH IEEE C2 WHERE

ALL ELECTRICAL SYSTEMS WILL BE DESIGNED TO COMPLY WITH THE REQUIREMENTS OF THE STATE BUILDING CODE INCLUDING ANY SUPPLEMENT(S) AND/OR AMENDMENT(S).

FURTHER, ALL ELECTRICAL WORK SHALL BE PERFORMED IN ACCORDANCE WITH THE FOLLOWING APPROVED CODES AND

- NATIONAL FIRE PROTECTION ASSOCIATION (NFPA) 70 NATIONAL ELECTRICAL CODE (NEC).
- INTERNATIONAL BUILDING CODE (IBC).
- INTERNATIONAL ENERGY CONSERVATION CODE (IECC).
- NFPA 72 NATIONAL FIRE ALARM AND SIGNALING CODE.
- NFPA 101 LIFE SAFETY CODE.
- UNDERWRITER'S LABORATORY (UL) 924 STANDARD FOR SAFETY OF EMERGENCY LIGHTING AND POWER EQUIPMENT.
- NATIONAL ELECTRICAL MANUFACTURERS ASSOCIATION (NEMA).
- 8. OCCUPATIONAL SAFETY AND HEALTH ADMINISTRATION (OSHA).
- 9. ILLUMINATING ENGINEERING SOCIETY OF NORTH AMERICA (IESNA).
- 10. AMERICANS WITH DISABILITIES ACT (ADA).

BUILDINGS EXCEPT LOW-RISE RESIDENTIAL BUILDINGS.

- 11. AMERICAN NATIONAL STANDARDS INSTITUTE (ANSI).
- 12. INSTITUTE OF ELECTRICAL & ELECTRONICS ENGINEERS (IEEE).
- 13. ELECTRICAL TESTING LABORATORIES (ETL). 14. AMERICAN SOCIETY OF HEATING AND AIR-CONDITIONING ENGINEERS (ASHRAE) 90.1 - ENERGY STANDARD FOR

B. <u>DEFINITIONS</u>

- 1. "FURNISH": SUPPLY AND DELIVER TO PROJECT SITE, READY FOR UNLOADING, UNPACKING, ASSEMBLY,
- INSTALLATION. AND SIMILAR OPERATIONS. 2. "INSTALL": UNLOAD, TEMPORARILY STORE, UNPACK, ASSEMBLE, ERECT, PLACE, ANCHOR, APPLY, WORK TO
- DIMENSION, FINISH, CURE, PROTECT, CLEAN, AND SIMILAR OPERATIONS AT PROJECT SITE.
- "PROVIDE": FURNISH AND INSTALL, COMPLETE AND READY FOR THE INTENDED USE. 4. "PROJECT SITE": SPACE AVAILABLE FOR PERFORMING CONSTRUCTION ACTIVITIES. THE EXTENT OF PROJECT SITE IS SHOWN ON DRAWINGS AND MAY OR MAY NOT BE IDENTICAL WITH THE DESCRIPTION OF THE LAND ON
- WHICH PROJECT IS TO BE BUILT. "NEW": MANUFACTURED WITHIN THE LAST TWO-YEARS AND NEVER USED.
- "EQUAL", "ACCEPTABLE", "EQUIVALENT": ACCEPTABLE FOR USE ON THE PROJECT, AS DETERMINED BY THE
- ENGINEER, BASED UPON DOCUMENTS PRESENTED FOR SUCH DETERMINATION. "INDICATED": REQUIREMENTS EXPRESSED BY GRAPHIC REPRESENTATIONS OR IN WRITTEN FORM ON DRAWINGS, IN SPECIFICATIONS, AND IN OTHER CONTRACT DOCUMENTS. OTHER TERMS INCLUDING "SHOWN," "NOTED," "SCHEDULED," AND "SPECIFIED" HAVE THE SAME MEANING AS "INDICATED."

C. <u>SCOPE</u>

WORK UNDER THE ELECTRICAL CONTRACT SHALL INCLUDE LABOR, MATERIALS, EQUIPMENT, AND ADMINISTRATIVE TASKS REQUIRED TO COMPLETE AND MAKE OPERABLE THE ELECTRICAL WORK SHOWN ON THE DRAWINGS AND SPECIFIED HEREIN.

D. GENERAL REQUIREMENTS

AFTER CAREFULLY STUDYING THE DRAWINGS AND SPECIFICATIONS, AND BEFORE SUBMITTING THE PROPOSAL, EACH BIDDER SHALL VISIT THE SITE TO ASCERTAIN CONDITIONS OF THE SITE, AND THE NATURE AND EXACT QUANTITY OF WORK TO BE PERFORMED: NO EXTRA COMPENSATION WILL BE AWARDED IF THE CONTRACTOR FAILS TO NOTIFY THE OWNER, IN WRITING, OF ANY DISCREPANCIES THAT HE MAY HAVE NOTICED BETWEEN THE EXISTING CONDITIONS AND THE DRAWINGS AND SPECIFICATIONS.

THE CONTRACTOR SHALL VERIFY ALL MEASUREMENTS OF HIS OWN, OR OTHERS, AT THE SITE, AND SHALL BE RESPONSIBLE FOR CORRECTNESS OF SAME AS RELATED TO HIS WORK.

OPENINGS AROUND ELECTRICAL PENETRATIONS THROUGH FIRE RESISTANCE RATED WALLS. PARTITIONS, FLOORS, OR CEILINGS SHALL BE FIRE STOPPED USING APPROVED METHODS. SEALANT SHALL BE RATED FOR 3-HOURS.

SLEEVE-SEAL SYSTEMS SHALL BE MODULAR SEALING DEVICE TYPE. DESIGNED FOR FIELD ASSEMBLY TO FILL ANNULAR SPACE BETWEEN SLEEVE AND RACEWAY OR CABLE. SEALING ELEMENTS SHALL BE EPDM RUBBER INTERLOCKING LINKS SHAPED TO FIT THE SURFACE AND PIPE. INCLUDE TYPE AND NUMBER REQUIRED FOR PIPE MATERIAL AND SIZE OF PIPE. PRESSURE PLATES SHALL BE STAINLESS STEEL WITH CONNECTING BOLTS/NUTS OF STAINLESS STEEL. LENGTH AS REQUIRED TO SECURE PRESSURE PLATES TO SEALING ELEMENTS.

PROVIDE DANGER LABELING AT ALL EQUIPMENT AND JUNCTION/PULL BOXES PER CODE.

ALL PANELBOARD COVERS SHALL BE REPLACED AT THE COMPLETION OF EACH DAY'S WORK. MAINTAIN GROUND CONTINUITY THROUGHOUT ALL SYSTEMS.

PRIOR TO ANY CHIPPING, CHASING, OR CHOPPING BEING PERFORMED, THE CONTRACTOR SHALL FIELD INVESTIGATE CONDITIONS AND COORDINATE WITH ALL APPROPRIATE TRADES TO ENSURE THAT WORK WILL BE IN HARMONY WITH OTHER WORK AND NOT AFFECT ANY EXISTING BUILDING SYSTEMS.

<u>CLEANING</u>

REMOVE CONSTRUCTION DEBRIS RESULTING FROM THIS WORK. CLEAN EQUIPMENT AND SYSTEMS FOLLOWING THE DETAILED PROCEDURES SPECIFIED HEREIN, OR AS DICTATED BY OWNER AT SITE.

EXCESS ELECTRICAL MATERIALS AND WASTE SHALL BE REMOVED FROM THE SITE DURING REGULAR BUSINESS HOURS AND SHALL BE TAKEN OFF-SITE NO LATER THAN THE START OF THE NEXT BUSINESS DAY. NO DEBRIS SHALL BE ALLOWED TO ACCUMULATE ON THE SITE. THE CONSTRUCTION SITE SHALL BE SWEPT CLEAN EACH DAY AND NO DUST OR DEBRIS SHALL BE PERMITTED TO ENTER THE AREA DRAINS.

ALL EXCESS ELECTRICAL MATERIALS AND WASTE SHALL BE TAKEN FROM THE SITE AND DISPOSED OF IN ACCORDANCE WITH APPLICABLE LAWS AND ENVIRONMENTAL REGULATIONS. IF ANY EQUIPMENT IS REQUIRED TO BE TURNED OVER TO THE OWNER SHALL BE PLACED IN A MUTUALLY ACCEPTABLE LOCATION (COORDINATE LOCATION AND EQUIPMENT WITH OWNER).

E. <u>PERMITS, FEES AND INSPECTIONS</u>

THE ELECTRICAL CONTRACTOR SHALL:

- GIVE ALL NECESSARY NOTICES.
- 2. ARRANGE WITH LOCAL AND STATE AUTHORITIES AND UTILITY COMPANIES FOR PERMITS AND SERVICE
- CONNECTIONS, VERIFYING LOCATIONS AND ARRANGEMENT. 3. SHALL INCLUDE IN HIS BID THE COST OF REQUIRED GOVERNMENT AND STATE SALES TAXES AND ALL
- APPLICABLE FEES INCLUDING INSPECTIONS. 4. THE CONTRACTOR SHALL FILE ALL DRAWINGS, COMPLETE ALL DOCUMENTS AND OBTAIN ALL NECESSARY
- APPROVALS FROM THE PROPER AUTHORITY OR AGENCY HAVING JURISDICTION. 5. SEE THAT ALL REQUIRED INSPECTIONS AND TESTS ARE MADE, AND OBTAIN ALL REQUIRED CERTIFICATES OF INSPECTION COVERING HIS WORK.

F. <u>SUBMITTALS</u>

SHOP DRAWINGS SUBMITTALS SHALL CONSIST OF ELECTRONIC FILES IN PDF FORMAT, OR AS SPECIFIED ELSEWHERE WITH IN THESE DOCUMENTS. SUBMIT SHOP DRAWINGS OF, BUT NOT LIMITED TO, THE FOLLOWING:

- CONDUIT AND CONDUCTORS
- SAFETY SWITCHES, DISCONNECTS, AND FUSES CIRCUIT BREAKERS AND ENCLOSURES
- 4. LIGHTING FIXTURES AND LAMPS

J. MAINTENANCE OF EXISTING FACILITIES AND CONDUCT OF WORK

THIS FACILITY WILL BE OCCUPIED AND IN OPERATION DURING THE PROGRESS OF THE WORK: WHEN NECESSARY TO TEMPORARILY HALT BUILDING EGRESS OR FLOW OF PERSONNEL TRAFFIC. CONFER WITH THE OWNER AND ARRANGE THE PERIOD OF INTERRUPTION FOR A TIME MUTUALLY AGREED UPON; IT IS REQUIRED THAT THE WORK INDICATED AND/OR SPECIFIED SHALL BE CARRIED OUT WITH A MINIMUM OF INTERFERENCE TO THE ESTABLISHED ROUTINE OF THE OCCUPANTS.

THE CONTRACTOR SHALL BE COMPLETELY RESPONSIBLE FOR ALL COORDINATION OF HIS WORK WITH OTHER TRADES IN ORDER THAT ALL WORK MAY PROCEED WITH A MINIMUM OF DELAY AND INTERFERENCE. THE WORK SHALL BE CAREFULLY LAID OUT IN ADVANCE TO AVOID UNNECESSARY CUTTING, CHANNELING, CHASING OR DRILLING OF FLOORS. WALLS. PARTITIONS. CEILINGS. OR OTHER SURFACES: WHERE SUCH WORK IS NECESSARY. THE WORK SHALL BE PATCHED AND/OR REPAIRED IN AN APPROVED MANNER BY SKILLED MECHANICS AT NO ADDITIONAL COST TO THE OWNER.

NO WORK SHALL BE LEFT INCOMPLETE NOR ANY HAZARDOUS SITUATIONS CREATED WHICH WILL AFFECT THE LIFE OR SAFETY OF THE PUBLIC AND/OR BUILDING OCCUPANTS; AT NO TIME SHALL THE WORK INTERFERE WITH OR CUTOFF ANY OF THE EXISTING SERVICES WITHOUT THE OWNER'S WRITTEN PERMISSION.

WHEN NECESSARY TO TEMPORARILY DISCONNECT ANY EXISTING BUILDING UTILITIES AND SERVICE SYSTEMS. INCLUDING FEEDER OR BRANCH CIRCUIT SUPPLYING EXISTING FACILITIES, CONFER WITH THE OWNER AND ARRANGE THE PERIOD OF INTERRUPTION FOR A MUTUALLY AGREED UPON TIME.

MAINTAIN EXISTING ELECTRICAL SERVICES IN THE BUILDING AREAS NOT AFFECTED BY THE ALTERATIONS DURING THE PROGRESS OF THE WORK INCLUDING PROVIDING TEMPORARY JUMPERS, CONDUITS, CAPS, PROTECTIVE DEVICES, CONNECTIONS AND EQUIPMENT REQUIRED.

K. QUALITY, WORKMANSHIP, MATERIALS AND SAFETY

PROVIDE LABOR, MATERIALS, APPARATUS, AND APPLIANCES ESSENTIAL TO THE COMPLETE FUNCTIONING OF THE SYSTEMS DESCRIBED OR INDICATED HEREIN. OR WHICH MAY BE REASONABLY IMPLIED AS ESSENTIAL WHETHER MENTIONED IN THE CONTRACT DOCUMENTS OR NOT. ALL MATERIALS AND EQUIPMENT SHALL BE NEW AND LISTED FOR THE DESCRIBED APPLICATION.

WORK SHALL BE FIRST-CLASS IN EVERY RESPECT AND SHALL BE NEATLY PERFORMED IN A PRACTICAL AND WORKMANLIKE MANNER BY PROFICIENT ELECTRICIANS SKILLED IN THE WORK THEY ARE TO DO, USING THE BEST PRACTICES OF THEIR TRADE, AND UNDER CONTINUOUS AND COMPETENT SUPERVISION.

THE WORK SHALL BE WELL ORGANIZED IN OPERATION, AND CARRIED OUT EFFICIENTLY WITHOUT DELAYS WHICH MAY IMPEDE PROGRESS OR THE QUALITY OF THE WORK OF OTHER TRADES AND THE JOB AS A WHOLE.

MATERIAL AND EQUIPMENT PROVIDED SHALL BE NEW AND APPROVED FOR THE APPLICATION AND SHALL CONFORM WITH THE SPECIFIED CODES AND STANDARDS; DEFECTIVE OR DAMAGED MATERIALS SHALL BE REPLACED OR REPAIRED IN A MANNER SATISFACTORY TO THE OWNER.

ELECTRICAL MATERIAL AND METHODS SHALL BE UL OR ETL LISTED AND FM APPROVED FOR THEIR INTENDED USE.

TESTS, INSPECTION AND APPROVAL

INSPECT EQUIPMENT, COMPONENTS AND MATERIALS INSTALLED OR CONNECTED UNDER THIS CONTRACT TO ENSURE:

- COMPONENTS ARE IN PLACE ALIGNED AND SECURE
- PROPER INTERNAL CONNECTIONS

BEFORE ENERGIZING ANY FACTORY FABRICATED EQUIPMENT, INSPECT EACH UNIT IN DETAIL; BOLTS AND CONNECTIONS SHALL BE TIGHT (TORQUE/TIGHTEN WHERE REQUIRED), COMPONENTS SHALL BE ALIGNED, AND THE EQUIPMENT SHALL BE IN SAFE, OPERATIONAL CONDITION.

THE COMPLETE ELECTRICAL SYSTEM SHALL BE FREE OF GROUNDS AND SHORT CIRCUITS AND SHALL OPERATE SATISFACTORILY UNDER FULL LOAD CONDITIONS, WITHOUT EXCESSIVE HEATING AT ANY POINT IN THE SYSTEM.

N. <u>SERVICE MANUALS</u>

UPON COMPLETION OF THE WORK, FULLY INSTRUCT THE OWNER AS TO THE OPERATION AND MAINTENANCE OF MATERIAL, EQUIPMENT, AND SYSTEMS. PROVIDE (3) COMPLETE BOUND SETS OF INSTRUCTIONS FOR OPERATING AND MAINTAINING SYSTEMS AND EQUIPMENT.

O. <u>RECORD DRAWINGS</u>

MAINTAIN, AT THE JOB SITE, A SET OF ELECTRICAL DRAWINGS INDICATING ALL CHANGES IN LOCATION OF EQUIPMENT, PANELS, DEVICES AND CIRCUIT NUMBERS FROM THE ORIGINAL LAYOUT. PLAINLY MARK IN RED, ALL CHANGES ON THE DRAWINGS. AT THE COMPLETION OF THE PROJECT, PROVIDE A COMPLETE SET OF AS-BUILT REPRODUCIBLE DRAWINGS SHOWING ALL CHANGES AND TURN OVER TO THE OWNER.

<u>GUARANTEE</u>

FURNISH, IN WRITING, A COMPLETE GUARANTEE AGAINST DEFECTIVE MATERIALS AND IMPROPER WORKMANSHIP, SATISFACTORY TO OWNER, FOR PARTS, COMPONENTS, AND OPERATION FOR A PERIOD OF (1) YEAR FROM THE DATE OF ACCEPTANCE, BY THE OWNER, OF THE COMPLETE INSTALLATION.

GUARANTEE SHALL INCLUDE COMPLETE MAINTENANCE OF SYSTEMS, INCLUDING REPLACEMENT PARTS, LABOR AND MATERIALS TO MAINTAIN THE SYSTEMS IN PROPER OPERATING CONDITION FOR THE GUARANTEE PERIOD.

Q. <u>CUTTING AND PATCHING</u>

ALL CUTTING, DRILLING, ROUGH AND FINISH PATCHING REQUIRED FOR THE WORK SHALL BE PROVIDED BY THE ELECTRICAL CONTRACTOR.

CUTTING OF BEAMS, FLOORS OR WALLS FOR PIPING OR CONDUIT, SHALL BE DONE ONLY AS APPROVED BY THE

PROVIDE DRILLING AND PATCHING FOR EXPANSION BOLTS, HANGERS, AND OTHER SUPPORTS FOR PROPER AND SAFE INSTALLATION OF THE WORK.

PROVIDE UL LISTED ASSEMBLIES FOR FIRE STOPPING AND SEALING AROUND PENETRATIONS THROUGH RATED ASSEMBLIES; REFER TO ARCHITECTURAL SPECIFICATIONS.

PROVIDE COUNTER FLASHING, SLEEVES AND SEALS FOR FLOOR AND WALL PENETRATIONS.

26-0519 (16120) - LOW VOLTAGE POWER CONDUCTORS AND CABLES

A. <u>BUILDING WIRE</u>

HOMERUNS, FEEDERS AND BRANCH CIRCUITS NO. 8 AWG AND LARGER: COPPER, STRANDED CONDUCTOR, 600 VOLT INSULATION, XHHW-2, IN ACCORDANCE WITH NEMA WC5 AND NEMA WC3.

HOMERUNS, FEEDERS AND BRANCH CIRCUITS NO. 10 AWG AND SMALLER: COPPER CONDUCTOR, 600 VOLT

INSULATION, XHHW-2; SOLID CONDUCTOR IN ACCORDANCE WITH NEMA WC5.

CONTROL WIRING SHALL BE COPPER, STRANDED CONDUCTOR 600 VOLT INSULATION, THHN/THWN-2, IN SINGLE CONDUCTORS OR PREFERABLY MULTI-CONDUCTOR CABLES WHEREVER POSSIBLE. CABLES SHALL BE PROVIDED WITH AN OVERALL FLAME-RETARDANT EXTRUDED JACKET, RATED FOR PLENUM USE.

WIRING CONNECTIONS AND SPLICES

CONDUCTORS NO. 8 AWG AND SMALLER SHALL BE TWISTED AND MADE MECHANICALLY TIGHT, THEN SECURED WITH PIGTAIL CONNECTORS - SELF-INSULATING. WIRE NUT CONNECTORS. CRIMP TYPE CONNECTORS SHALL NOT BE USED. UTILIZE UL LISTED "SILICON FILLED" PIGTAIL CONNECTORS WHERE LOCATED IN WET ENVIRONMENTS. OUTDOORS, OR IN DATA PROCESSING/COMMUNICATION ROOM RAISED FLOOR CAVITIES.

SPLICE OR TAP STRANDED COPPER CONDUCTORS (NO. 6 AWG AND LARGER) WITH PRESSURE INDENT. HIGH CONDUCTIVITY. WROUGHT COPPER. COLOR-KEYED COMPRESSION TYPE CONNECTORS - BURNDY. NEPCO. T&B. OR O.Z. GEDNEY WITH COMPOSITION INSULATING COVERS.

C. <u>GENERAL WIRING METHODS</u>

PROVIDE CONDUCTORS OF CONTINUOUS LENGTH WITHOUT JOINT OR SPLICE.

NEATLY TRAIN AND LACE WIRING INSIDE BOXES AND POLES.

USE NO WIRE SMALLER THAN NO. 10 AWG FOR POWER AND LIGHTING CIRCUITS, AND NO SMALLER THAN NO. 12 AWG FOR CONTROL WIRING.

PROVIDE NEUTRAL CONDUCTOR OF THE SAME SIZE AS THE PHASE CONDUCTORS IT IS ASSOCIATED WITH. COMMON NEUTRALS SHALL NOT BE USED FOR BRANCH CIRCUITS.

HOMERUNS AND BRANCH CIRCUIT CONDUCTOR SIZE SHALL BE AS INDICATED ON PLANS.

PROVIDE APPROPRIATELY SIZED LUGS AND TERMINATIONS AT ALL EQUIPMENT. DO NOT REDUCE WIRE SIZE AT EQUIPMENT LUGS.

WIRING INSTALLATIONS IN RACEWAY

PULL ALL CONDUCTORS INTO A RACEWAY AT THE SAME TIME. USE UL LISTED WIRE PULLING LUBRICANT. DO NOT EXCEED MANUFACTURER'S RECOMMENDED TENSION.

COMPLETELY AND THOROUGHLY SWAB RACEWAY SYSTEM BEFORE INSTALLING CONDUCTORS.

DO NOT INSTALL CONDUCTORS WHICH HAVE BEEN REMOVED FROM A RACEWAY. WIRE PREVIOUSLY PULLED INTO CONDUIT IS CONSIDERED USED AND SHALL NOT BE RE-PULLED.

INSTALL XHHW-2 CONDUCTORS IN RACEWAY FOR SERVICE ENTRANCE CONDUCTORS, AND UNDERGROUND FEEDERS

INSTALL THHN/THWN-2 CONDUCTORS IN RACEWAYS FOR ABOVE-GRADE FEEDERS AND BRANCH CIRCUITS.

PROVIDE HOMERUN AND FEEDER CONDUCTORS OF CONTINUOUS LENGTH WITHOUT JOINT OR SPLICE FROM OVERCURRENT DEVICE TO FIRST LIGHT POLE.

<u>26-0526 (16060) - GROUNDING AND BONDING</u>

PROVIDE GROUNDING SYSTEMS, INCLUDING POWER SYSTEM GROUNDING, ELECTRICAL EQUIPMENT AND RACEWAY GROUNDING AND BONDING. STRUCTURAL STEEL GROUNDING. AND MISCELLANEOUS SYSTEM GROUNDING.

BUILDING EQUIPMENT GROUND:

- 1. PROVIDE A SEPARATE, INSULATED EQUIPMENT GROUNDING CONDUCTOR IN ALL FEEDERS AND BRANCH CIRCUITS. TERMINATE EACH END ON A GROUNDING LUG, BUS, OR BUSHING. DO NOT USE CONDUIT AS GROUNDING CONDUCTOR.
- 2. PROVIDE OZ GEDNEY TYPE 'BJ' BONDING JUMPER AT ALL EXPANSION JOINTS, POINTS OF ELECTRICAL DISCONTINUITY OR CONNECTIONS IN CONDUIT WHERE FIRM MECHANICAL BOND IS NOT POSSIBLE, SUCH AS FLEXIBLE CONNECTIONS, INSULATION COUPLINGS, ETC.
- 3. BOND EVERY ITEM OF EQUIPMENT SERVED BY THE ELECTRICAL SYSTEM TO THE BUILDING EQUIPMENT GROUND SYSTEM. THIS INCLUDES NEW SWITCHBOARDS, PANELBOARDS, DISCONNECT SWITCHES, RECEPTACLES. CONTROLS, FANS, AIR HANDLING UNITS, PUMPS AND FLEXIBLE DUCT CONNECTIONS.

PROVIDE SUPPLEMENTARY GROUND BONDING WHERE METALLIC CONDUITS TERMINATE AT METAL CLAD EQUIPMENT (OR AT THE METAL PULL BOX OF EQUIPMENT) FOR WHICH A GROUND BUS IS SPECIFIED. ACCOMPLISH THIS BY EQUIPPING THE CONDUITS WITH A BUSHING OF THE GROUNDING TYPE CONNECTED INDIVIDUALLY TO GROUND BUS.

ALL GROUND WIRES SHALL BE SUITABLY PROTECTED FROM MECHANICAL INJURY.

BARE COPPER CONDUCTORS:

- SOLID CONDUCTOR: ASTM B 3.
- STRANDED CONDUCTORS: ASTM B 8.
- TINNED CONDUCTORS: ASTM B 33. 4. BONDING CABLE: 28 KCMIL, 14 STRANDS OF NO. 17 AWG CONDUCTOR, 1/4 INCH (6 MM) IN DIAMETER.
- BONDING CONDUCTOR: NO. 4 OR NO. 6 AWG. STRANDED CONDUCTOR. 6. BONDING JUMPER AND TINNED BONDING JUMPER: COPPER TAPE AND TINNED—COPPER TAPE, BRAIDED
- CONDUCTORS TERMINATED WITH COPPER FERRULES; 1-5/8 INCHES (41 MM) WIDE AND 1/16 INCH (1.6 MM) GROUNDING BUS SHALL BE PRE-DRILLED RECTANGULAR BARS ON ANNEALED COPPER, 1/4 BY 8 INCHES (6.3 BY

200MM) IN CROSS SECTION MINIMUM, WITH 9/32 INCH (7.14MM) HOLES SPACED 1-1/8 INCHES (28MM) APART.

STAND-OFF INSULATORS FOR MOUNTING SHALL COMPLY WITH UL 891 FOR USE IN SWITCHBOARDS, 600V AND SHALL BE LEXAN OR PVC. INSTALL IN ELECTRICAL EQUIPMENT ROOMS, ROOMS HOUSING SERVICE ENTRANCE EQUIPMENT. AND ELSEWHERE AS INDICATED. CONNECTORS SHALL BE LISTED AND LABELED BY AN NRTL ACCEPTABLE TO AUTHORITIES HAVING JURISDICTION FOR

APPLICATIONS IN WHICH USED AND FOR SPECIFIC TYPES, SIZES, AND COMBINATIONS OF CONDUCTORS AND OTHER

ITEMS CONNECTED. WELDED CONNECTORS: EXOTHERMIC-WELDING KITS OF TYPES RECOMMENDED BY KIT MANUFACTURER FOR

MATERIALS BEING JOINED AND INSTALLATION CONDITIONS.

GROUND RODS: COPPER-CLAD STEEL; 3/4 INCH BY 10 FEET (19 MM BY 3 M).

26-0533 (16130/16132) - RACEWAY AND BOXES

A. PULL AND JUNCTION BOXES

PROVIDE GALVANIZED SHEET METAL BOXES SHALL BE 4-11/16 INCH SQUARE OR LARGER CONFORMING TO NEMA

PULL BOXES AND JUNCTION BOXES SHALL BE SIZED SO THAT THE MINIMUM BENDING RADIUS CRITERIA SPECIFIED FOR THE WIRES AND CABLE ARE MAINTAINED.

INCLUDE ALL REQUIRED JUNCTION/PULL BOXES REGARDLESS OF INDICATIONS ON THE DRAWINGS (WHICH DUE TO SYMBOLIC METHODS OF NOTATION, MAY NOT SHOW ALL THAT ARE REQUIRED.) PROVIDE PULL OR JUNCTION BOXES IN ACCESSIBLE LOCATIONS WHERE SHOWN, AT LEAST EVERY 150-FEET IN

STRAIGHT RUNS. AS REQUIRED BY CODE. OR AS NEEDED FOR PROPER INSTALLATION OF WIRING AND JUNCTIONS. SET BOXES INSTALLED IN CONCEALED LOCATIONS FLUSH WITH THE FINISH SURFACES, AND PROVIDE WITH THE PROPER TYPE EXTENSION RINGS AND/OR COVERS WHERE REQUIRED.

ALL EQUIPMENT, DEVICE BOXES, JUNCTION BOXES, PULL BOXES AND OUTLET BOXES SHALL BE INSTALLED TO ALLOW ACCESS TO THE BOX.

IDENTIFY ALL JUNCTION BOXES BY PANEL AND CIRCUIT NUMBERS ON COVER WITH LEGIBLE PERMANENT INK BOXES AND ENCLOSURES INSTALLED ON CONCRETE SURFACES SHALL BE PROVIDED WITH 1/4 INCH AIR GAP

CONDUIT MATERIALS

PROVIDE RIGID GALVANIZED STEEL CONDUIT (RGS) AND FITTINGS IN ACCORDANCE WITH ANSI C80.1; HOT DIP GALVANIZED UNLESS OTHERWISE SPECIFIED.

PROVIDE ELECTRICAL METALLIC TUBING (EMT) AND FITTINGS IN ACCORDANCE WITH ANSI C80. 3: HOT-DIPPED GALVANIZED TUBING UNLESS OTHERWISE SPECIFIED.

RIGID NON-METALLIC CONDUIT (RNC) SHALL BE POLYVINYL CHLORIDE (PVC) SCHEDULE 40, UNLESS OTHERWISE

THREADED FITTINGS SHALL BE USED WITH RGS CONDUIT. STEEL SET SCREW OR STEEL COMPRESSION FITTINGS SHALL BE USED WITH EMT.

C. <u>CONDUIT SIZING</u>, ARRANGEMENT AND SUPPORT

MINIMUM SIZE OF CONDUIT SHALL BE 3/4-INCH.

CONDUIT SIZES INDICATED ON THE DRAWINGS ARE MINIMUM BASED ON XHHW-2, COPPER WIRE AND LARGER SIZES MAY BE USED FOR CONVENIENCE OF WIRE PULLING.

CONCEAL CONDUIT IN CEILING AND WALLS IN ALL FINISHED AREAS OF THE BUILDING. IN UNFINISHED AREAS

WITHOUT CEILINGS, CONDUIT MAY BE RUN EXPOSED OVERHEAD.

INSTALL ALL CONDUIT, INCLUDING CONDUIT ABOVE ACCESSIBLE CEILING, PARALLEL OR PERPENDICULAR TO WALLS AND ADJACENT PIPING.

MAINTAIN MINIMUM 6-INCH CLEARANCE BETWEEN CONDUIT AND PIPING. MAINTAIN 12-INCH CLEARANCE BETWEEN CONDUIT AND HEAT SOURCES SUCH AS FLUES, STEAM PIPES, HOT WATER PIPES, AND HEATING APPLIANCES. WHERE CROSSINGS ARE UNAVOIDABLE, CONDUIT SHALL BE KEPT AT LEAST 1-INCH FROM THE INSULATED COVERING OF THE PIPE AND CROSS PERPENDICULAR.

ROUTE CONDUIT TO ALLOW FOR EQUIPMENT ACCESS AND MAINTENANCE.

ARRANGE CONDUIT SUPPORTS TO PREVENT DISTORTION OF ALIGNMENT BY WIRE PULLING OPERATIONS. FASTEN CONDUIT SECURELY TO BUILDING STRUCTURE USING CLAMPS, HANGERS AND THREADED ROD.

THE ROUTING OF CONDUITS INDICATED ON THE DRAWINGS IS DIAGRAMMATIC: BEFORE INSTALLING ANY WORK. EXAMINE THE WORKING LAYOUTS AND SHOP DRAWINGS OF THE OTHER TRADES TO DETERMINE THE EXACT LOCATIONS AND CLEARANCE.

FOR ALL SIZES OF CONDUIT LARGER THEN 1-1/2 INCHES, USE STANDARD MANUFACTURED ELBOWS. IN SMALLER SIZES. FIELD BENDS WILL BE PERMITTED INSTEAD OF USING MANUFACTURED ELBOWS BUT CARE MUST BE TAKEN NOT TO DAMAGE THE CONDUIT. THE RADIUS OF THE INNER CURVE OF ANY BEND SHALL NOT BE ANY LESS THAN THAT PERMITTED BY CODE.

CONDUIT SHALL BE SECURELY FASTENED IN PLACE. HANGERS, SUPPORTS, OR FASTENINGS SHALL BE PROVIDED AT EACH ELBOW AND AT EACH END OF STRAIGHT CONDUIT RUN TERMINATED AT A BOX OR CABINET. WHERE RISER CONDUITS PIERCE FLOOR SLABS. THEY SHALL REST ON EACH FLOOR WITH APPROVED BEAM CLAMPS. PIPE STRAPS OR HEAVY IRON TIES WIRED TO THE STRUCTURAL MEMBERS SUPPORTING EQUIPMENT. SIZE AND TYPE OF ANCHOR SHALL BE BASED ON THE COMBINED WEIGHTS OF CONDUIT, HANGER AND CABLES. ALL HANGERS AND RODS SHALL BE PAINTED WITH ONE COAT OF ENAMEL.

INSTALL CONDUIT EXPANSION FITTINGS IN EACH CONDUIT RUN WHEREVER IT CROSSES AN EXPANSION JOINT AND WHEREVER THE CONDUIT LENGTH EXCEEDS 200-FEET.

CONDUIT/BOX APPLICATION INDOORS

UTILITY ROOMS, ETC.

26-0553 (16075) - IDENTIFICATION

ALL SYSTEMS

- EXPOSED AREAS NOT SUBJECT TO PHYSICAL DAMAGE: EMT. 2. EXPOSED AREAS SUBJECT TO PHYSICAL DAMAGE: RGS BELOW 48 INCHES AND EMT 48 INCHES ABOVE FINISHED FLOOR. AREAS SUBJECT TO PHYSICAL DAMAGE INCLUDE, BUT ARE NOT LIMITED TO MECHANICAL AND ELECTRICAL ROOMS, RECEIVING AREA, MAINTENANCE SHOP, BOILER ROOM, SPRINKLER ROOM, AND LIKE
- 3. AREAS SUBJECT TO MOISTURE, CORROSIVE AGENTS, PHYSICAL ABUSE, IN UNCONDITIONED SPACES, OR CONDUIT SIZES GREATER THAN 4 INCH: RGS.
- 4. DO NOT USE ELECTRICAL METALLIC TUBING IN AREAS SUBJECT TO MOISTURE, CORROSIVE AGENTS, OR PHYSICAL ABUSE.
- 5. CONCEALED IN CEILINGS AND WALLS: EMT. 6. CAST IN CONCRETE OR BELOW CONCRETE SLABS: RNC - SCHEDULE 40 PVC. EXCEPTION, EXPOSED CONDUIT
- ENTERING/EXITING THE CONCRETE SHALL BE RGS. 7. CONNECTION TO VIBRATING EQUIPMENT: IN AREAS SUBJECT TO MOISTURE, HIGH HUMIDITY, OR CORROSIVE
- AGENTS, USE LIQUID-TIGHT FLEXIBLE METAL STEEL CONDUIT (LFMC).

8. PLENUM SPACES: WIRING METHODS IN PLENUM SPACES SHALL CONFORM TO THE REQUIREMENTS OF NEC SECTION 300-22. ALL CONDUITS SHALL BE METAL.

PROVIDE WIRE AND CABLE MARKERS (SPLIT SLEEVE OR TUBING TYPE) ON ALL CONDUCTORS. PROVIDE WIRE MARKERS ON EACH CONDUCTOR IN SPLICE BOXES. PULL BOXES. AND AT FIRST LOAD CONNECTION ON HOMERUN. IDENTIFY WITH BRANCH CIRCUIT OR FEEDER NUMBER FOR POWER AND LIGHTING CIRCUITS. AND WITH CONTROL WIRE NUMBER AS INDICATED ON EQUIPMENT MANUFACTURERS SHOP DRAWING FOR CONTROL WIRING.

UNDERGROUND-LINE WARNING TAPE: DETECTABLE THREE-LAYER LAMINATE, CONSISTING OF A PRINTED PIGMENTED POLYOLEFIN FILM, A SOLID ALUMINUM-FOIL CORE, AND A CLEAR PROTECTIVE FILM THAT ALLOWS INSPECTION OF THE CONTINUITY OF THE CONDUCTIVE CORE, BRIGHT COLORED, CONTINUOUS PRINTED ON ONE SIDE WITH THE INSCRIPTION OF THE UTILITY, COMPOUNDED FOR DIRECT BURIAL SERVICE. WIDTH SHALL BE 3 INCHES (75 MM). OVERALL THICKNESS SHALL BE 5 MILS (0.125 MM), FOIL CORE THICKNESS SHALL BE 0.35 MILS (0.00889 MM WEIGHT SHALL BE 28 LB/1000 SQ. FT. (13.7 KG/100 SQ. M), AND TENSILE SHALL BE ACCORDING TO ASTM D 882: 70 LBF (311.3 N) AND 4600 PSI (31.7 MPA). PRINTING ON TAPE SHALL BE PERMANENT AND SHALL NOT BE DAMAGED BY BURIL OPERATIONS. TAPE MATERIAL AND INK SHALL BE CHEMICALLY INERT AND NOT SUBJECT TO DEGRADATION WHEN EXPOSED TO ACIDS. ALKALIS. AND OTHER DESTRUCTIVE SUBSTANCES COMMONLY FOUND IN

COLOR CODING SHALL BE BUILDING STANDARD. WHERE NO BUILDING STANDARD EXIST IS, FACTORY COLOR CODING

GREEN

GREEN/YELLOW STRIPE

SHALL BE AS FOLLOWS:		
208Y/120V, 3 PH	PHASE 'A': PHASE 'B': PHASE 'C':	BLACK RED BLUE
480Y/277V, 3 PH	PHASE 'A': PHASE 'B': PHASE 'C':	BROWN ORANGE YELLOW

EQUIPMENT GROUND:

ISOLATED GROUND:

NEUTRAL:

SOILS. PROVIDE RED-COLORED TAPE FOR ELECTRIC LINES.

ARCHITECTURE ENGINEERING ENVIRONMENTAL LAND SURVEYING

355 Research Parkway Meriden, CT 06450 (203) 630-1406

(203) 630-2615 Fax

0

 $\overline{\Box}$

Surveyed Drawn Reviewed Scale

Project No.

Date


CAD File: EL2101902 Title LIGHTING

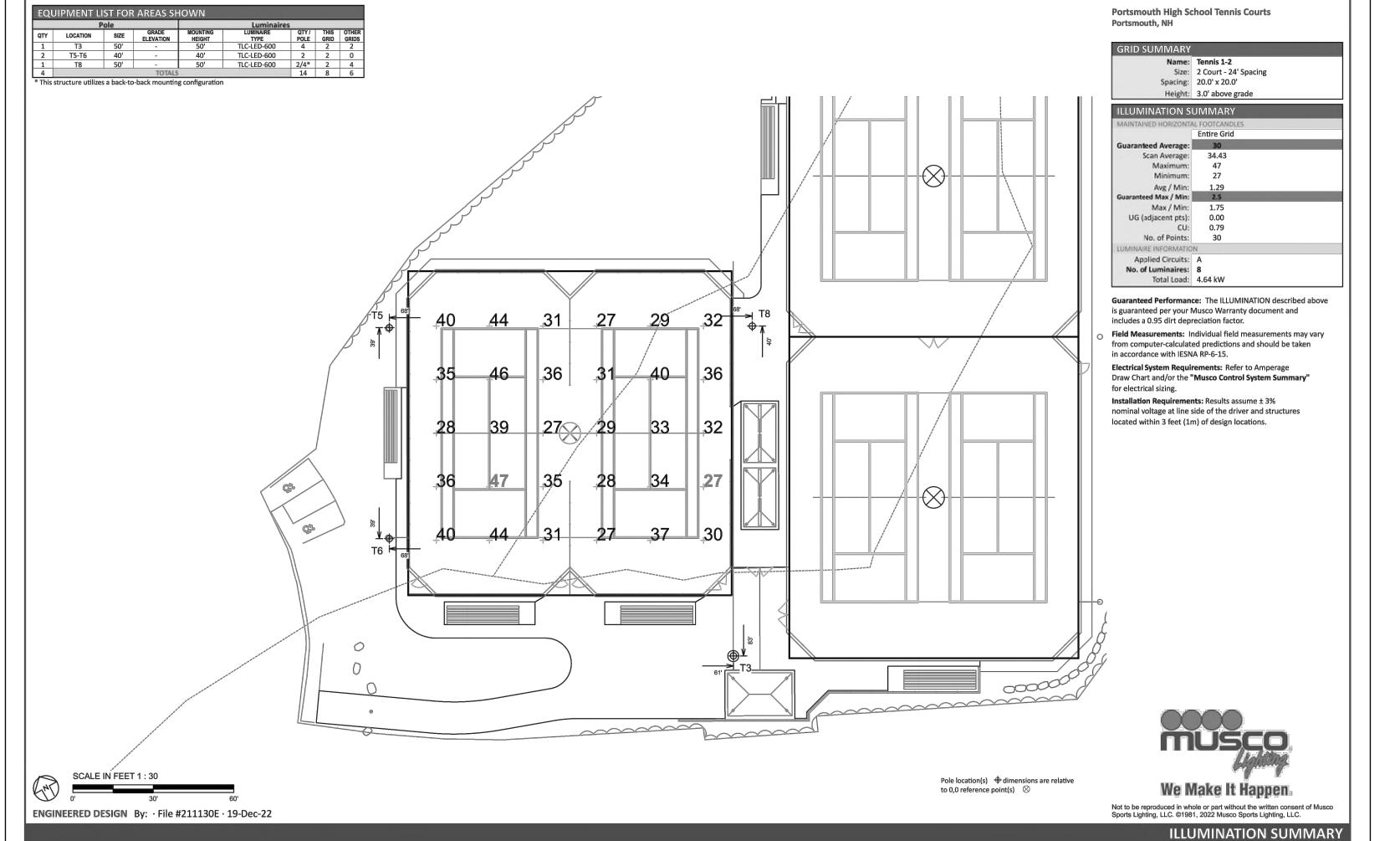
1"=20'-0'

10/12/2022

2101920

SPECS Sheet No.





Companies ARCHITECTURE **ENGINEERING**

ENVIRONMENTAL LAND SURVEYING

355 Research Parkway Meriden, CT 06450 (203) 630-1406 (203) 630-2615 Fax

TENNIS COURT RENOVATION
PORTSMOUTH HIGH SCHOOL
ANDREW JARVIS DR., PORTSMOUTH, NH 0380

Surveyed Drawn Reviewed

Scale Project No. Date

10/12/2022


CAD File: EL2101902

1"=20'-0" 2101920

Title MUSCO LIGHTING LAYOUT 1

Sheet No.

EL-03



Companies

ARCHITECTURE **ENGINEERING ENVIRONMENTAL** LAND SURVEYING

355 Research Parkway Meriden, CT 06450 (203) 630-1406 (203) 630-2615 Fax

TENNIS COURT RENOVATION
PORTSMOUTH HIGH SCHOOL
ANDREW JARVIS DR., PORTSMOUTH, NH 03801

Surveyed Drawn Reviewed Scale

Project No. Date

10/12/2022 CAD File:

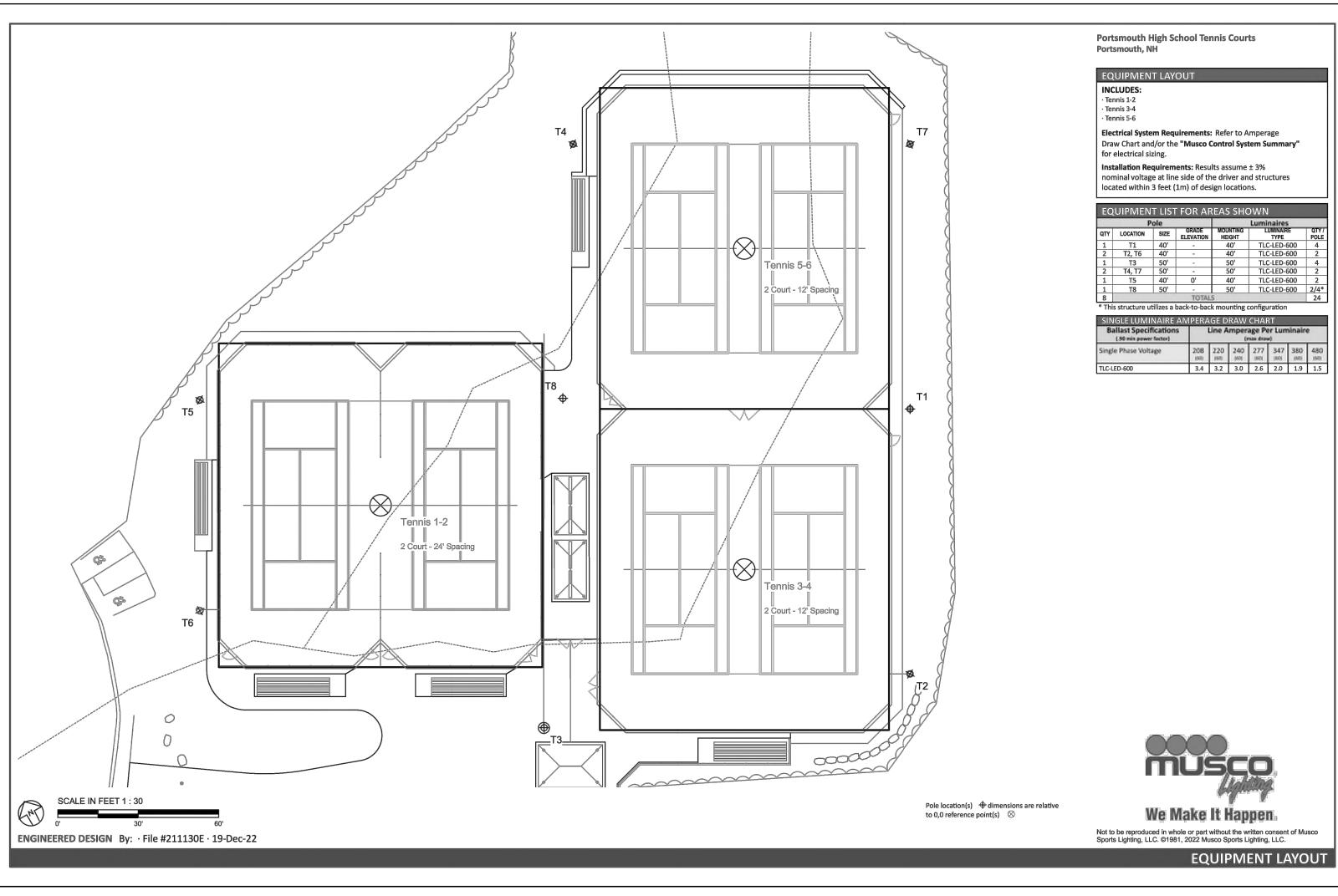
EL2101902 Title MUSCO

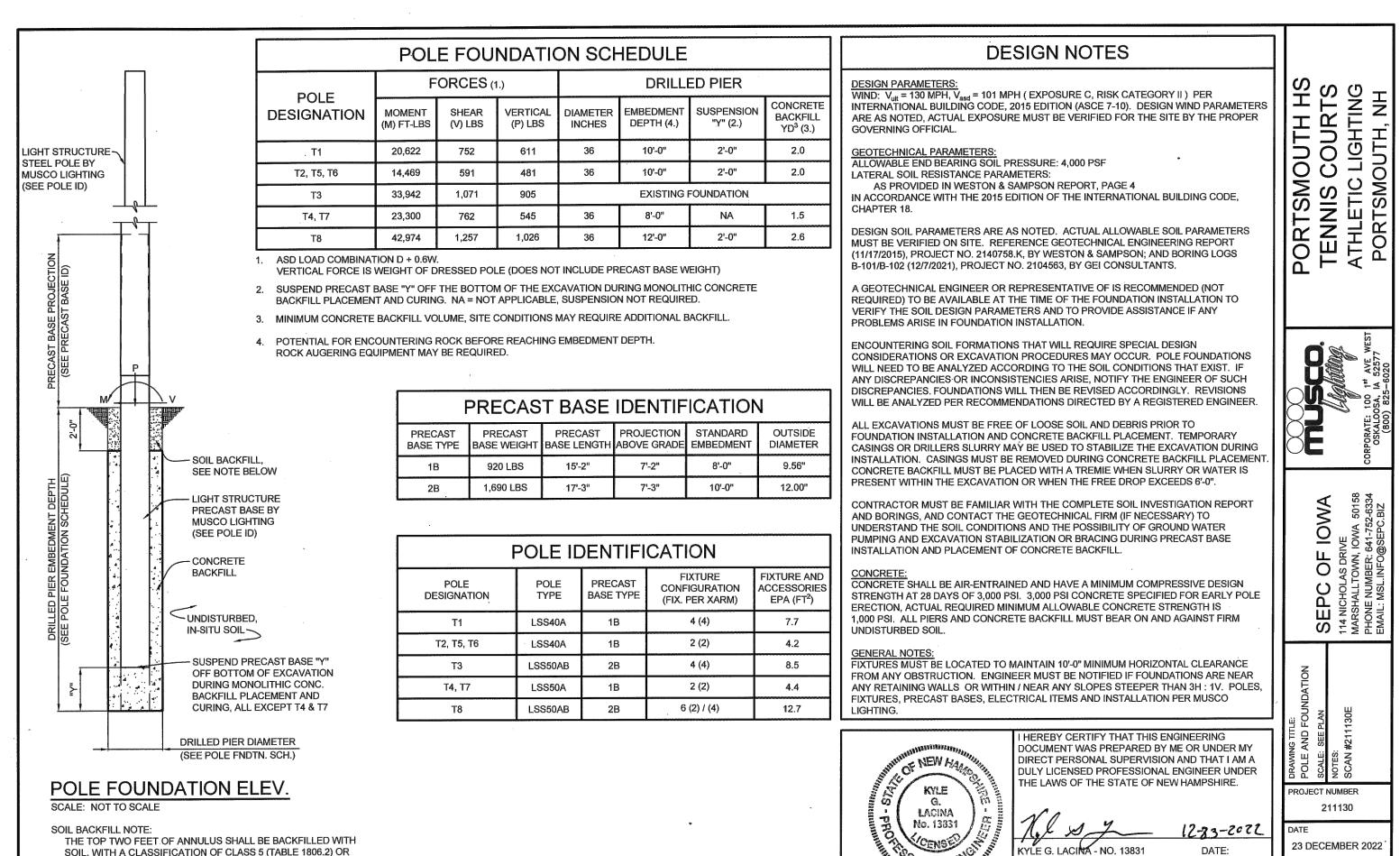
1"=20'-0" 2101920

LIGHTING LAYOUT 2

Sheet No.

EL-04





SEPC OF IOWA - 1427

LICENSE RENEWAL DATE: NOVEMBER 30, 2023

DRAWING NO. COVERED BY THIS SEAL: C1

RAWING NUMBER

ARCHITECTURE **ENGINEERING ENVIRONMENTAL** LAND SURVEYING

355 Research Parkway Meriden, CT 06450 (203) 630-1406 (203) 630-2615 Fax

0380 T RENOVATION
HIGH SCHOOL
R., PORTSMOUTH, NH (

Surveyed Drawn Reviewed Scale

Project No Date 10/12/2022

CAD File: EL2101902

1"=20'-0"

2101920

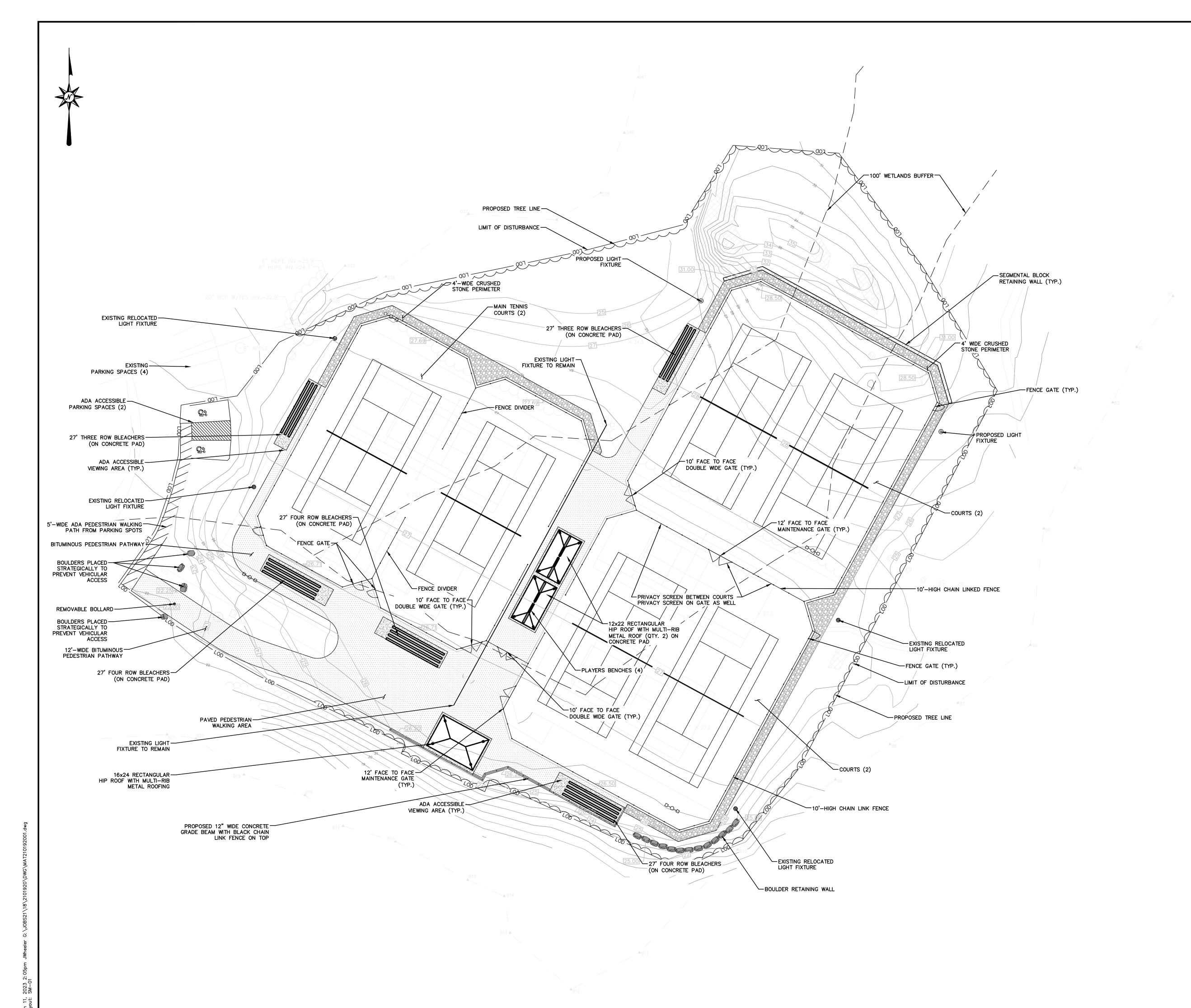
MUSCO LIGHTING LAYOUT 3

Sheet No.

BETTER. COMPACTION, 95% FOR COHESIVE SOIL AND 98%

FOR A COHESIONLESS SOIL BASED UPON STANDARD

PROCTOR TESTING (ASTM D698).



MATERIALS PLAN LEGEND

SYMBOL	NAME
	CHAIN LINK FENCE
LOD	LIMIT OF DISTURBANCE
	5' WIDE CRUSHED STONE PERIMETER
4	CONCRETE PAD
	BITUMINOUS PAVEMENT
	DOUBLE FENCE GATE
	SINGLE FENCE GATE
	21' THREE ROW BLEACHERS
	EXISTING RELOCATED LIGHT FIXTURE
0	PROPOSED LIGHT FIXTURE
- 	EXISTING LIGHT FIXTURE TO REMAIN
~~~~	PROPOSED TREE LINE
	ADA HANDICAP PARKING SPACE AISLE

GRAPHIC SCALE

SCALE IN FEET

20 10 0

T RENOVATION
HIGH SCHOOL
R., PORTSMOUTH, NH 03801 ANDF

Companies

ARCHITECTURE **ENGINEERING ENVIRONMENTAL** LAND SURVEYING

355 Research Parkway Meriden, CT 06450 (203) 630-1406 (203) 630-2615 Fax

Surveyed Drawn

Reviewed Scale Project No.

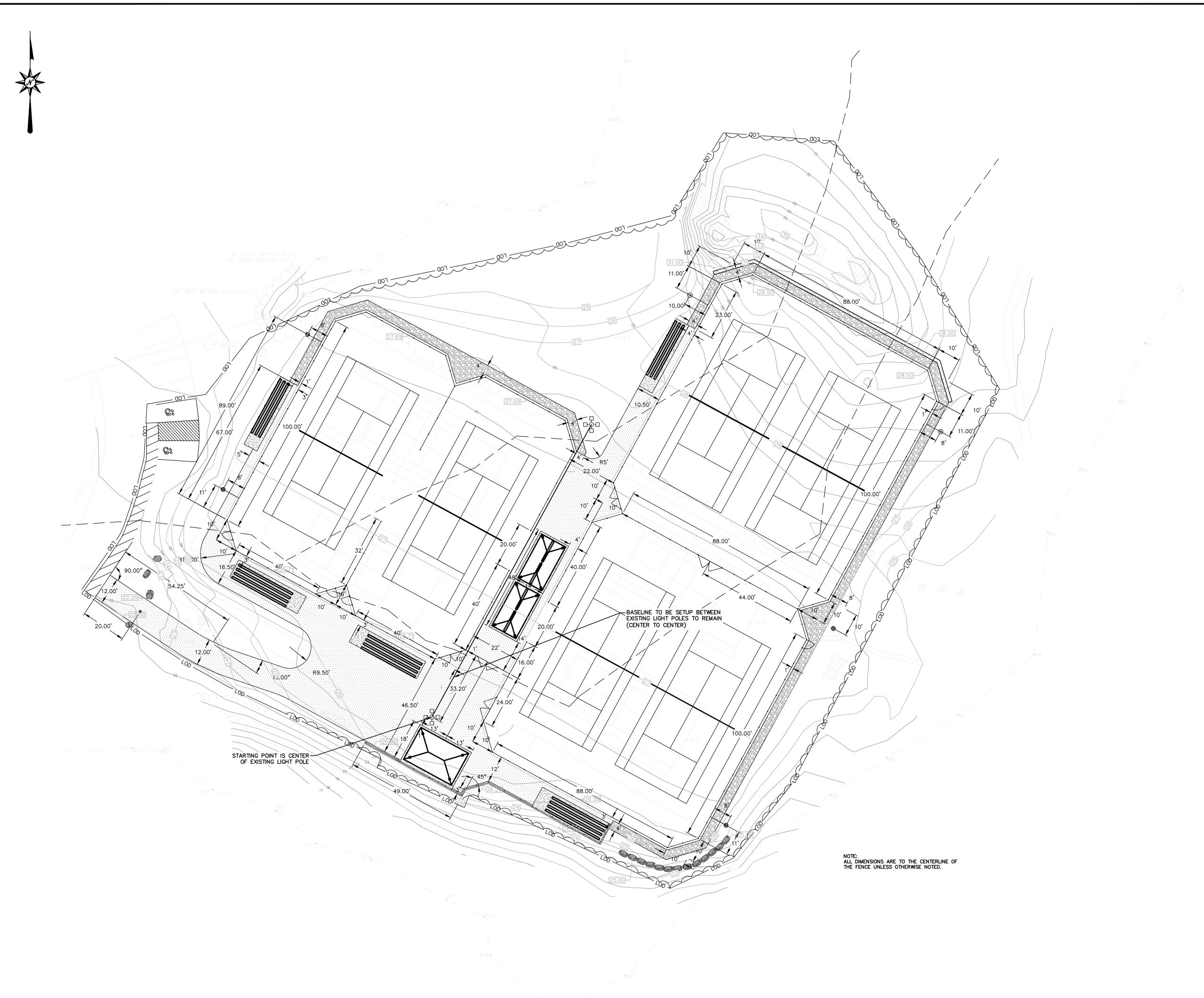
Date

1"=20'-0" 2101920 01/03/2023

CAD File:

Title

MATERIALS PLAN Sheet No.



### MATERIALS PLAN LEGEND

SYMBOL	NAME
	CHAIN LINK FENCE
LOD	LIMIT OF DISTURBANCE
	5' WIDE CRUSHED STONE PERIMETER
	CONCRETE PAD
	BITUMINOUS PAVEMENT
	DOUBLE FENCE GATE
	SINGLE FENCE GATE
	21' THREE ROW BLEACHERS
	EXISTING RELOCATED LIGHT FIXTURE
0	PROPOSED LIGHT FIXTURE
	EXISTING LIGHT FIXTURE TO REMAIN
~~~~	PROPOSED TREE LINE

SCALE IN FEET

Companies ARCHITECTURE ENGINEERING ENVIRONMENTAL LAND SURVEYING

355 Research Parkway Meriden, CT 06450 (203) 630-1406 (203) 630-2615 Fax

Surveyed Drawn

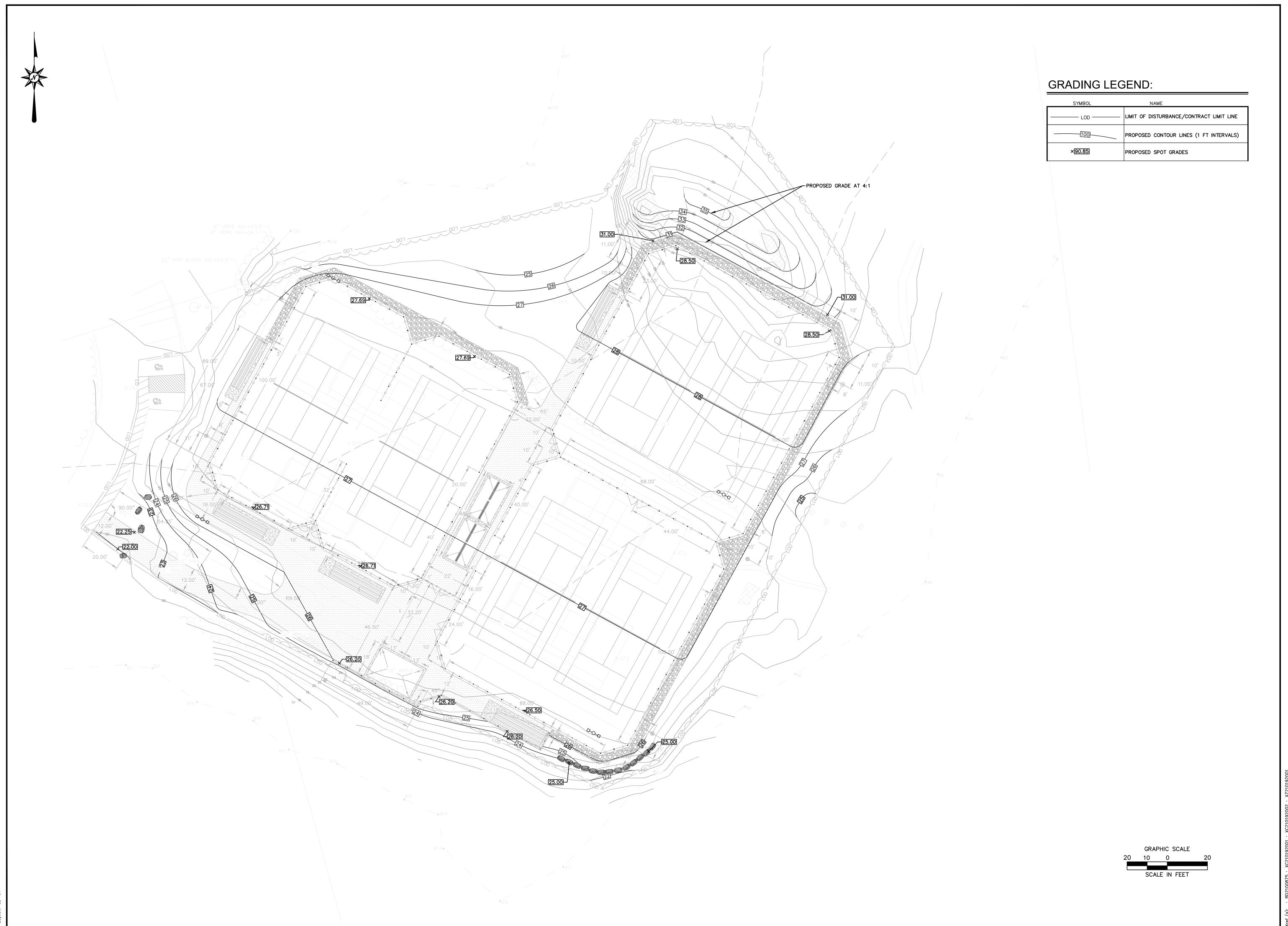
Reviewed Scale Project No.

1"=20'-0" 2101920

Date

CAD File:

SITE LAYOUT PLAN



Companies

ARCHITECTURE

ARCHITECTURE ENGINEERING ENVIRONMENTAL LAND SURVEYING

355 Research Parkway Meriden, CT 06450 (203) 630-1406 (203) 630-2615 Fax

> **JN** NH 03801

TENNIS COURT RENOVATION
PORTSMOUTH HIGH SCHOOL
50 ANDREW JARVIS DR., PORTSMOUTH, NH 03801

ate Desc.

No. Date

o Z urveyed dawn eviewed

Prawn Reviewed Scale Project No.

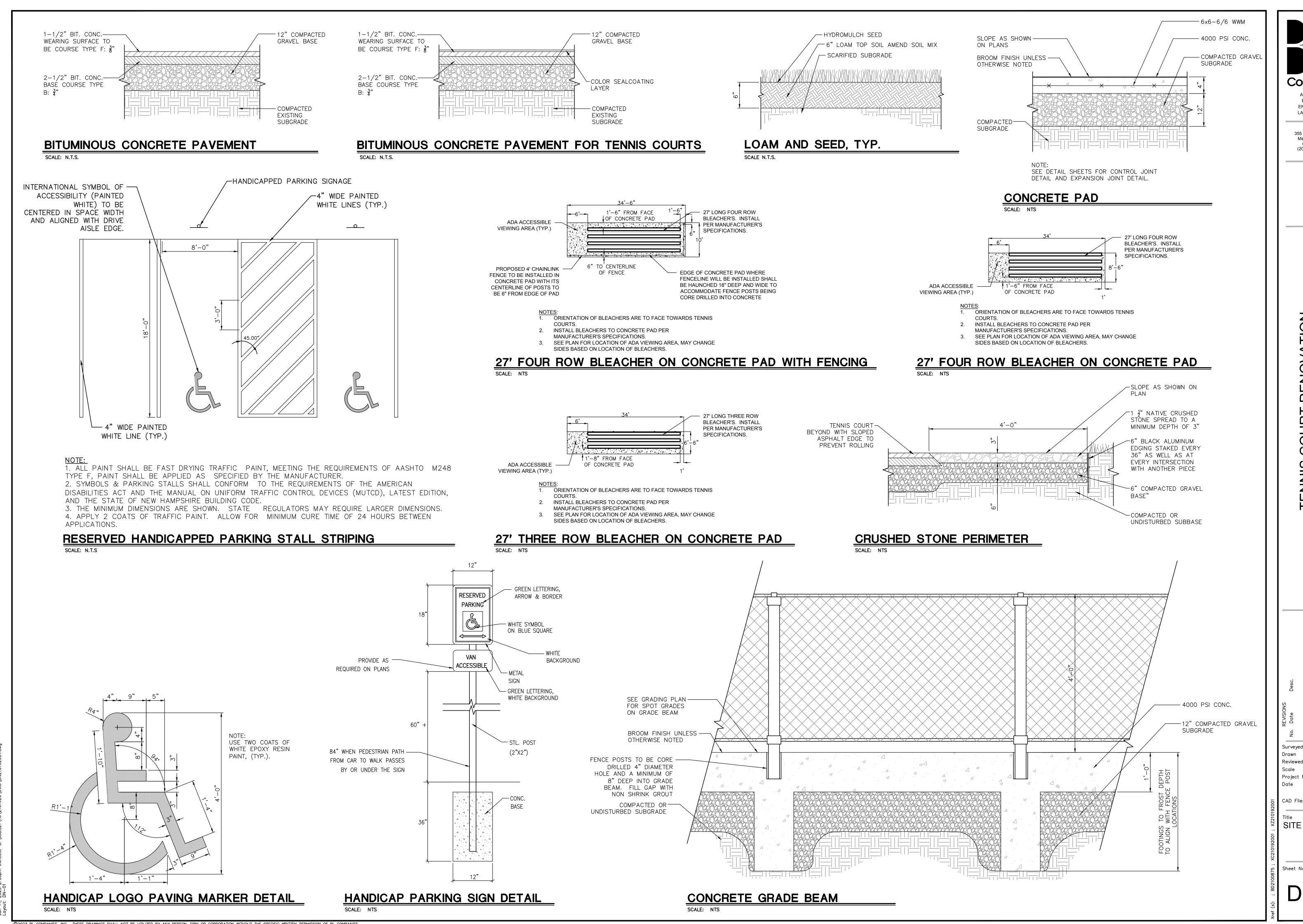
roject No. ate 0' AD File:

AD File:

SITE GRADING
PLAN

Sheet No.

GD-0



©2023 BL COMPANIES, INC. THESE DRAWINGS SHALL NOT BE UTILIZED BY ANY PERSON, FIRM OR CORPORATION WITHOUT THE SPECIFIC WRITTEN PERMISSION OF BL COMPANIES.

Companies

ARCHITECTURE **ENGINEERING ENVIRONMENTAL** LAND SURVEYING

355 Research Parkway Meriden, CT 06450 (203) 630-1406

(203) 630-2615 Fax

0380 T RENOVATION
HIGH SCHOOL
R., PORTSMOUTH, NH C

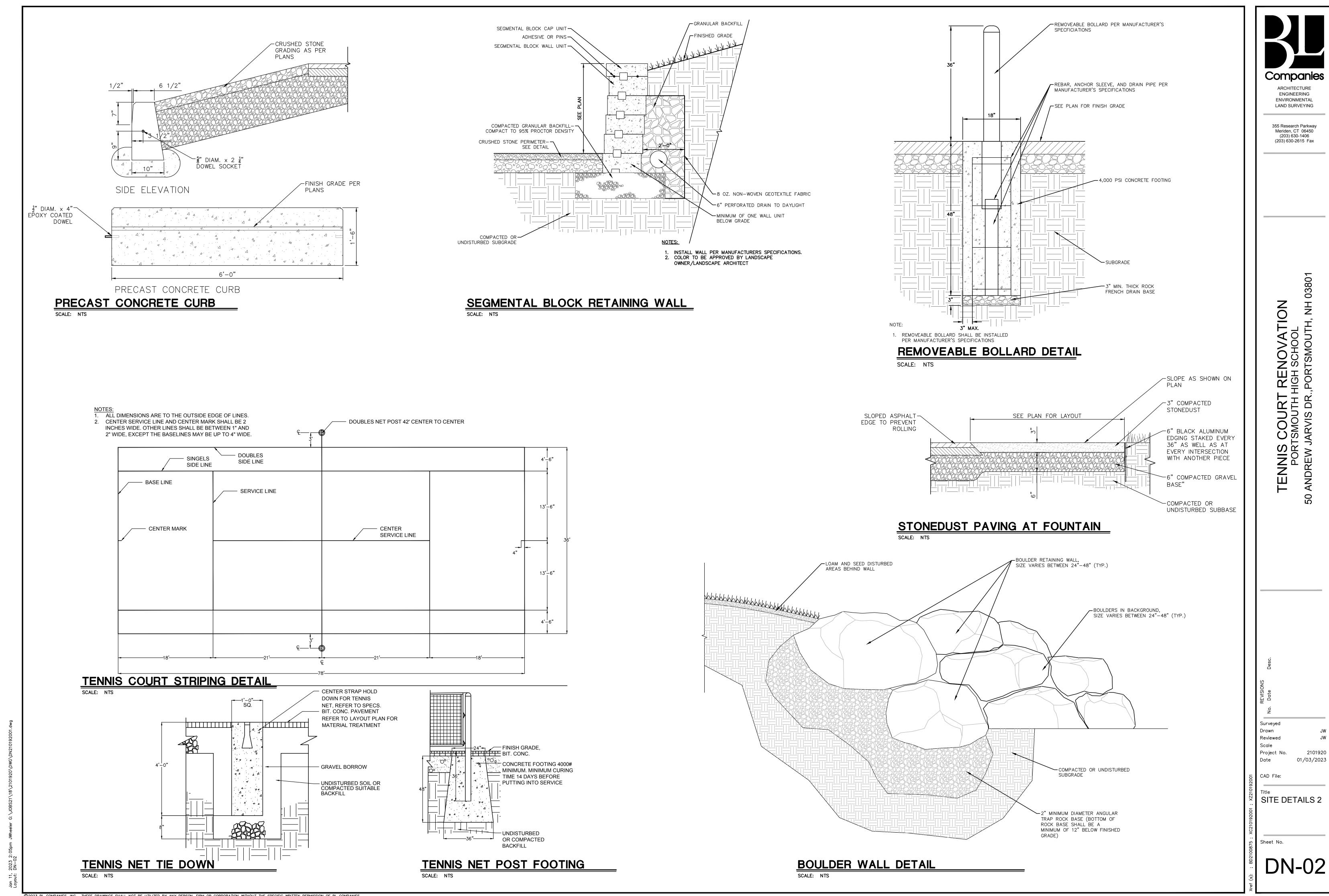
Surveyed

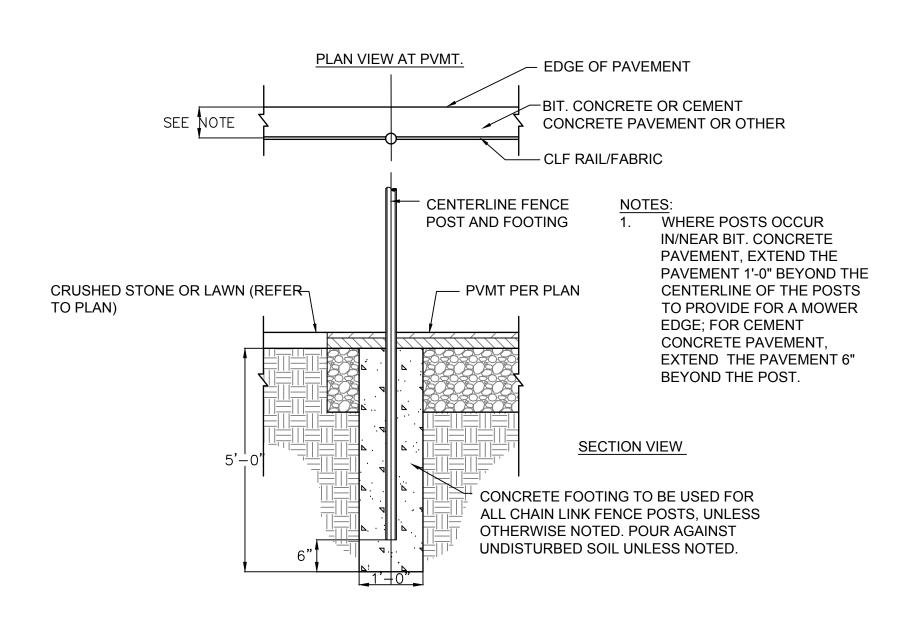
Project No. 01/03/2023

CAD File:

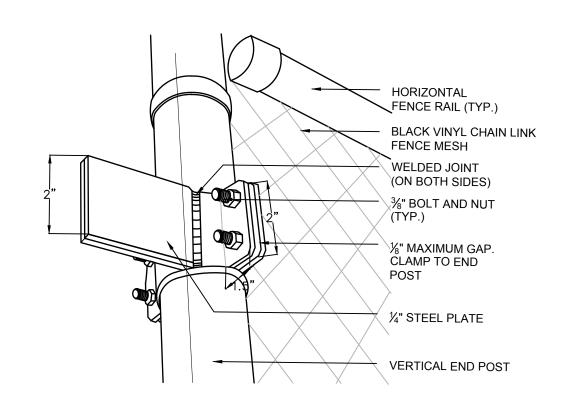
SITE DETAILS 1

DN-01





TYPICAL FENCE POST FOOTING

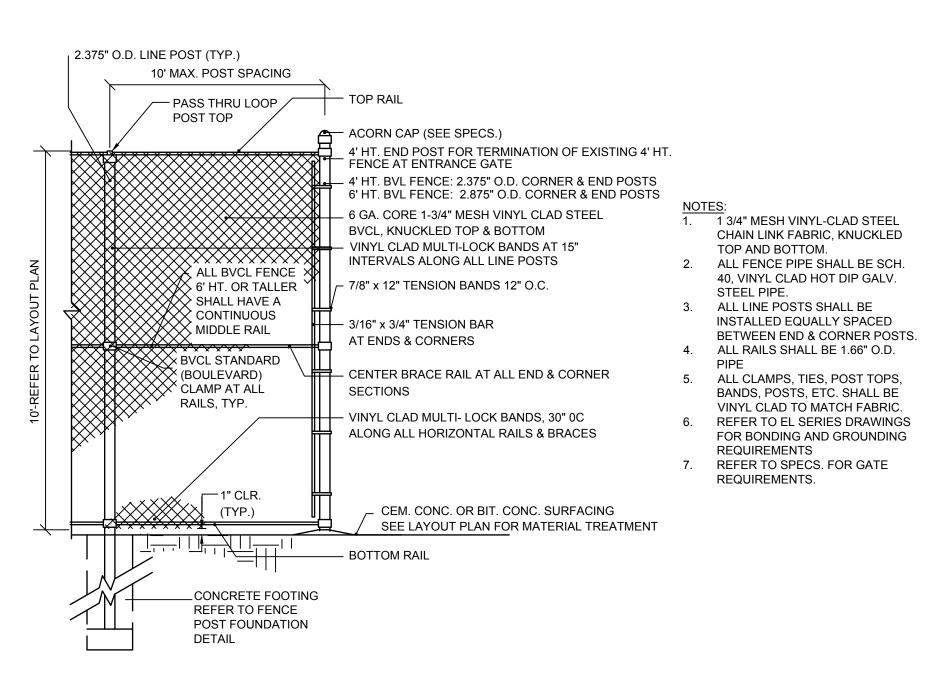


NOTES:
1. PROVIDE GATE STOP AT ALL FENCE GATES.

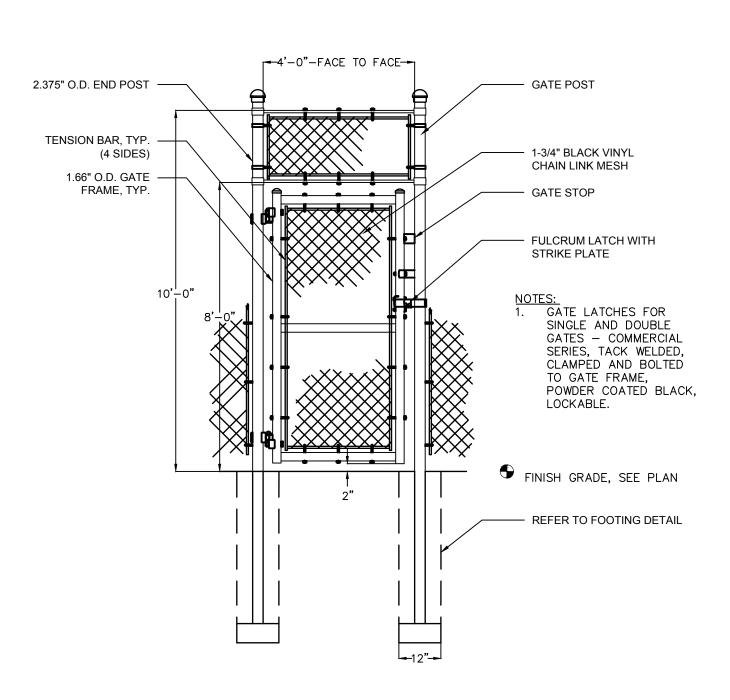
GATE STOP

SCALE: NTS

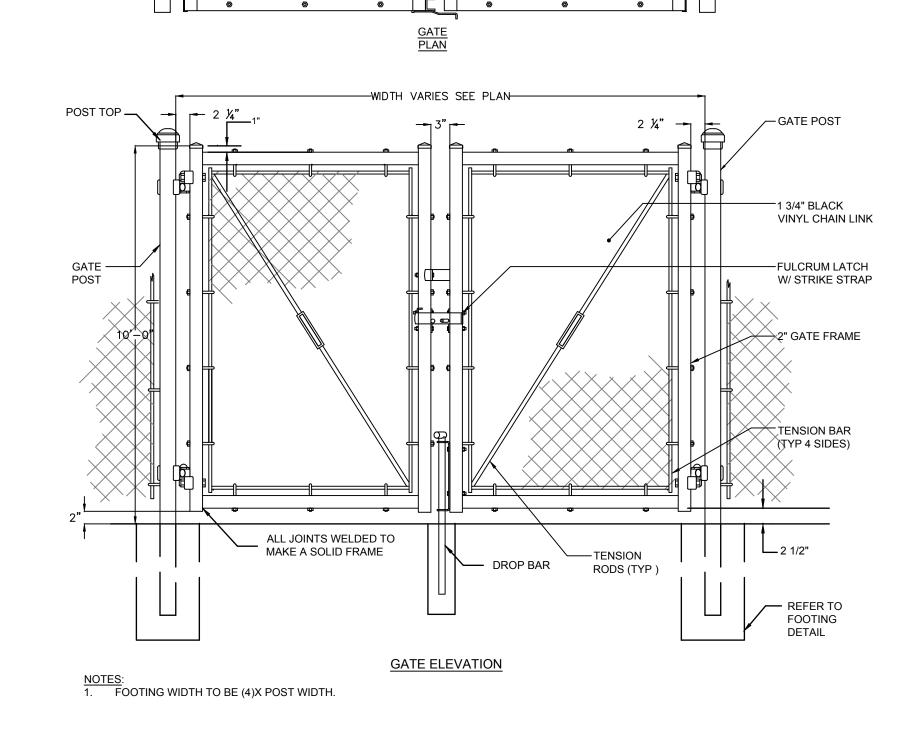
SCALE: NTS



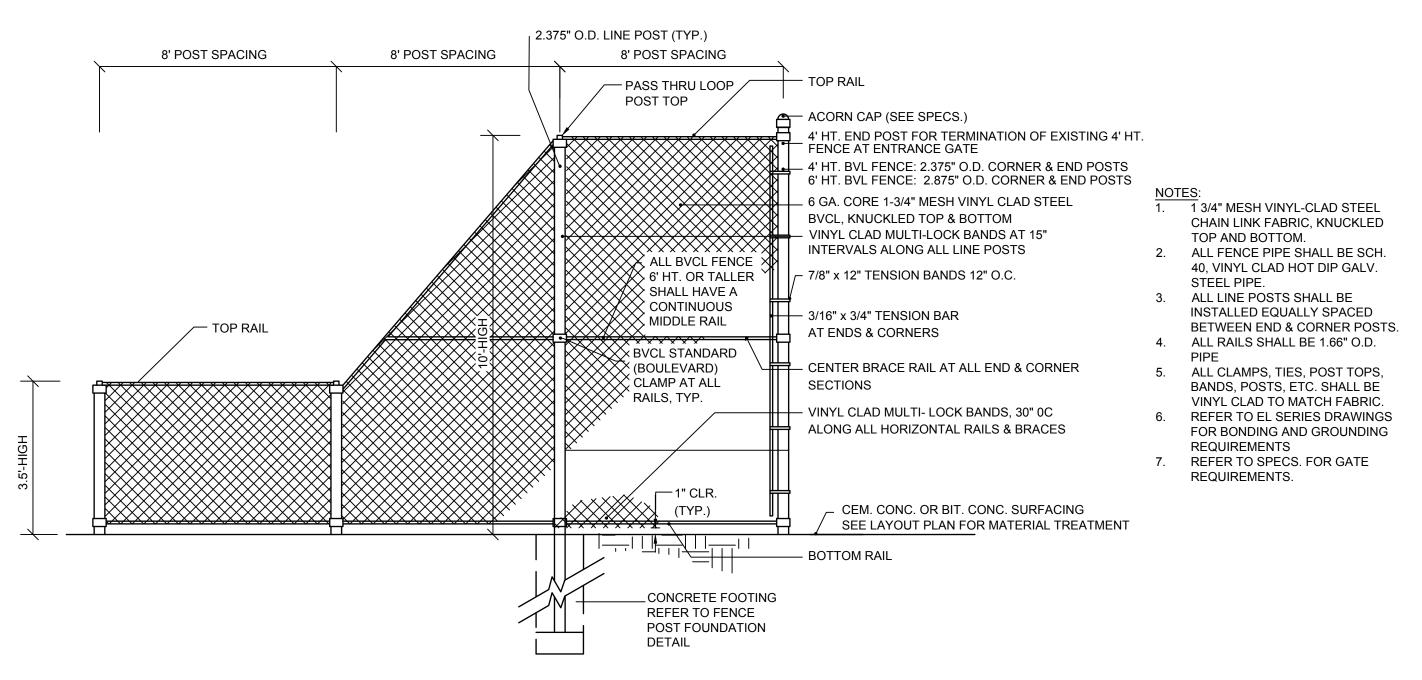
BLACK VINYL CHAIN LINK FENCE - TENNIS COURT



BLACK VINYL CHAIN LINK FENCE SINGLE GATE



BLACK VINYL CHAIN LINK FENCE DOUBLE SWING GATE



BLACK CHAIN LINK FENCE VARYING HEIGHT DIVIDER

Companies ARCHITECTURE

ENGINEERING ENVIRONMENTAL LAND SURVEYING

355 Research Parkway Meriden, CT 06450 (203) 630-1406 (203) 630-2615 Fax

0380 T RENOVATION
HIGH SCHOOL
R., PORTSMOUTH, NH C AND

Surveyed Drawn Reviewed Scale 2101920 Project No. Date 01/03/2023

CAD File:

SITE DETAILS 3

DN-03