

South View



North View



Proposed HVAC condenser location



East view









Applicant:

Keith Dockham & Jeff Kisiel Dockham Builders, Inc 2060 Lafayette Road Portsmouth, NH 03801

Property:

44 Gardner Street Portsmouth, NH 03801

Property Owner:

Bernie and Emily Roesler

- I. Letter of Authorization
- II. Scope of work
- III. Window Replacement
- IV. Siding & Exterior Trim
- V. HVAC & Venting

I. Letter of Authorization:

See attached Letter of Authorization.



"Building your Future" Since 1988 2069 Lafayette Road Unit B Portsmouth, NH 03801

Member NAHB Lead safety certified Member HBRANH Email: office@dockhambuilders.com Telephone: 603-775-7035

March 14, 2023

City of Portsmouth Historic District Commission Ms. Reagan Ruedig, Chair 1 Junkins Avenue Portsmouth, NH 03801

RE: 44 Gardner Street Historic District Application

To whom it may concern:

This letter is submitted to authorize Jeff Kisiel and Dockham Builders to represent us before the City of Portsmouth and any of its boards with respect to an Application to the Historic District Commission in connection with our property located at 44 Gardner Street.

Sincerely,

hjociba Ser

Emily Ro

March 15, 2024

Date

Port

Bernie Roesler

March 15, 2024 Date

www.dockhambuilders.com

II. Project Summary:

The proposed scope of work includes:

-Remove the existing wood siding, exterior corner trim, window casing and windows

-Install new windows (III. Window Replacement), new siding (IV. Siding & Exterior Trim)

-Install new HVAC system, kitchen range hood and Bathroom Fans with vents (V. HVAC & Venting)

III. Window Replacement:

Install new Marvin Ultimate Windows on entire house.

See attached schedule and specification sheet for window details.

DOCKHAM 022024 ROESLER

Quote #: R3HN2NG

A Proposal for Window and Door Products prepared for: Job Site: 03801

Shipping Address: ELDREDGE LBR & HDWE–PORTSMOUTH 275 Constitution Ave Portsmouth, NH 03801-8600

Project Description: 44 GARDNER STREET PORTSMOUTH NH

Featuring products from:

MARVIN 🥯



The Choice For Building Professionals. TOM MCELREAVY ELDREDGE LBR & HDWE–PORTSMOUTH PO BOX 69 CAPE NEDDICK, ME 03902-0069 Phone: (603) 436-9663

Email: tmcelreavy@eldredgelumber.com

This report was generated on 2/21/2024 9:36:25 AM using the Marvin Order Management System, version 0004.06.00 (Current). Price in USD. Unit availability and price are subject to change. Dealer terms and conditions may apply.

UNIT SUMMARY

The following is a schedule of the windows and doors for this project. For additional unit details, please see Line Item Quotes.

Additional charges, tax or Terms and Conditions may apply. Detail pricing is per unit.

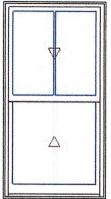
NUMB	ER OF LINES: 9		TOTAL UNIT QTY: 33	EXT NET PRICE: USD	
LINE	MARK UNIT	PRODUCT LINE	ITEM	NET PRICE	
1	KIT/ENTRY	Ultimate	Double Hung G2 RO 47" X 64" Entered as RO 47" X 64"		
2	1ST FLR	Ultimate	Double Hung G2 RO 36" X 66" Entered as	11	
3	KITCHEN SINK	Ultimate	RO 36" X 66" Marvin Assembly RO 67 63/64" X 46" Entered as		
4	1ST FLR BATH	Ultimate	Size by Units Double Hung G2 RO 33" X 66" Entered as		
5	STAIRS /FULL TEMP	Ultimate	RO 33" X 66" Double Hung G2 RO 36" X 62" Entered as		
6	2ND FLR	Ultimate	RO 36" X 62" Double Hung G2 RO 36" X 62" Entered as RO 36" X 62"	14	4 (1997)
7	3RD FLR BATH	Ultimate	RO 36 X 62 Double Hung G2 RO 36" X 62" Entered as RO 36" X 62"		
8	3RD FLR	Ultimate	Double Hung G2 RO 36" X 58" Entered as RO 36" X 58"	2	2
9	PLAYROOM	Ultimate	Double Hung G2 RO 34" X 62" Entered as RO 34" X 62"		

LINE ITEM QUOTES

The following is a schedule of the windows and doors for this project. For additional unit details, please see Line Item Quotes. Additional charges, tax or Terms and Conditions may apply. Detail pricing is per unit.

	,			
Line #1 Mark Unit: KIT/ENTRY		Net Price:		
Qty: 1		Ext. Net Price:	USD	
<image/>	Stone White Clad Exterior Painted Interior Finish - White - Pine Interi- Ultimate Double Hung G2 Rough Opening 47" X 64" Standard CN Height 28 Top Sash Stone White Clad Sash Exterior Painted Interior Finish - White - Pine IG Low E2 w/Argon Black Perimeter and Spacer Bar 5/8" SDL - With Spacer Bar - Black Rectangular - Special Cut 2W1H Stone White Clad Ext - Painted Inter Ogee Interior Glazing Profile Bottom Sash Stone White Clad Sash Exterior Painted Interior Finish - White - Pine IG - 1 Lite Tempered Low E2 w/Argon Black Perimeter Bar Ogee Interior Glazing Profile White Interior Weather Strip Package White Exterior Weather Strip Package White Sash Lock White Top Sash Strike Plate Assembly Extruded Aluminum Screen Stone White Surround Bright View Mesh ***Screen/Combo Ship Loose 4 9/16" Jambs Nailing Fin ***Note: Unit Availability and Price is Su	or e Sash Interior ior Finish - White - Pine Int e Sash Interior Color		Initials required Seller: Buyer:
Line #2 Mark Unit: 1ST FLR Qty: 11		Net Price: Ext. Net Price:	USD	
MARVIN 🝥	Stone White Clad Exterior Painted Interior Finish - White - Pine Interior Ultimate Double Hung G2 Rough Opening 36" X 66" Top Sash Stone White Clad Sash Exterior Painted Interior Finish - White - Pine IG Low E2 w/Argon Black Perimeter and Spacer Bar 5/8" SDL - With Spacer Bar - Black Rectangular - Special Cut 2W1H Stone White Clad Ext - Painted Interio Ogee Interior Glazing Profile Processed on: 2/21/2024 9:36:21	or • Sash Interior ior Finish - White - Pine Int 5 AM		Page 3 of 11
For product war	ranty information please visit, www.ma	rvin.com/support/warrant	ty.	

OMS Ver. 0004.06.00 (Current) Product availability and pricing subject to change.



As Viewed From The Exterior

Entered As: RO MO 35 1/2" X 65 3/4" FS 35" X 65 1/2" RO 36" X 66" Egress Information Width: 31 13/32" Height: 27 11/16" Net Clear Opening: 6.04 SqFt

Bottom Sash Stone White Clad Sash Exterior Painted Interior Finish - White - Pine Sash Interior IG - 1 Lite Tempered Low E2 w/Argon Black Perimeter Bar Ogee Interior Glazing Profile White Interior Weather Strip Package White Exterior Weather Strip Package White Sash Lock White Top Sash Strike Plate Assembly Color Extruded Aluminum Screen Stone White Surround **Bright View Mesh** ***Screen/Combo Ship Loose 4 9/16" Jambs Nailing Fin ***Note: Unit Availability and Price is Subject to Change

Initials required

Seller: _____

Buyer: _____

OMS Ver. 0004.06.00 (Current) Product availability and pricing subject to change.

Unit: A3 Ultimate Casement - Right Hand Basic Frame 22 21/64" X 45 1/2" Rough Opening 23 21/64" X 46" Stone White Clad Sash Exterior Painted Interior Finish - White - Pine Sash Interior IG - 3/4" - 1 Lite Tempered Low E2 w/Argon Black Perimeter Bar Ogee Interior Glazing Profile Standard Bottom Rail White Weather Strip White Folding Handle White Multi - Point Lock Stainless Steel Hardware Aluminum Screen White Surround **Bright View Mesh** ***Screen/Combo Ship Loose Standard Mull Charge 4 9/16" Jambs Nailing Fin ***Note: This configuration meets a minimum structural performance of DP 20 through either physical testing or calculations in accordance with AAMA 450 and building code requirements. Mull certification ratings may vary from individual unit certification ratings. Reference the mulling chapter of the ADM for additional information. ***Note: Unit Availability and Price is Subject to Change

Initials required

Seller: _____

Buyer: _____

Line #4 Mark Unit: 1ST FL	R BATH	Net Price:		
Qty: 1		Ext. Net Price:	USD	
	Stone White Clad Exterior			
MARVIN®	Painted Interior Finish - White - Pine Interio	or		
	Ultimate Double Hung G2			
	Rough Opening 33" X 66"			
	Top Sash			
	Stone White Clad Sash Exterior			
	Painted Interior Finish - White - Pine	Sash Interior		
	IG			
	Low E2 w/Argon			
	Black Perimeter and Spacer Bar			
	5/8" SDL - With Spacer Bar - Black			
	Rectangular - Special Cut 2W1H			
	Stone White Clad Ext - Painted Inter	ior Finish - White - Pine Int		
	Ogee Interior Glazing Profile			
	Bottom Sash			
	Stone White Clad Sash Exterior			
	Painted Interior Finish - White - Pine	Sash Interior		
	IG - 1 Lite			
	Tempered Low E2 w/Argon			
As Viewed From The Exterior	Black Perimeter Bar			
Entered As: RO	Ogee Interior Glazing Profile			
MO 32 1/2" X 65 3/4"	White Interior Weather Strip Package			
FS 32" X 65 1/2"	White Exterior Weather Strip Package			
RO 33" X 66"	White Sash Lock			
Egress Information	White Top Sash Strike Plate Assembly	Color		
Width: 28 13/32" Height: 27 11/16"	Extruded Aluminum Screen			
Net Clear Opening: 5.46 SqFt	Stone White Surround			
	Bright View Mesh			
	***Screen/Combo Ship Loose			
	4 9/16" Jambs			

Page 5 of 11

Nailing Fin ***Note: Unit Availability and Price is Subject to Change

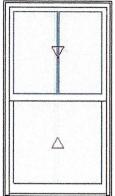
Initials required

Seller: ____

Buyer: ____

Line #5 Mark Unit: STAIRS /F		Net Deless		
	ULL TEIVIP	Net Price:		
Qty: 1		Ext. Net Price:	USD	
MARVIN OF Image: Constraint of the state of	Stone White Clad Exterior Painted Interior Finish - White - Pine Interi Ultimate Double Hung G2 Rough Opening 36" X 62" Top Sash Stone White Clad Sash Exterior Painted Interior Finish - White - Pine IG Tempered Low E2 w/Argon Black Perimeter and Spacer Bar 5/8" SDL - With Spacer Bar - Black Rectangular - Special Cut 2W1H Stone White Clad Ext - Painted Inter Ogee Interior Glazing Profile Bottom Sash Stone White Clad Sash Exterior Painted Interior Finish - White - Pine IG - 1 Lite Tempered Low E2 w/Argon Black Perimeter Bar Ogee Interior Glazing Profile White Interior Weather Strip Package White Sash Lock White Top Sash Strike Plate Assembly Extruded Aluminum Screen Stone White Surround Bright View Mesh ***Screen/Combo Ship Loose 4 9/16" Jambs Nailing Fin ***Note: Unit Availability and Price is Su	or e Sash Interior rior Finish - White - Pine Int e Sash Interior		
				Initials required
				Seller:
				Jellel .
				Buyer:
Line #6 Mark Unit: 2ND FLR		Net Price:		
Qty: 14		Ext. Net Price:	USD	

Qty: 14		Ext. Net Price:	USD	
MARVIN®	Stone White Clad Exterior Painted Interior Finish - White - Pine Interior Ultimate Double Hung G2 Rough Opening 36" X 62"			
	Top Sash			
	Stone White Clad Sash Exterior			
	Painted Interior Finish - White - Pine S	ash Interior		
	IG			
	Low E2 w/Argon			
	Black Perimeter and Spacer Bar			
	5/8" SDL - With Spacer Bar - Black			
OMS Ver. 0004.06.00 (Current) For p	Processed on: 2/21/2024 9:36:25 roduct warranty information please visit, www.marv		ty.	Page 6 of 11



As Viewed From The Exterior Entered As: RO MO 35 1/2" X 61 3/4" FS 35" X 61 1/2" RO 36" X 62" Egress Information Width: 31 13/32" Height: 25 11/16" Net Clear Opening: 5.60 SqFt

Rectangular - Special Cut 2W1H Stone White Clad Ext - Painted Interior Finish - White - Pine Int
Ogee Interior Glazing Profile
Bottom Sash
Stone White Clad Sash Exterior
Painted Interior Finish - White - Pine Sash Interior
IG - 1 Lite
Tempered Low E2 w/Argon
Black Perimeter Bar
Ogee Interior Glazing Profile
White Interior Weather Strip Package
White Exterior Weather Strip Package
White Sash Lock
White Top Sash Strike Plate Assembly Color
Extruded Aluminum Screen
Stone White Surround
Bright View Mesh
***Screen/Combo Ship Loose
4 9/16" Jambs
Nailing Fin
***Note: Unit Availability and Price is Subject to Change

Initials required

Seller: ____

Buyer: _____

Line #7	Mark Unit: 3RD FLR BATH	Net Price:		
Qty: 1		Ext. Net Price:	USD	
MARVIN () As Viewed I As Viewed I Entered As: RO MO 35 1/2" X 61 3/4 F\$ 35" X 61 1/2" RO 36" X 62" Egress Information Width: 31 13/32" H Net Clear Opening: 5	Ultimate Double Hung G2 Rough Opening 36" X 62" Top Sash Stone White Clad Sash Exterior Painted Interior Finish - White IG Low E2 w/Argon Black Perimeter and Spacer 5/8" SDL - With Spacer Bar - B Rectangular - Special Cut 2W3 Stone White Clad Ext - Painter Ogee Interior Glazing Profile Bottom Sash Stone White Clad Sash Exterior Painted Interior Finish - White IG - 1 Lite Tempered Low E2 w/Argon Black Perimeter Bar Ogee Interior Glazing Profile White Interior Weather Strip Pa White Exterior Weather Strip Pa White Sash Lock White Top Sash Strike Plate Asso Extruded Aluminum Screen Stone White Surround	or e - Pine Sash Interior Bar Black 1H d Interior Finish - White - Pine Int or e - Pine Sash Interior n ickage ackage embly Color		
				nitials required Seller:
				Buyer:
OMS Ver. 0004.06	0.00 (Current) Processed on: 2/21/2024 S For product warranty information please visit, ww		nty.	Page 7 of 11

Line #8	Mark Unit: 3RD FLR		Net Price:		
Qty: 2			Ext. Net Price:	USD	
	From The Exterior	Stone White Clad Exterior Painted Interior Finish - White - Pine Interi Ultimate Double Hung G2 Rough Opening 36" X 58" Top Sash Stone White Clad Sash Exterior Painted Interior Finish - White - Pine IG Low E2 w/Argon Black Perimeter and Spacer Bar 5/8" SDL - With Spacer Bar - Black Rectangular - Special Cut 2W1H Stone White Clad Ext - Painted Interio Ogee Interior Glazing Profile Bottom Sash Stone White Clad Sash Exterior Painted Interior Finish - White - Pine IG - 1 Lite Tempered Low E2 w/Argon Black Perimeter Bar Ogee Interior Glazing Profile White Interior Weather Strip Package White Exterior Weather Strip Package White Sash Lock White Top Sash Strike Plate Assembly Extruded Aluminum Screen Stone White Surround Bright View Mesh ***Screen/Combo Ship Loose 4 9/16" Jambs Nailing Fin ***Note: Unit Availability and Price is Su	or e Sash Interior rior Finish - White - Pine Int e Sash Interior Color		
					Initials required Seller: Buyer:
Line #9	Mark Unit: PLAYROOM	N	Net Price:		
Qty: 1			Ext. Net Price:	USD	
MARVIN		Stone White Clad Exterior Painted Interior Finish - White - Pine Interi Ultimate Double Hung G2 Rough Opening 34" X 62" Top Sash Stone White Clad Sash Exterior Painted Interior Finish - White - Pine IG Low E2 w/Argon Black Perimeter and Spacer Bar 5/8" SDL - With Spacer Bar - Black Rectangular - Special Cut 2W1H Stone White Clad Ext - Painted Inter Ogee Interior Glazing Profile Bottom Sash Stone White Clad Sash Exterior Painted Interior Finish - White - Pine IG - 1 Lite Tempered Low E2 w/Argon	e Sash Interior rior Finish - White - Pine Int		
OMS Ver. 0004.06		Processed on: 2/21/2024 9:36:2 rranty information please visit, www.ma		ity.	Page 8 of 11

OMS Ver. 0004.06.00 (Current) Product availability and pricing subject to change.

As Viewed From The Exterior

Entered As: RO MO 33 1/2" X 61 3/4" FS 33" X 61 1/2" RO 34" X 62" Egress Information Width: 29 13/32" Height: 25 11/16" Net Clear Opening: 5.25 SqFt Black Perimeter Bar Ogee Interior Glazing Profile White Interior Weather Strip Package White Exterior Weather Strip Package White Sash Lock White Top Sash Strike Plate Assembly Color Extruded Aluminum Screen Stone White Surround Bright View Mesh ***Screen/Combo Ship Loose 4 9/16" Jambs Nailing Fin ***Note: Unit Availability and Price is Subject to Change DOCKHAM 022024 ROESLER Quote Number: R3HN2NG

Initials required

Seller: _____

Buyer: _____

Project Subtotal Net Price: USD 0.000% Sales Tax: USD Project Total Net Price: USD



TERMS AND CONDITIONS

PRODUCT AND PERFORMANCE INFORMATION

NFRC Ratings:

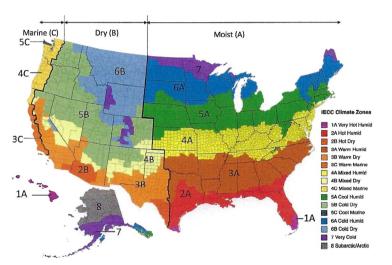
NFRC energy ratings may vary depending on the exact configuration of glass thickness used on the unit. NFRC energy values and ratings may change over time due to ongoing product changes, updated test results or requirements. NFRC values and ratings are finalized on the date of manufacture.

The National Fenestration Rating Council (NFRC) has developed and operates a uniform rating system for the energy performance of fenestration products, including windows, doors and skylights. For additional information regarding this rating system, see <u>www.nfrc.org</u>.

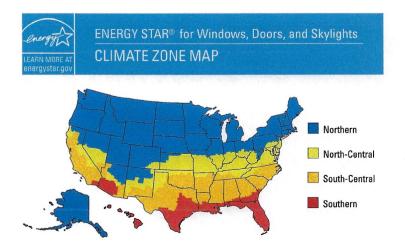
Code (residential, building or energy) Compliance:

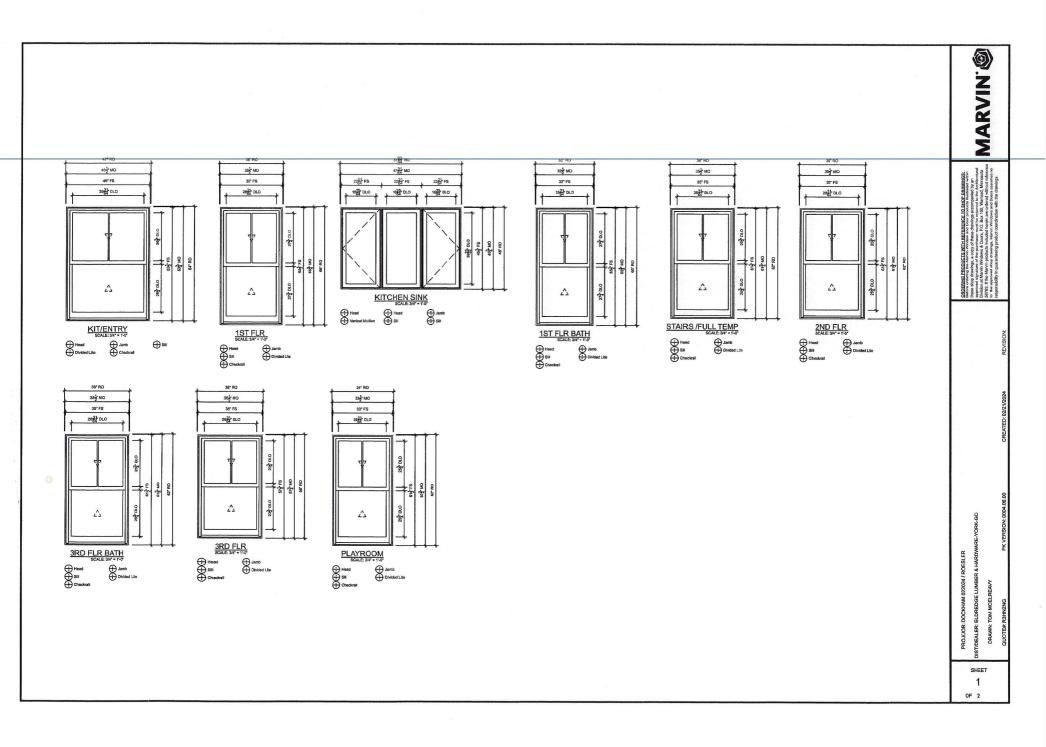
Determining the suitability and compliance with state, provincial, local, or other applicable building codes or standards, including energy codes, is the responsibility of the buyer, user, architect, contractor, installer, and/or other construction professional.

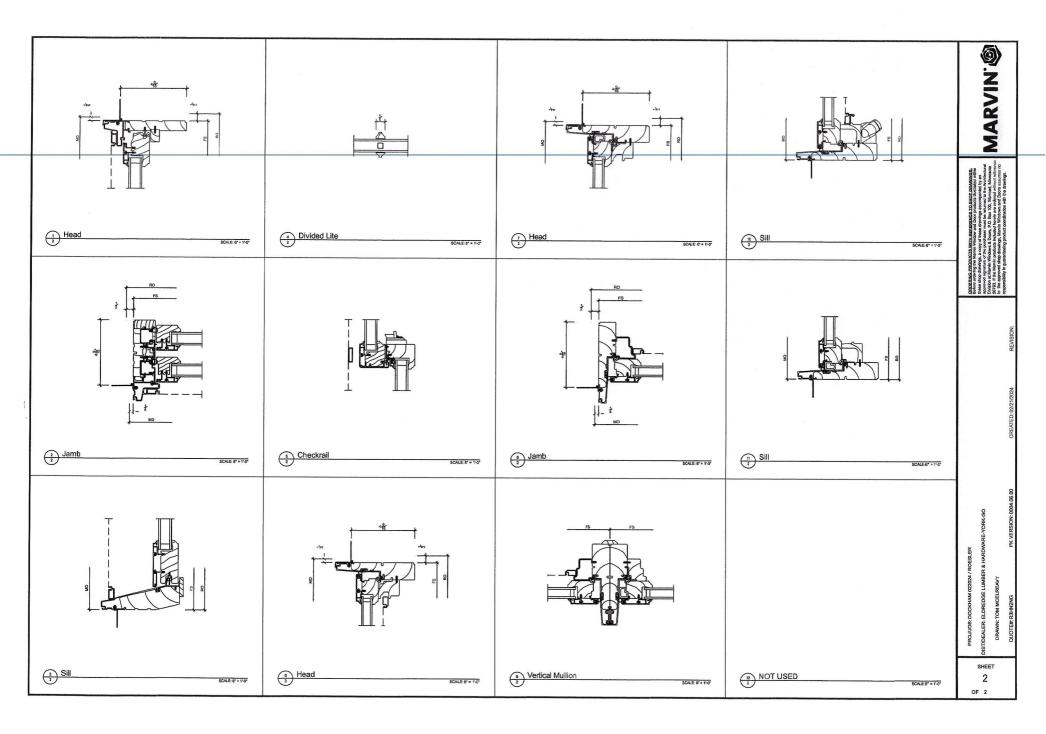
2021 IECC Climate Zone Map:



ENERGY STAR Version 7 Climate Zone Map:







IV. Siding and Exterior Trim

-Remove existing siding and install new 5 ¼" Hardie Plank Siding with smooth finish and a 4" reveal to match existing. See attached Hardie Specification Sheet for more details.

-Remove existing wood trim (corner boards and window casing) and install new Azek PVC trim to match existing profile. See attached Azek Specification Sheet for more details

-Corner Board: 5/4" x 6"

-Window Casing: 5/4" x 4" legs, 5/4" x 5" Header, 3" Crown AZM-52, Historic Sill AZM-6930

A classic look that stands the test of time.

Hardie® Plank

From Victorians to Colonials, Hardie® Plank is the perfect siding for your style, and has the durability and long-lasting beauty that can transform your home exterior. With endless gorgeous color and plank pairings available, you'll discover a Hardie® Plank style that transforms your home's aesthetic.



Hardie[®] Plank







Beaded Select Cedarmill*



Beaded Smooth

*9.25 in and 12 in widths do not feature the drip edge

					5/16 in Leng	Length 12 ft planks	
Width	5.25 in	6.25 in	7.25 in	8.25 in	9.25 in*	12 in*	
Exposure	4in	5 in	6 in	7 in	8 in	10.75 in	
Prime Pcs/Pallet	360	308	252	230	190	152	
ColorPlus ^e Pcs/Pallet	324	280	252	210	-	_	
Pcs/Sq.	25.0	20.0	16.7	14.3	12.5	9.3	

Product Catalog

Select Cedarmill*

Width	5.25 in	6.25 in	7.25 in	8.25 in	9.25 in*	12 in*
Statement Collection ^e	٠	•			h i n	
Dream Collection®	•		٠	•		
Prime	•	•	•	4. (•)	•	•

Smooth

Width	5.25 in	6.25 in	7.25 in	8.25 in	9.25 in*	12 in*		
Statement Collection®	•	•						
Dream Collection®	•	•	•	•				
Prime	•	•	٠	•	•	•		

Beaded Select Cedarmill® & Beaded Smooth

Width 8.25 in 7 in Exposure ColorPlus 210 Pcs/Pallet Pcs/Sq. 14.3 Statement Collection Dream

. Collection Prime

19

18

ENDLESS DESIGN POSSIBILITIES

16

Product Catalog

STYLES

find your perfect mix of exterior products

VISUALIZE THE COLLECTION ON YOUR HOME



HARDIE° PANEL & HARDIE° TRIM BATTEN	HARDIE° SHINGLE	HARDIE® PLANK	BIRCH TREE	WEATHERED CLIFFS	RUSTIC ROAD	RUGGED PATH
HARDIE* TRIM		RDIE * SOFFIT				
For more detailed p	product size and availability inform	ation,				
visit j.	ameshardie.com/magnolia.		IT'S ABOUT THYME	STONE BEACH	STONE PAVER	WARM CLAY
	TEXTURES the texture you prefer					
HARDIE® TRIM SMOOTH	HARDIE	SIDING SMOOTH.				
			DRIED EUCALYPTUS	CHISELED GREEN	WANDERING GREEN	MUDFLATS
HARDIE" TRIM RUSTIC GRAIN		NG SELECT CEDARMILL** silable for siding and soffit. Ny offered in Select Cedarmill*.				The second model and provide the second model and a second mode
DESIGN the	6			A CONTRACTOR OF THE PARTY OF TH	and the second	and any second sec
HOME YOU'VE ALWAYS IN Visualize Hardie* products on a 3D model of your hom	ne with	∎iiti∎ ≈@s				Construction of the second
HOVER® Design Studio, brought to you by James Har Every home tells a story. What will yours be? Start yo			SLATE STEPS	PEPPERY ASH	LAST EMBERS	MIDNIGHT SOOT

All products in this collection come prefinished with ColorPlus®Technology finishes by James Hardie.

WHITE OR READY-TO-PAINT TRIM AZEK OFFERS STYLE-BASED SOLUTIONS

Ready-to-Install Classic AZEK® Trim: Crisp, Bright White

The ultimate exterior matchmaker, AZEK Trim comes ready to install in brilliant white with two finish options (smooth and woodgrain) to complement and instantly elevate any surrounding. AZEK Classic Trim can be painted — but because paint is not required for a clean, finished look, installations go faster.



If your project requires painting trim, AZEK PVC Trim with PaintPro technology is the perfect choice. Ready to paint. No sanding. No priming. PaintPro Trim maintains the long-lasting, low-maintenance benefits of PVC trim while adding enhanced paintability. Paint bonds securely for lasting adhesion that resists splits, chips, and flakes.





*PaintPro must be painted within 180 days of installation. Visit AZEKexteriors.com/products/trim/trim-boards/paintpro-trim

AZEK TRIM OUTPERFORMS WOOD TRIM

AZEK Trim is made from 100% engineered polymer to provide a durable, long-lasting building material that is far more resistant to the elements than wood. No sealants are needed on surfaces or cut ends; every inch of our trim is equally protected against moisture. With superior uniformity, durability, workability, beauty, and much more, AZEK PVC Trim is the better choice for exteriors than wood.

	AZEK PVC TRIM	WOODTRIM
UNIFORMITY		
Square edges	*	*
No knots, no waste; every inch usable	*	
DURABILITY		
Will not rot, split, splinter, delaminate, warp, or swell excessively from moisture	\$	
Impervious to moisture and insect-resistant	索	
Suitable for ground and masonry contact	*	
Lifetime limited warranty	¢	
Handles easily without breakage	索	#
WORKABILITY		
Use standard woodworking tools	*	*
Safely milled, shaped, and molded without special safety equipment	*	Ŕ
Can be heat-formed	*	
Fasten close to edge without predrilling	*	
3EAU TY		
Readily accepts paint*	*	*
Can be crafted for unique applications	Å	4
EXTRAS		
wailable in trim boards, sheets, cornerboards, beadboard, and mouldings	南	
Special labor-saving solution profiles available	À	

ALL PRODUCTS MEET CRITERIA SOME PRODUCTS MEET CRITERIA *PaintPro must be painted within 180 days of installation. Visit AZEKexteriors.com/products/trim/trim-boards/paintpro-trim.



GET FREE TRIM SAMPLES WITH PAINTPRO® TECHNOLOGY



A7FKexteriors.com | 33





PAINTPRO TECHNOLOGY

Reversible (one side smooth, one side woodgrain)

AZE

Woodgrain Finish

Smooth

Finish

All AZEK Trim is long-lasting, moisture-resistant, and keeps its appearance with very little maintenance. Easily mill and router our trim, or heat form it before painting, for exquisite customized or curved applications. Classic AZEK Trim's brilliant white complements any exterior while AZEK Trim with PaintPro* was made to be painted.

PROTECTIVE FILM KEEPS CLASSIC WHITE TRIM CLEAN

Classic AZEK Trim with protective film is available for smooth and woodgrain finishes. To ensure it looks as beautiful on your client's home as it does when it leaves our facilities, a protective film preserves AZEK Trim's crisp white semi-matte finish.

NOMINAL THICKNESS	NOMINAL WIDTH							
	4	5	6	8	10	12	16	
5/4	SW	SW	SW	SW	SW	SW	SW	
4/4	SW	SW	SW	SW	SW	SW	SW	
5/8	SW	SW	SW	SW	SW	SW	SW	

The film protects AZEK Trim through every production phase:

 Shipping 	 Storage
 Repackaging 	 Handling
Installation	

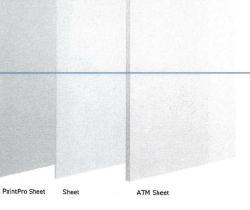
AZEK Trim with protective film should be kept dry prior to installation. Do not expose film to direct sunlight for extended periods. Protective film can be removed prior to, during, or immediately after installation.



8/4 X THICKNE	ISS						
NOMINAL	ACTUAL		18'				
8/4 x 4	1 ½" x 3 ½"		s				
8/4×6	1 ½" x 5 ½"		S				
8/4 x 8	1 ½" x 7 ½"		s				
8/4 x 10	1 ½" x 9 %"		S				
8/4 x 12	1 ½" x 11 ½"		S	-			
6/4 X THICKNE							023
NOMINAL	ACTUAL		20'				
6/4 x 4	1 ¼" x 3 ½"		w				
6/4 x 6	1 %" x 5 %"		W				
6/4 x 8	1 %" x 7 %"		W				
6/4 x 10	1 %" x 9 %"		w				
6/4 x 12	1 %" x 11 %"		W				
5/4 X THICKNE							
NOMINAL	ACTUAL		12'	16'	18		20
5/4×4	1" x 3 ½"		SW	P	SV		SW
5/4 x 5	1" x 4 ½"		SW	-	SV		SW
5/4×6	1" x 5 ½"	20-00	SW	P	SV		SW
5/4 x 8	1"×7%"		SW	P	SV		SW
5/4 x 10	1" x 9 %"		SW	P	SV		SW
5/4 x 12	1" x 11 %"		SW	P	SV	1	SW
5/4×16	1" x 15 ¼"		SW	P	SW	1	SW
/4 X THICKNE	ss						
OMINAL	ACTUAL	12		16'		18'	
× 2	%" x 1 %"			P		SW	
х 3	%" x 2 %"			P			
x 4	%" x 3 ½"	SN	1	Ρ		SW	
x 5	%" x 4 %"	SW	1			SW	
x 6	%" x 5 %"	SW	V P			SW	
1 x 8	¾" x 7 ¼"	SW	1	Р		SW	
x 10	%" x 9 %"	SW	1	Р		SW	
x 12	%" x 11 %"	SW		P		SW	
x 16	%" x 15 ¼"	SW	1	P		SW	
8 X THICKNE	SS						
	12'	18	1				
/8" x 3 ½"	SW	SM	1				
/8" x 3 ½" /8" x 5 ½"	SW	SN SN					
/8" x 3 ½" /8" x 5 ½" /8" x 7 ¼"	SW SW	SW SW	1				
ACTUAL 5/8" x 3 %" 5/8" x 5 %" 5/8" x 7 %"	SW SW SW	SW SW SW	 				
i/8" x 3 ½" i/8" x 5 ½" i/8" x 7 ½"	SW SW	SW SW	 				

AZEK[®] TRIM

8/4 X THICKNESS



AZEK SHEET

Applications over 16" wide are easy with AZEK Sheet. Use Sheet for bay windows, dormers, and raised panels.

SHEET					
ACTUAL	8'	10'	12'	18'	20
³/8" x 4'	SW	SW	S	S	
%" x 4'	SWP	SWP	SP	S	
[€] /8" x 4"	s	s	S	s	
%" x 4"	SWP	SWP	S	S	
1" x 4'	S	s	S	S	S

AZEK-TO-MILL (ATM)

ATM's thick profile makes it an ideal material for fabrication. Its consistent density offers a superior product for milling operations.

ACTUAL	8'	10'	12'	18'	20
1 ¼" x 9 ¼"				S	
1 ½" x 3 ½"				S	
1 ½" x 5 ½"				S	
1 ½" x 7 ½"				S	
1 %" x 9 %"				s	
1 ½" x 11 ½"			-	S	1
1 ¼" x 48" Sheet	S				
1 ½" x 48" Sheet	S	s	S		s

A7F<exteriors.com | 35

AZEK[®] MOULDING

With over 30 different profiles to mix and match, you can customize any build with a distinctive look.



BED MOULDING = Similar to crown moulding, a bed mould is used to cover the joint between the ceiling and wall.

RAMS CROWN Consider installing Rams Crown at the top of a column or post, or use in place of a crown for a distinctive look.

CROWN MOULDING Crown Moulding is used for a classic look, bridging the corner between the wall and ceiling.

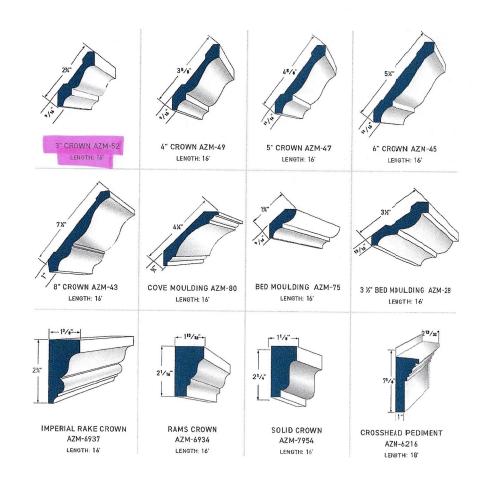
BAND MOULDING Band Moulding can be used alone or added to the base of a crown for a premium finish.

THE MOST BEAUTIFUL, HIGH-PERFORMANCE MOULDING LINE AVAILABLE

With crisp, architectural details reminiscent of premium wood mouldings, high-performance AZEK* Moulding will last beautifully without the maintenance hassles associated with wood. Backed by AZEK's promise of high quality and lasting performance, AZEK Moulding will retain a like-new appearance despite the tests of time and weather. AZEK Moulding offers greater stability and predictability when fastening. Unlike traditional wood moulding, AZEK Moulding resists moisture and insect damage and will not rot or split.

CROWN PROFILES

Crown moulding profiles are typically decorative mouldings designed for use along the intersection of a wall or ceiling. They may be combined with other mouldings to create a built-up profile.



AZEK EXTERIORS

A7F (exteriors.com | 49

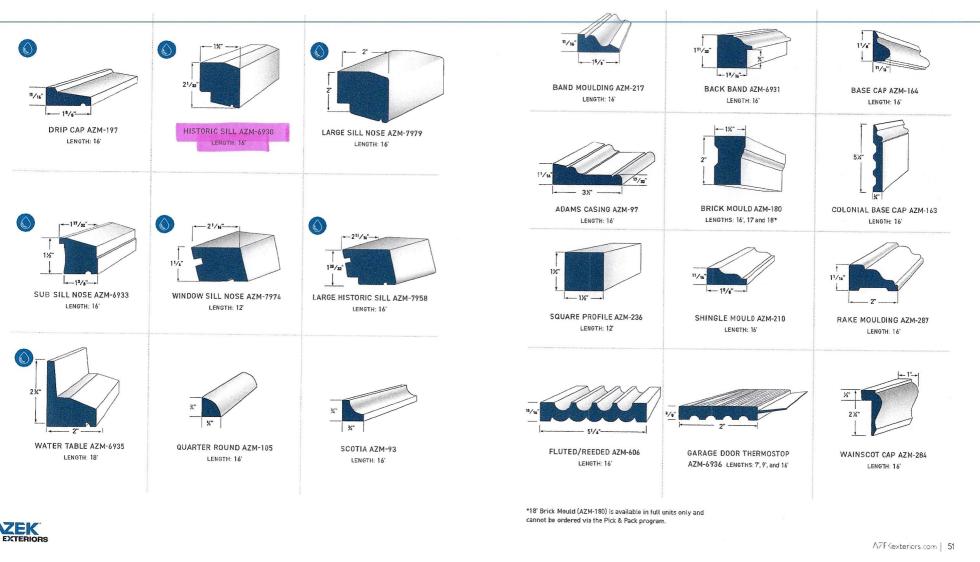
DETAIL & SILL/DRIP PROFILES

AZEK® Drip profiles can be used as a water table or brick ledge for separation and watershed against two different materials. AZEK Sill profiles shed water and offer architectural detail.



CASING PROFILES

Use AZEK® Casing Profiles as decorative moulding against a wall, door, or window to create surrounds. Elevate your framing with style and durability.



V. HVAC & Venting

-Install two new HVAC systems w/ condenser on north side of property along brick foundation,

-Bosch Thermotechnology, Bosch 2.0 IDS, 3.00 Ton, Heat Pump (2)

-See attached Bosch Specification Sheet for more details

IDS Family Quick Start Guide



Before Everything, There's Bosch. Simple, Reliable, Innovative,





BOVA15

IDS Light **15 SEER System**





IDS Premium 20 SEER System



BOVB20

IDS Premium Connected **20 SEER System**

Bosch IDS Family of Inverter Heat Pumps

The robust Bosch Inverter Ducted Split Air Source Heat Pump system utilizes just the right amount of energy to achieve ultimate comfort at maximum efficiency while keeping sound levels to a minimum.

Designed for easy installation & start-up | Support & spare parts readily available | Easy to maintain & service



Invented for life