25 CHESTNUT STREET -ENTRY/EXIT DOOR MODIFICATIONS

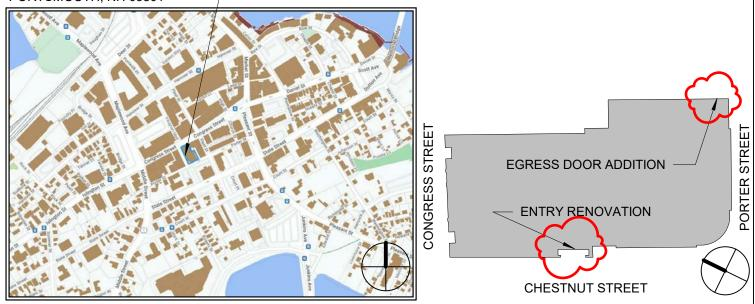
Historic District Commission - September 2023, Portsmouth, New Hampshire

PROPOSED WORK:

- REPLACEMENT OF EXISTING CHESTNUT STREET LOBBY ENTRY (WEST ELEVATION) WITH A
 SINGLE PIVOT DOOR AND TWO SIDE LIGHTS
- ADDITION OF EGRESS DOOR (REQUIRED BY THE CITY OF PORTSMOUTH) FROM THE GARAGE AT THE EAST ELEVATION

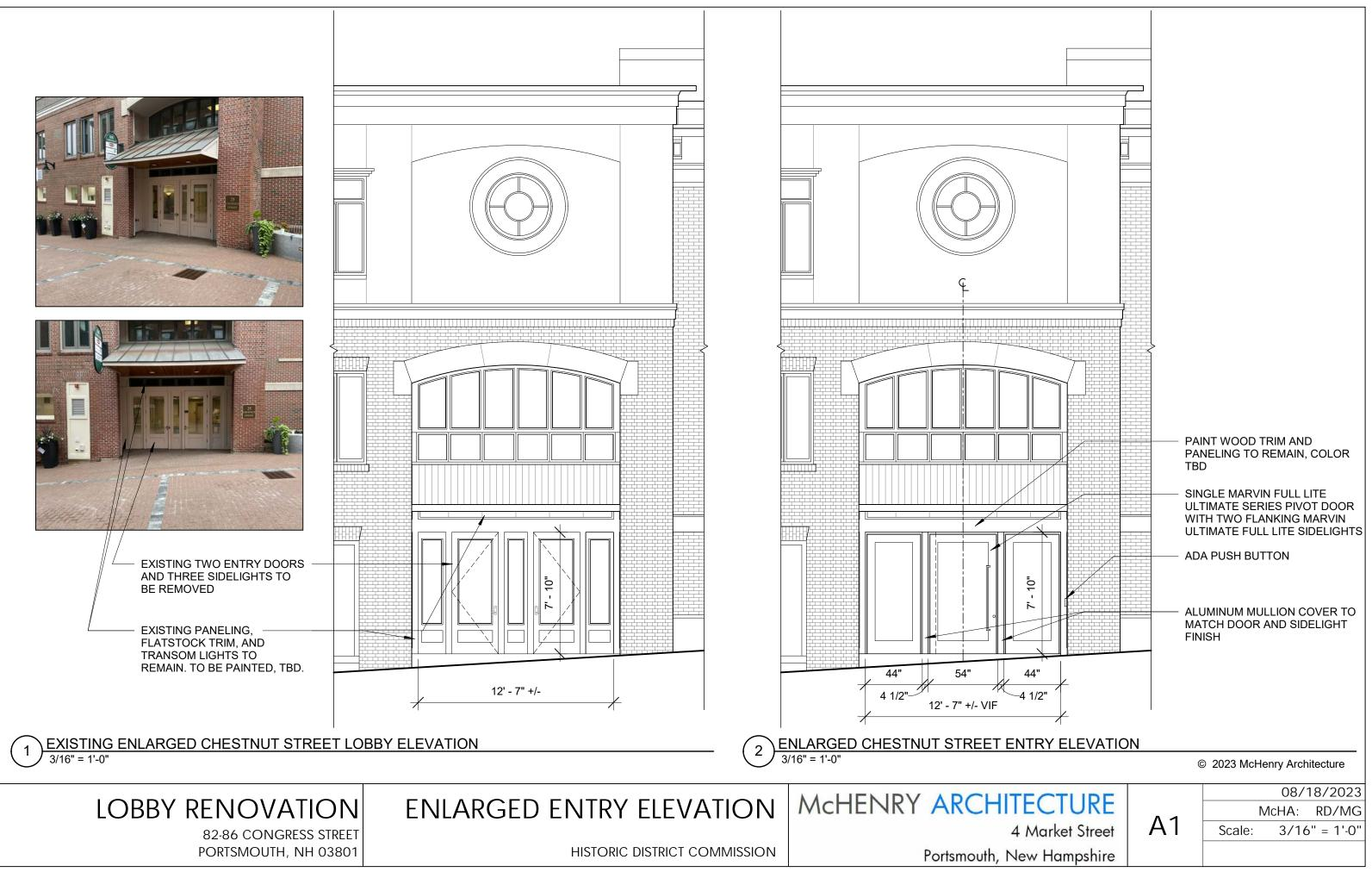
SHEET LIST - HDC				
Sheet Number Sheet Name				
С	COVER			
A1	ENLARGED ENTRY ELEVATION			
A2	FLOOR PLAN & PRODUCT DATA			
A3	GARAGE EGRESS DOOR			
APPENDIX	MARVIN WINDOWS AND DOORS INFORMATION			

82-86 CONGRESS STREET — PORTSMOUTH, NH 03801

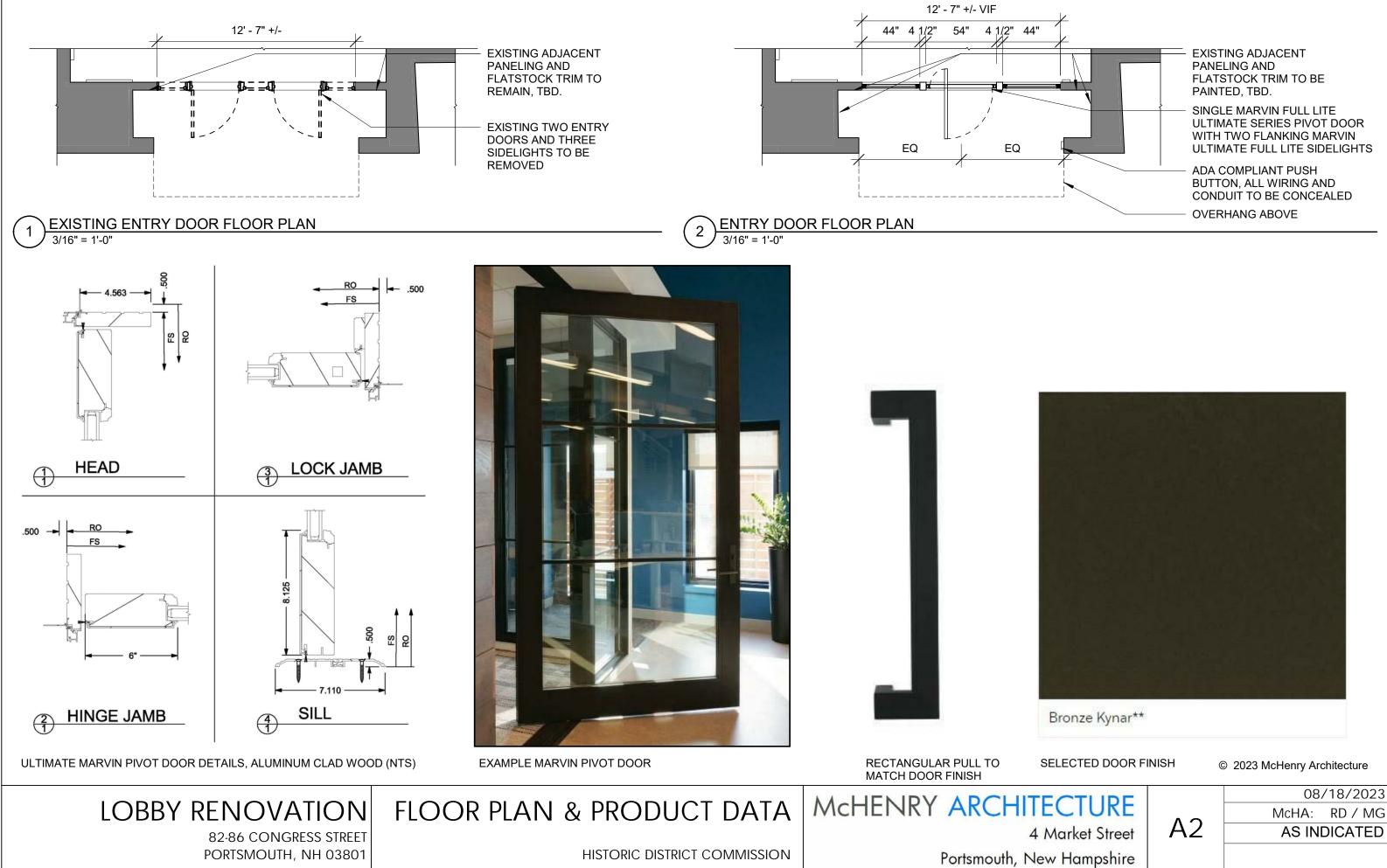


82-86 CONGRESS STREET KEY PLAN

LOBBY RENOVATION 82-86 CONGRESS STREET	McHENRY ARCHITECTURE				
PORTSMOUTH, NH 03801	Project Number:	22042			
	Date:	08/18/2023		С	
COVER	Drawn By:	RD		-	
	Checked By:	MG	Scale		NTS



Z:\Active Project Files\22084-CHESTNUT ST LOBBY\Chestnut Street Lobby\Dwgs\4-CD\25 CHESTNUT STREET LOBBY-CD.rvt

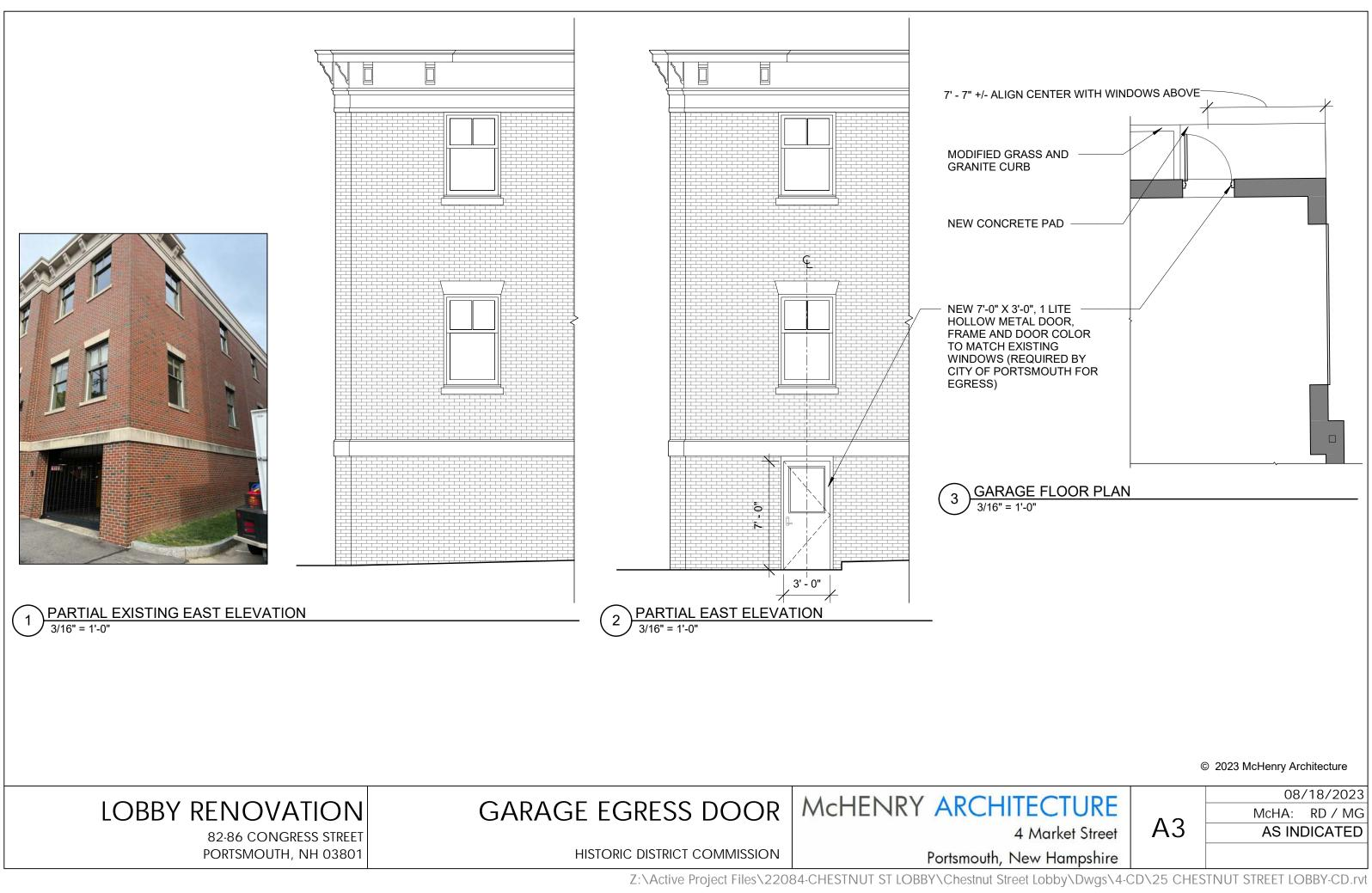


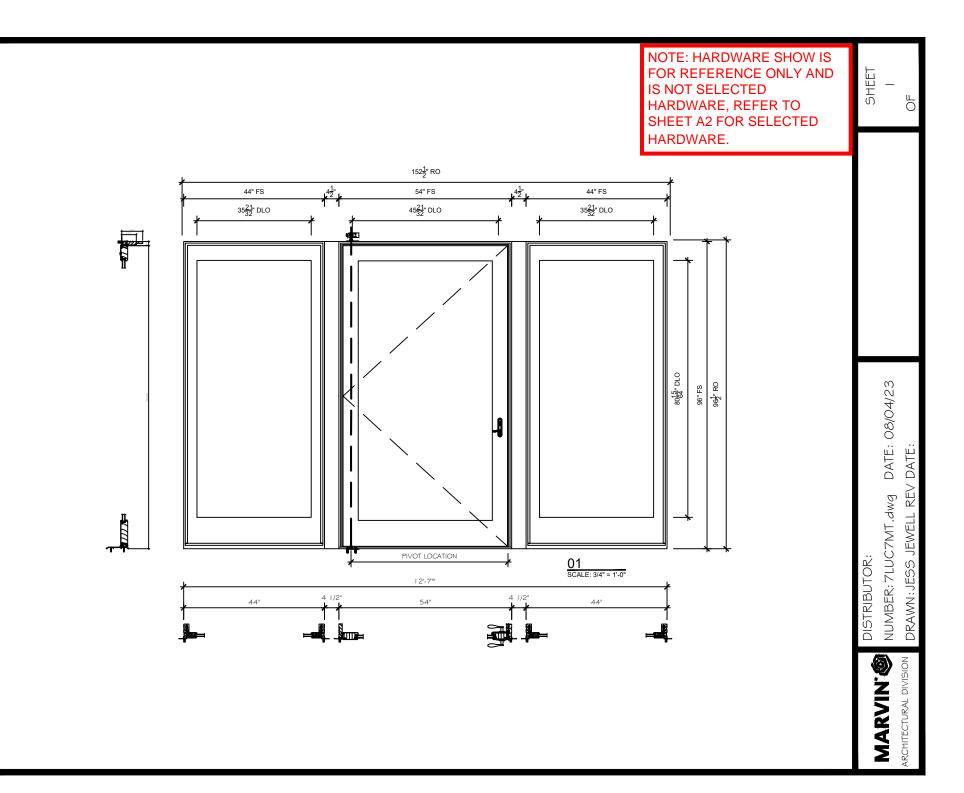
Z:\Active Project Files\22084-CHESTNUT ST LOBBY\Chestnut Street Lobby\Dwgs\4-CD\25 CHESTNUT STREET LOBBY-CD.rvt


ULTIMATE SERIES PIVOT DOOR WITH TWO FLANKING MARVIN ULTIMATE FULL LITE SIDELIGHTS

© 2023 McHenry Architecture

McHA: RD / MG AS INDICATED







FEATURES AND CONSIDERATIONS



MARVIN PIVOT DOOR

The Marvin[®] Pivot Door can be used for applications where customers are looking for a grand statement. The door's proportions and somewhat unusual operation can offer the aesthetics and access design conscience customers are looking for.

FEATURES AND CONSIDERATIONS

1. AVAILABLE EXTERIORS ARE WOOD OR CLAD

• Wood species: Pine, Mahogany, VGDF

2. THE DOOR IS NOT NFRC OR WDMA CERTIFIED

3. DOOR OPERATION, FRAME AND PANEL

- Doors are single panel configuration only
- 21/4" Panel thickness
- Maximum RO = 72" x 118"
- Maximum unit square footage = 60 sq. ft.
- Maximum panel weight = 440 lbs.
- Doors are generally Outswing
- Inswing doors can be quoted

4. SILL

- · Pemko low profile sill is standard default
 - Sill finish options: Gold, Dark BZ, Mill Finish, or Brass Substrate with BZ finish
 - No sill can be ordered for interior applications

5. HARDWARE

- Pivot hardware is adjustable allowing optimum panel alignment
 - Top pivot: primary pivot
 - Bottom pivot: surface mount on floor
 - Pivot hardware finishes: 6 options
- Multi-point lock with Satin Taupe handle is default
 - Options: Marvin Traditional or Contemporary handles
 - Gallery Collection handle sets available

6. ORDERING

- · Channel partners can quote Pivot Doors via Supplemental Pricing
- Orders must be run through the Architectural Department
- · A Project Profile will be developed for processing the order
- Signature lead times apply

