EXISTING PHOTOS







LOOKING WEST ON NEW CASTLE AVE



FRONT, NORTH



NORTH WEST CORNER




WEST SIDE



CONSULTANTS:

SOUTH WEST CORNER



REAR, SOUTH



EAST SIDE



42 Madison Street Newburyport, MA 978.914.1900 BARBER/POLDRACK RESIDENCE 28 NEW CASTLE AVE. PORTSMOUTH, NH

EAL:	NO:	DESCRIPTION	DATE	SCALE: NTS
				ISSUE DATE:
				HISTORIC COMMISSION APPLICATION 2-1-2023
				DRAWING:

PORTSMOUTH HISTORIC COMMISSION 1 OF 5

REFERENCES



EXISTING, 28 NEW CASTLE AVE



124 NEW CASTLE AVE., PORTSMOUTH



25 RIDGES CT., PORTSMOUTH




Aladdin Dwelling House, The Addison

1912



Harris Home No. L-2009



176 CASS ST., PORTSMOUTH



176 CASS ST., PORTSMOUTH



CONSULTANTS:

HISTORIC "FOUR-SQUARE" SEARS HOME DESIGNS





WIBIRD ST., PORTSMOUTH



BURLINGTON, MA

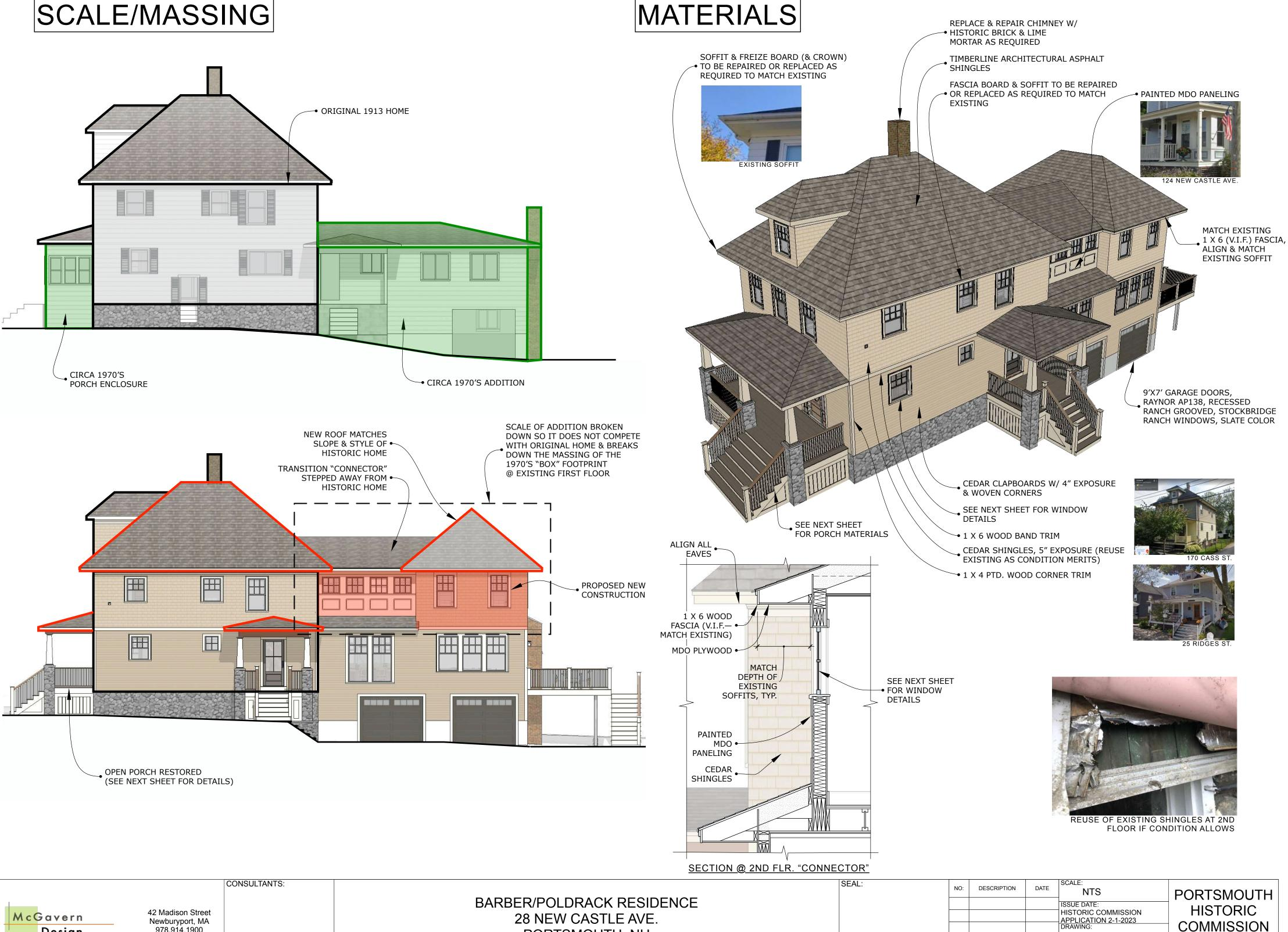


42 Madison Street Newburyport, MA 978.914.1900

BARBER/POLDRACK RESIDENCE 28 NEW CASTLE AVE. PORTSMOUTH, NH

SEAL:	NO:	DESCRIPTION	DATE	SCALE: NTS
				ISSUE DATE:
				HISTORIC COMMISSION APPLICATION 2-1-2023
				DRAWING:
				1

PORTSMOUTH HISTORIC COMMISSION 2 OF 5



Design

42 Madison Street Newburyport, MA 978.914.1900

PORTSMOUTH, NH

NO:	DESCRIPTION	DATE	NTS
			ISSUE DATE:
			HISTORIC COMMISSION APPLICATION 2-1-2023
			DRAWING:

PORTSMOUTH HISTORIC COMMISSION 3 OF 5



EXISTING PORCH DOES NOT INDICATE SPACING FOR FORMER COLUMNS





12" TAPERED SQUARE COLUMNS

STONE PIERS, RUSTIC RIVER STONE TO MATCH EXISTING •

FOUNDATION W/ 2" THICK BLUESTONE CAP




EXISTING FOUNDATION

1 X 4 PTD. VERTICAL BOARDS W/ 1/2" SPACING @ PORCH SKIRT

MAHOGANY RAILING (FROM SELECTWOOD, EXACT PROFILE TBD) & 1 ½" X 1 ½" ← MAHOGANY BALUSTERS W/ 1 1/2" SPACING*





EXISTING DOOR, SIDELITES & HARDWARE TO REMAIN

EXISTING ROOF STRUCTURE

- FASCIA BOARD & SOFFIT TO BE REPAIRED • OR REPLACED AS REQUIRED TO MATCH
- **EXISTING**



PAINTED 6 X 6 SOLID CEDAR NEWEL POST W/ WOOD OR COPPER CAP

1 X 6 TIMBERTECH MAHOGANY DECKING & TREADS

TONGUE & GROOVE WOOD BEAD BOARD CEILING, NATURAL FINISH



• (3) COLUMN LOCATIONS





WITH CENTRAL SUPPORT BEAM & RUSTING LALLY SUPPORTS

NOTE: ALL PORCH DETAILS TO BE MATCHED AT SIDE PORCH

CONSULTANTS:



SOUTH ELEVATION

WINDOW REPLACEMENT AT HISTORIC HOUSE

- MARVIN "ELEVATE" WINDOWS RETAIN EXISTING EXTERIOR CASINGS—REPAIR & REPLACE AS REQUIRED
- SIMILATED DIVIDED LITES W/ SPACER BAR
- 7/8" MUNTINS W/ PUTTY PROFILE
- 2 1/8" SILL CASING HALF SCREENS

WINDOW REPLACEMENT AT ADDITIONS

- MARVIN "ELEVATE" WINDOWS
- 4" FLAT CASING
- SIMILATED DIVIDED LITES W/ SPACER BAR 7/8" MUNTINS W/ FPUTTY PROFILE
- 2 1/8" SILL CASING
- HALF SCREENS



DETAILS







FRONT & SIDE PORCH **CEILING LIGHT**



DOORBELL

McGavern Design

42 Madison Street Newburyport, MA 978.914.1900 BARBER/POLDRACK RESIDENCE 28 NEW CASTLE AVE. PORTSMOUTH, NH

				_
AL:	NO:	DESCRIPTION	DATE	SCALE: NTS
				ISSUE DATE:
				HISTORIC COMMISSION APPLICATION 2-1-2023
				DRAWING:

PORTSMOUTH HISTORIC COMMISSION 4 OF 5

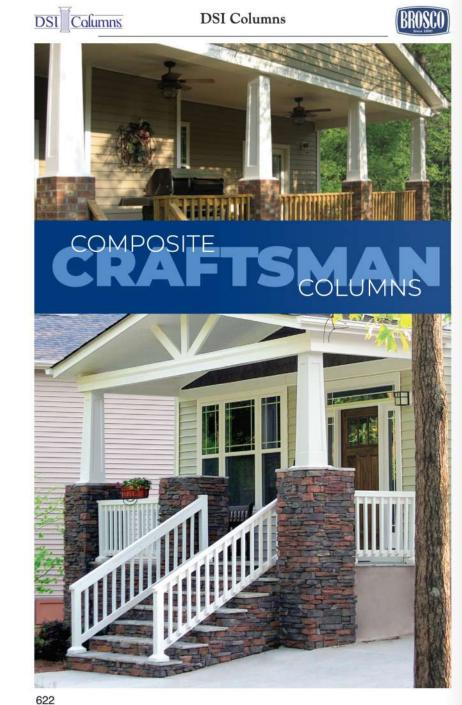
SPECIFICATIONS

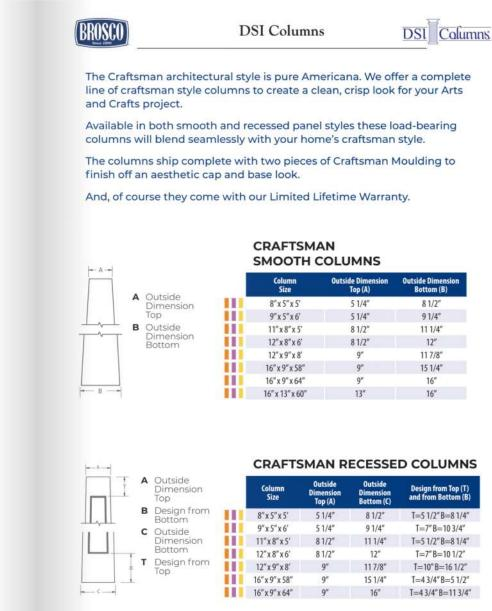






MIKE, WHERE ELSE WOULD YOU GET COLUMNS FROM?

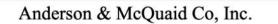




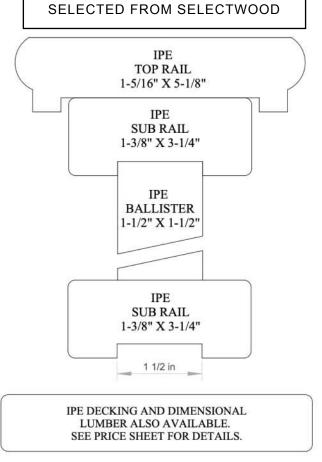
Two pieces of Craftsman Moulding are included with each Craftsman Column.

For more information visit dsicolumns.com

AVAILABLE IN Split-Fit® Pilaster Standard



NOTE: THIS IS FOR REFERENCE ONLY, TO SHOW THE TYPE OF BUILT-UP MAHOGANY RAILING TO BE



All unshaded profiles available in poplar. All shaded profiles available in poplar, cherry, maple, sapele and red oak. All hatched profiles available in sapele.

SEAL:

50

42 Madison Street

Newburyport, MA 978.914.1900

28 NEW CASTLE AVE. PORTSMOUTH, NH

DESCRIPTION NTS HISTORIC COMMISSION
APPLICATION 2-1-2023
DRAWING:

PORTSMOUTH HISTORIC COMMISSION 5 OF 5

623

McGavern Design BARBER/POLDRACK RESIDENCE

GET A QUOTE TALK TO TIMBERTECH FOR PROS & Q 📜 0

FREE \$0.00

ADD TO CART

Timberline® NS Shingles

Stylish yet practically priced shingles provide value

and performance with a natural shadow effect.

★★★★ 4.8 (429) WRITE A REVIEW

ALL COLORS IN YOUR AREA

Color/Finish: Charcoal

DESIGN AND INSPIRATION V

Vintage Collection®

+ Why Vintage Collection®?

Exotic Hardwood Aesthetic

SAMPLE SIZE 1' Sample

Free shipping on all orders

1' Sample

🐾 Roofing Products 🐾 Residential Roofing Products 🔩 Shingles 🔩 Timberline® Roofing Shingles 🔩 Architectural 🔩 Timberline® NS

TimberTech

PRODUCTS \lor PRICING TOOLS \lor BUILDING RESOURCES \lor

Home > Products > Decking > TimberTech Advanced PVC > Vintage Collection®

RETAIN EXISTING CASING AT HISTORIC HOUSE

MARVIN "ELEVATE" WINDOW SECTION

3 1/2" 2 1/8" (54)

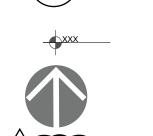
HISTORIC PROPORTION • SILL CASING

CONSULTANTS:

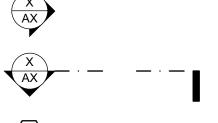




CONSULTANTS:




X A.X INTERIOR ELEVATION



SYMBOLS LEGEND





WINDOW TAG

EXTERIOR ELEVATION TAG

BUILDING SECTION TAG

DOOR TAG

PLAN/ELEVATIONS/DETAIL REFERENCE TAG

CEILING HEIGHT/ELEVATION TAG

NORTH ARROW

REVISED ARCH CLOUD & SHEET REVISION TAG

DRAWING LIST

PORTSMOUTH HISTORIC COMMISSION 1 OF 4 PORTSMOUTH HISTORIC COMMISSION 2 OF 4 PORTSMOUTH HISTORIC COMMISSION 3 OF 4 PORTSMOUTH HISTORIC COMMISSION 4 OF 4

ARCHITECTURAL A.0 COVER

A.1 SITE PLAN

EXISTING BASEMENT FLOOR PLAN, DEMOLITION PLAN EXISTING FIRST FLOOR PLAN, DEMOLITION PLAN

EXISTING SECOND FLOOR PLAN, DEMOLITION PLAN A.5 EXISTING EXTERIOR ELEVATIONS, DEMOLITION ELEVATIONS

PROPOSED BASEMENT PLANS PROPOSED FIRST FLOOR PLAN

PROPOSED SECOND FLOOR PLAN A.9 PROPOSED ATTIC FLOOR PLAN

A.10 EXTERIOR ELEVATION A.11 EXTERIOR ELEVATION A.12 EXTERIOR ELEVATION A.13 EXTERIOR ELEVATION

A.14 INTERIOR ELEVATIONS A.15 INTERIOR ELEVATIONS A.16 WINDOW & EXTERIOR DOOR SCHEDULE

A.17 INTERIOR PERSPECTIVES

A.18 INTERIOR PERSPECTIVES L.1 FIRST FLOOR LIGHTING PLAN L.2 SECOND FLOOR LIGHTING PLAN

STRUCTURAL S.1 FIRST FLOOR FRAMING PLAN

S.2 SECOND FLOOR FRAMING PLAN

S.3 CEILING FRAMING PLAN S.4 ROOF FRAMING PLAN

S.5 BUILDING SECTION

GENERAL NOTES:

- 1 ALL CONSTRUCTION SHALL CONFORM TO AND BE IN ACCORDANCE WITH THE REGULATORY REQUIREMENTS OF THE STATE OF NEW HAMPSHIRE AND OTHER AUTHORITIES HAVING JURISDICTION OVER THE WORK.
- 2 THE EXISTING CONDITIONS IN THE CONSTRUCTION DOCUMENTS ARE BASED ON MEASUREMENTS AND PHOTOGRAPHS AND ARE NOT INTENDED TO GUARANTEE EXACT CONDITIONS BEFORE WORK IS STARTED. ANY DISCREPANCIES IN ACTUAL FIELD CONDITIONS SHOULD BE BROUGHT TO THE ATTENTION OF THE OWNER BEFORE PROCEEDING WITH ANY WORK.



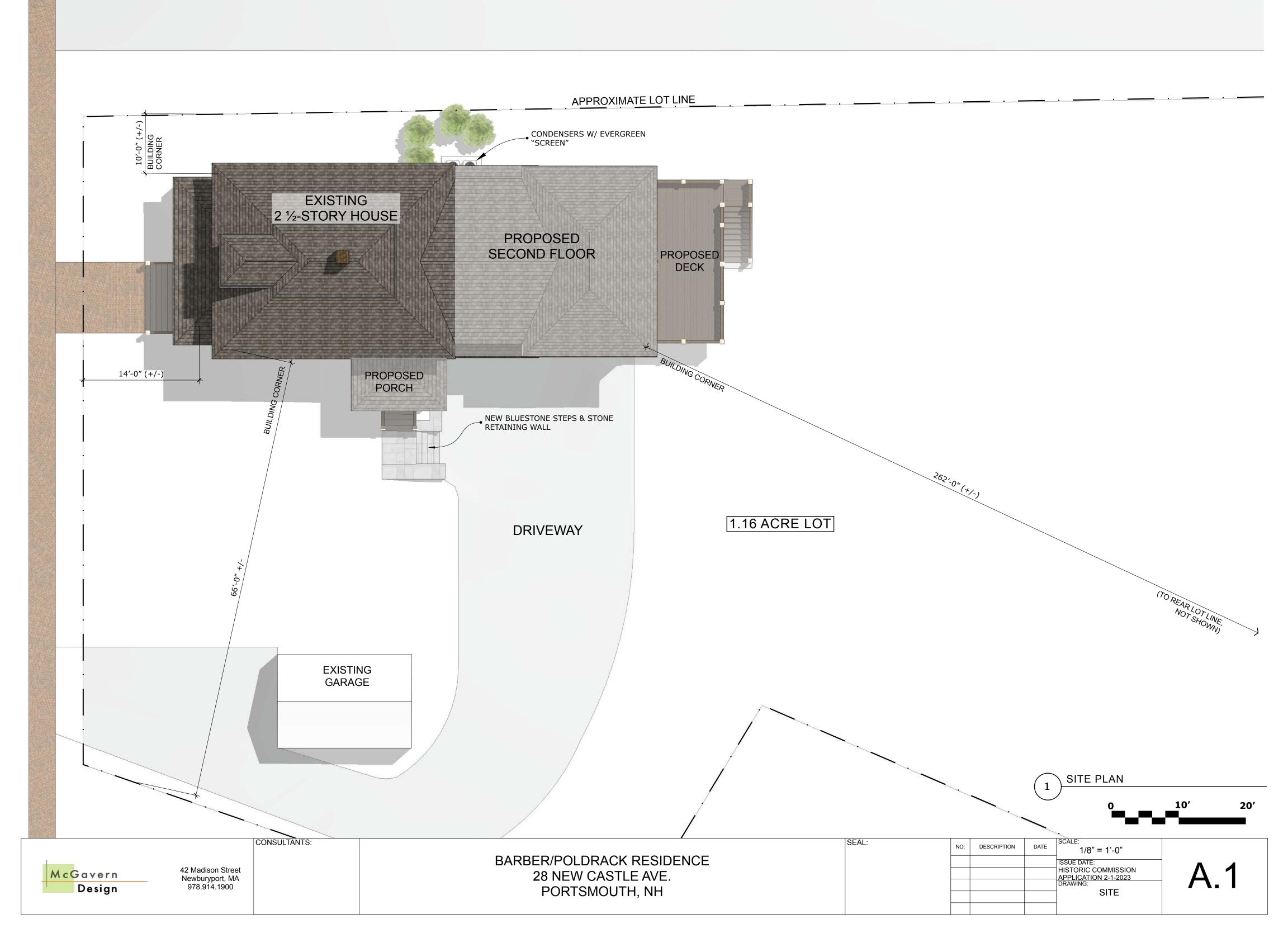
ZONING REGULATIONS

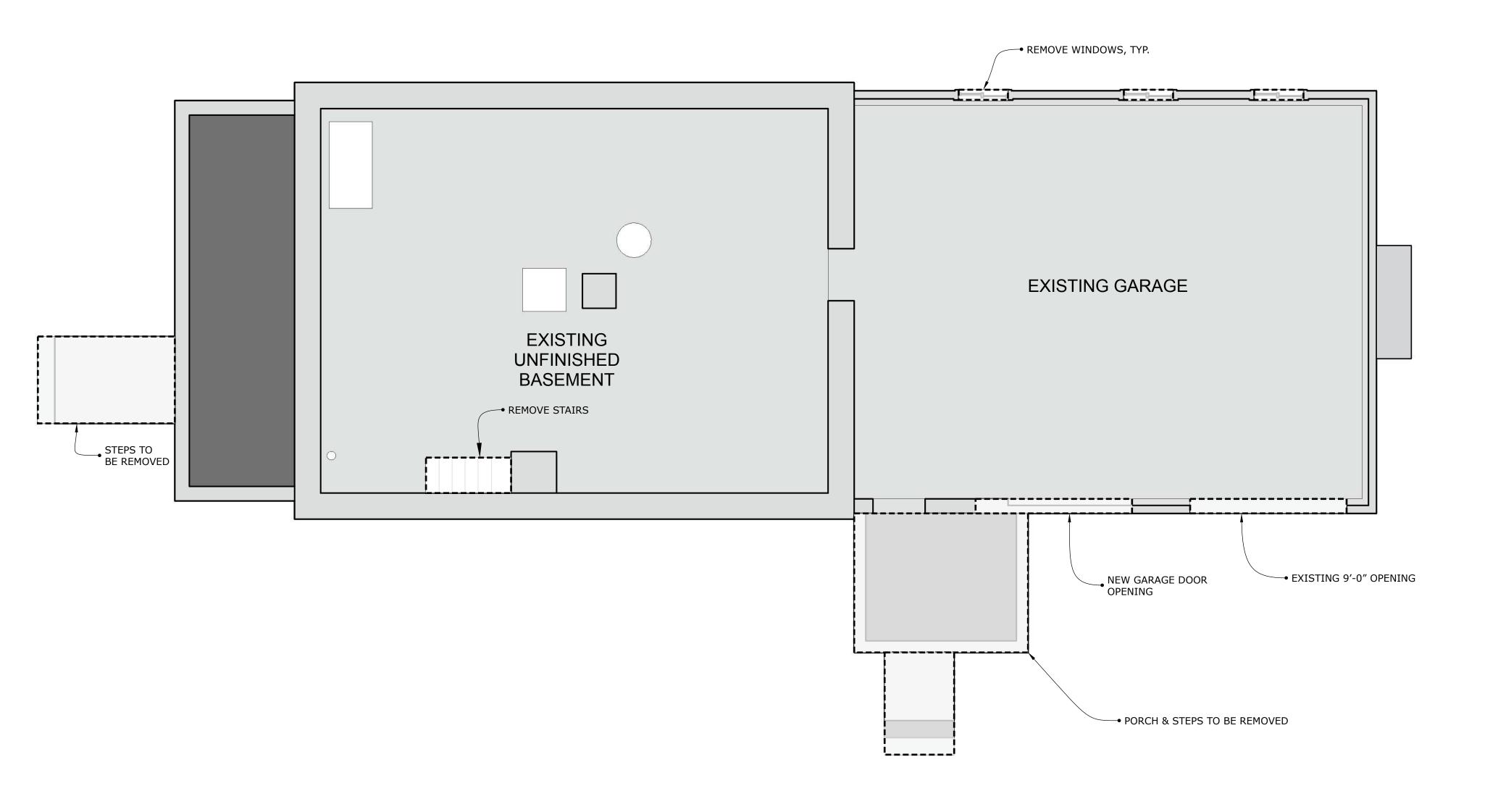
SINGLE FAMILY SRB

LOT SIZE 1.16 ACRES

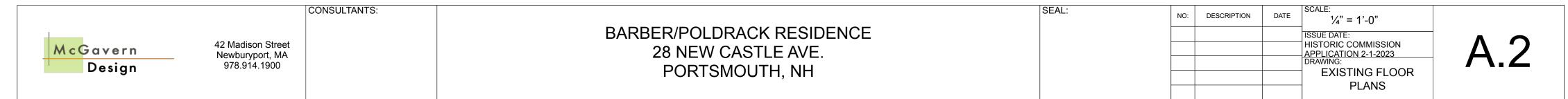
42 Madison Street Newburyport, MA 978.914.1900 BARBER/POLDRACK RESIDENCE 28 NEW CASTLE AVE. PORTSMOUTH, NH

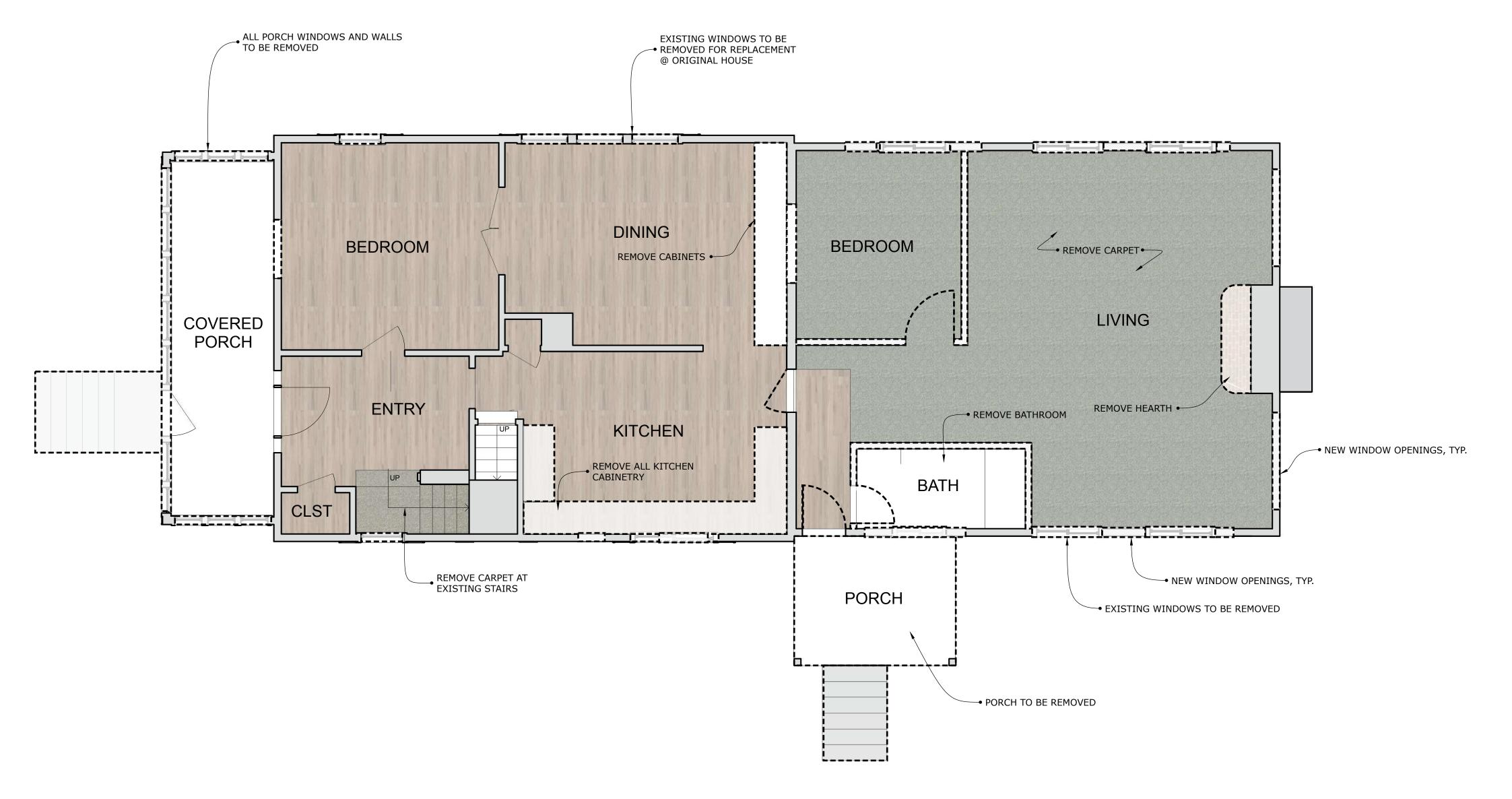
SEAL:	NO:	DESCRIPTION	DATE	SCALE: NTS
				ISSUE DATE:
				HISTORIC COMMISSION APPLICATION 2-1-2023
				DRAWING:
				COVER














BARBER/POLDRACK RESIDENCE
28 NEW CASTLE AVE.
PORTSMOUTH, NH

SEAL:

NO: DESCRIPTION DATE 1/4" = 1'-0"

SISULTANTS:

NO: DESCRIPTION DATE 1/4" = 1'-0"

SISULTANTS:

PLANS

SEAL:

NO: DESCRIPTION DATE 1/4" = 1'-0"

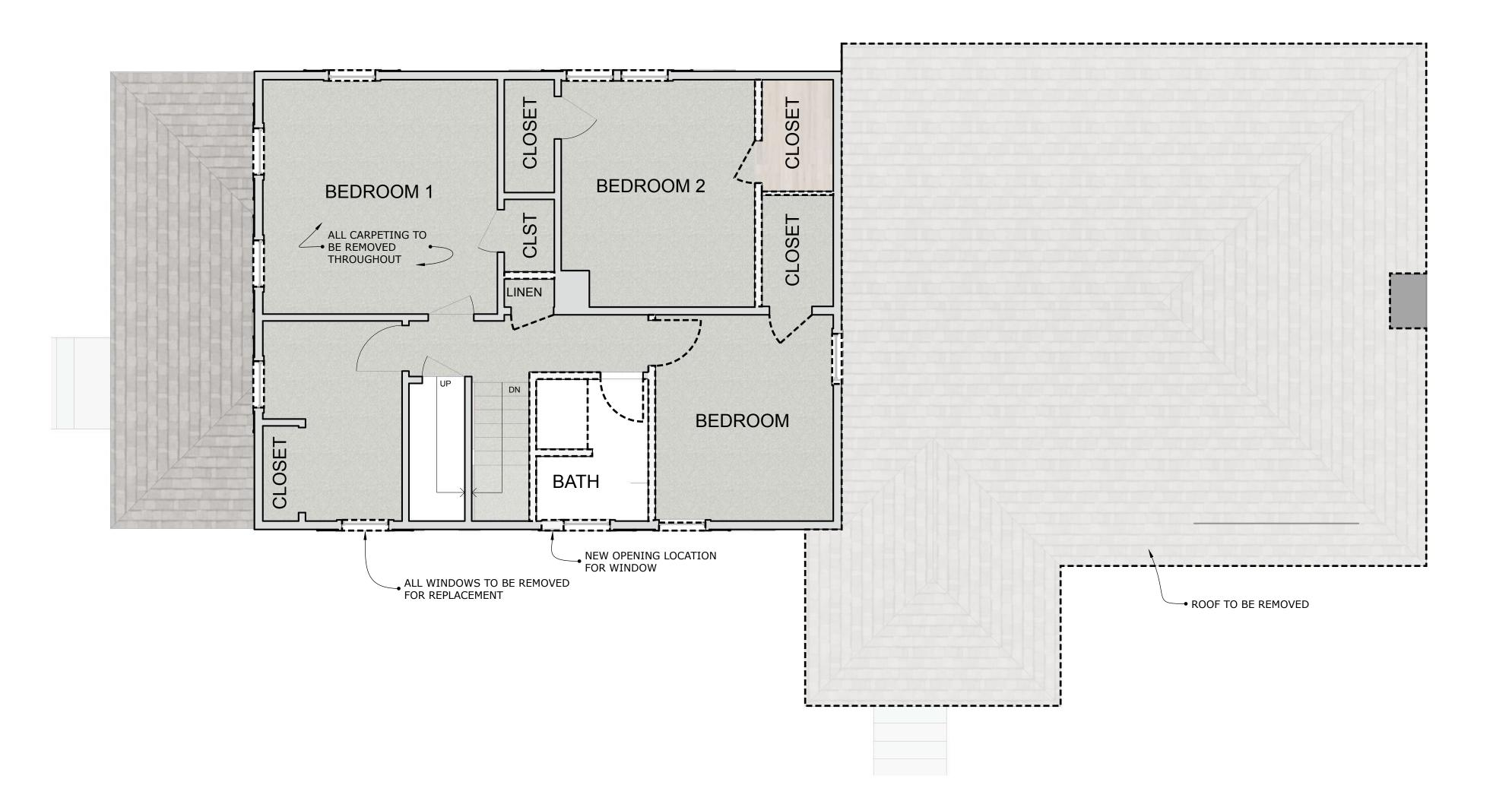
SISULTANTS:

PLANS

APPLICATION 2-1-2023

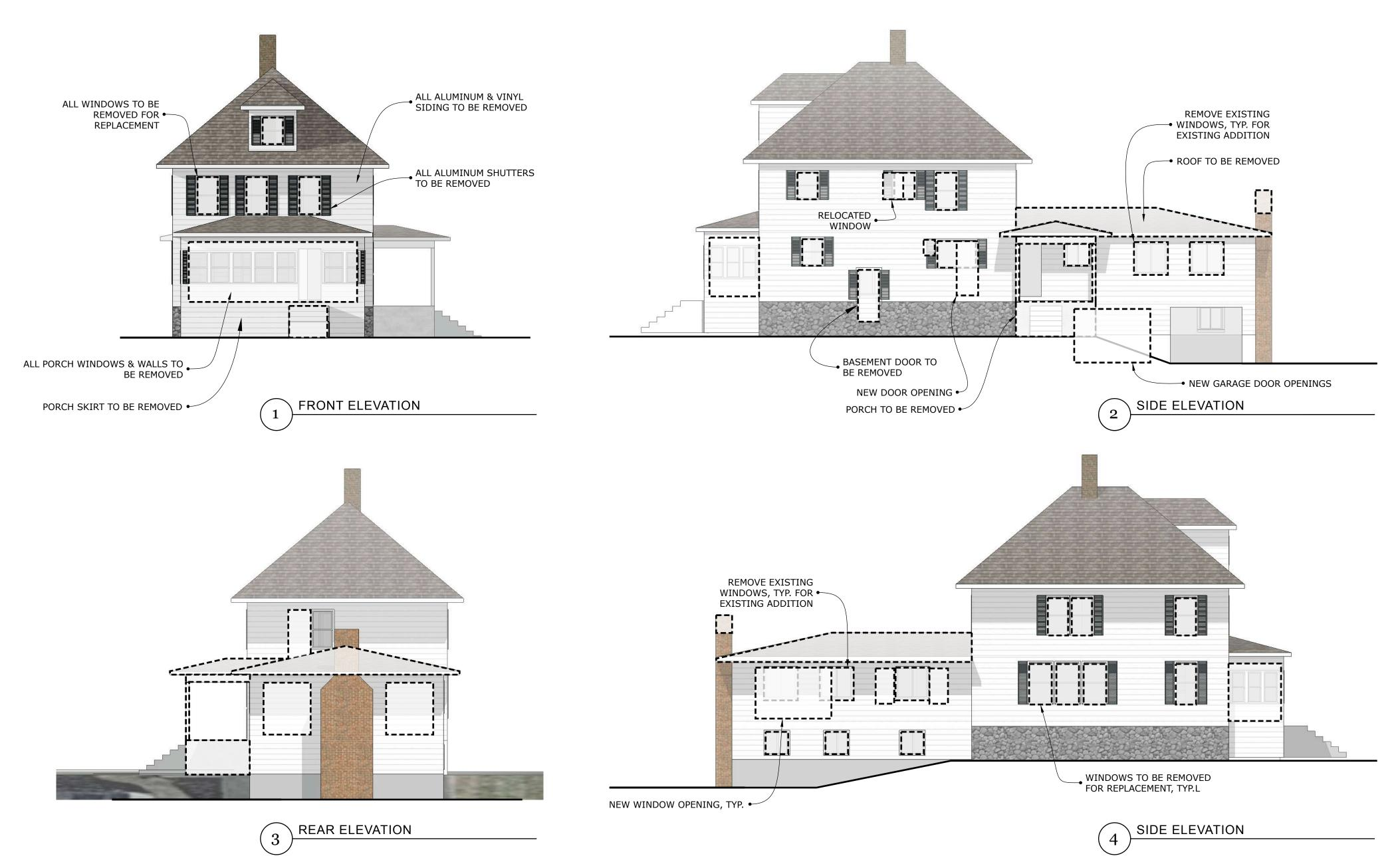
DRAWING:
PLANS


EXISTING WALLS





McGavern 42 Madison Street Newburyport, MA 978 914 1900	BARBER/POLDRACK RESIDENCE 28 NEW CASTLE AVE.	SEAL:	NO: DESCRIPTION	DATE SCALE: 1/4" = 1'-0" ISSUE DATE: HISTORIC COMMISSION APPLICATION 2-1-2023 DRAWING:	A.4
Design 978.914.1900	PORTSMOUTH, NH			EXISTING FLOOR PLANS	/ \. -







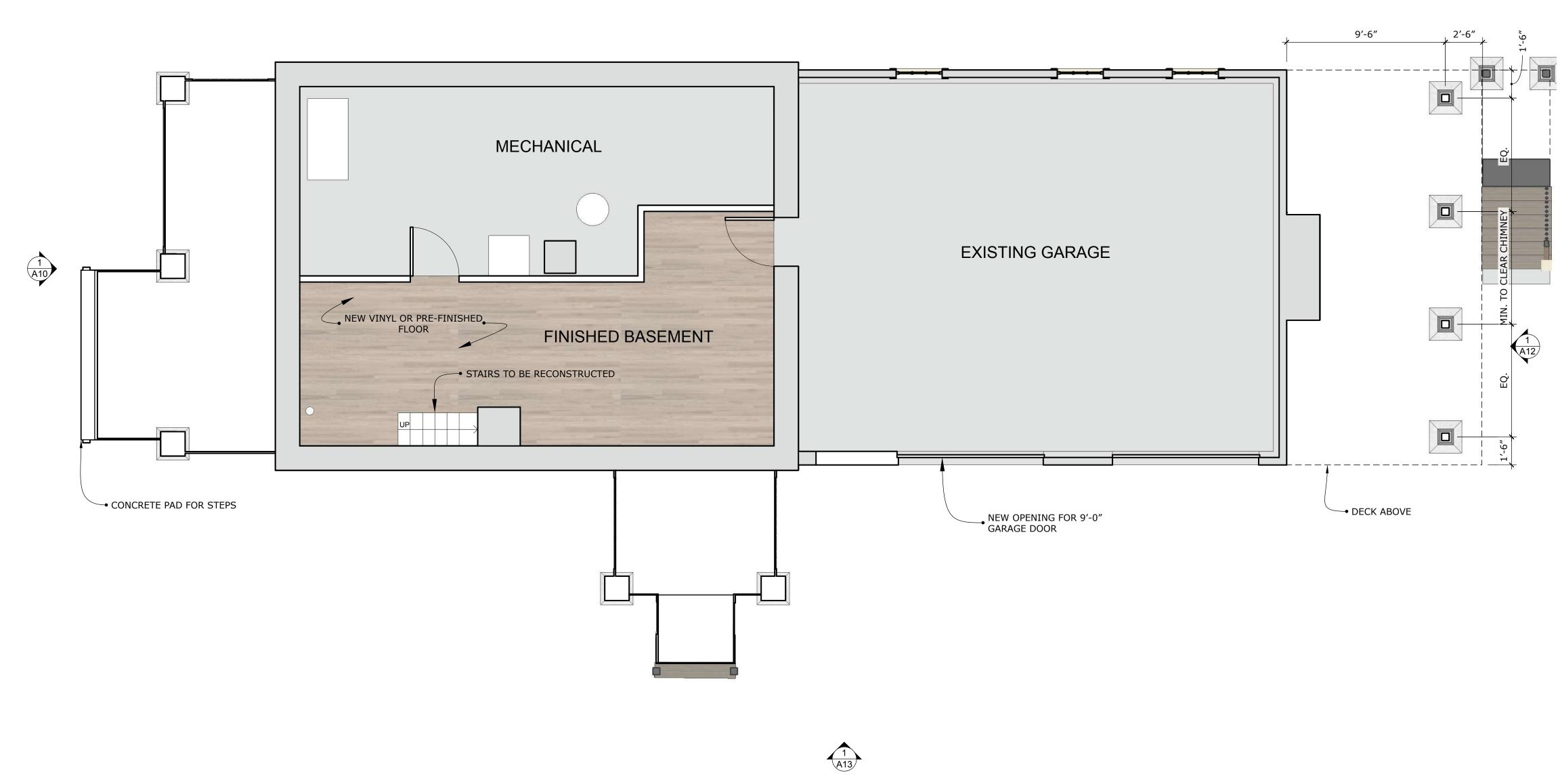
42 Madison Street Newburyport, MA 978.914.1900 CONSULTANTS:

BARBER/POLDRACK RESIDENCE 28 NEW CASTLE AVE. PORTSMOUTH, NH

NO:	DESCRIPTION	DATE	SCALE: 1/8" = 1'-0"	
			ISSUE DATE:	
			HISTORIC COMMISSION	
			APPLICATION 2-1-2023	
			DRAWING:	
			EXISTING EXTERIOR	
			ELEVATIONS	
			LLLVAIIONS	1

SEAL:







BARBER/POLDRACK RESIDENCE

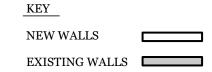
28 NEW CASTLE AVE.
PORTSMOUTH, NH

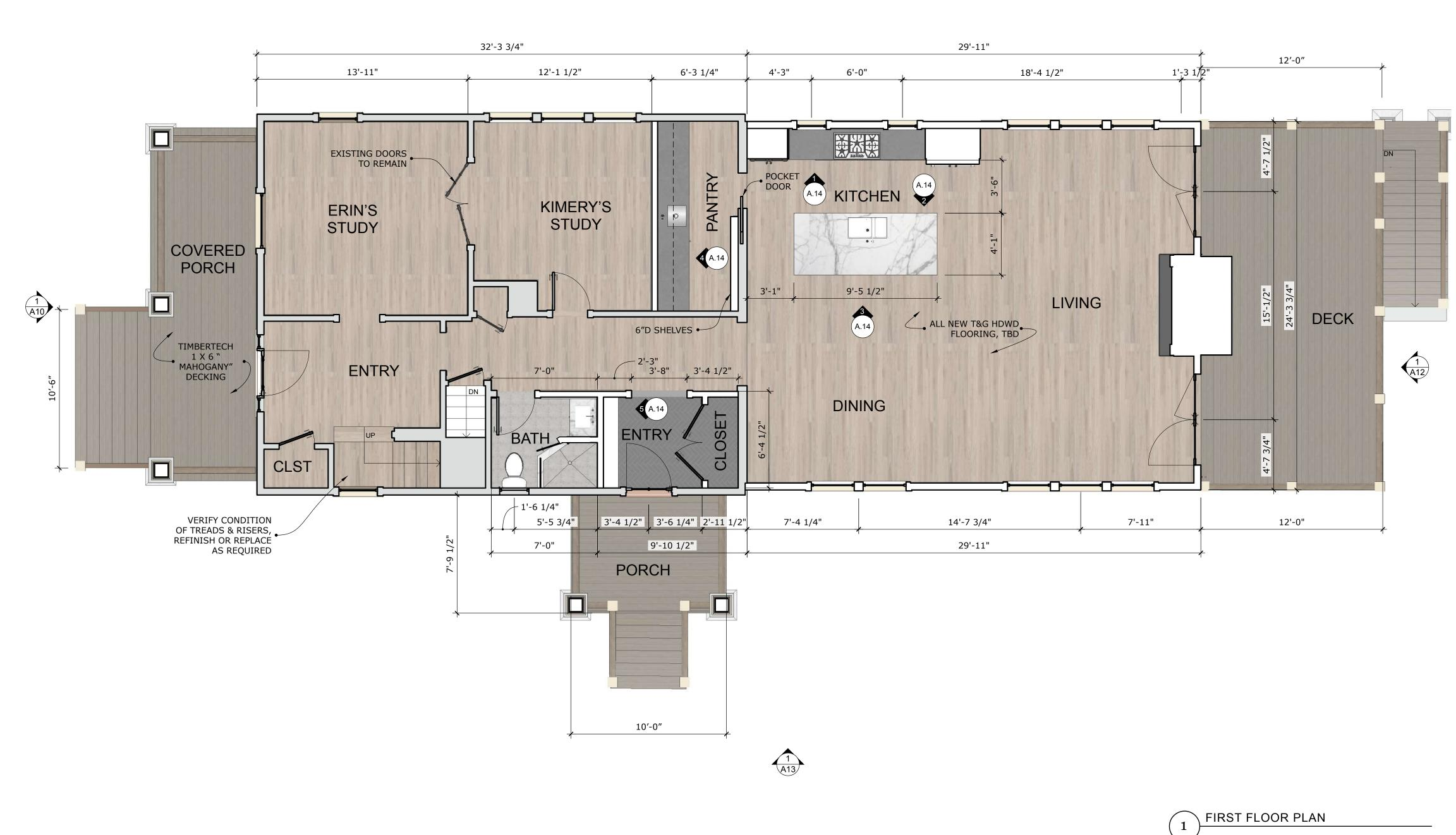
SEAL:

No: DESCRIPTION DATE SCALE:
1/4" = 1'-0"
SEAL:

No: DESCRIPTION DATE SCALE:
1/4" = 1'-0"
SEAL:
1



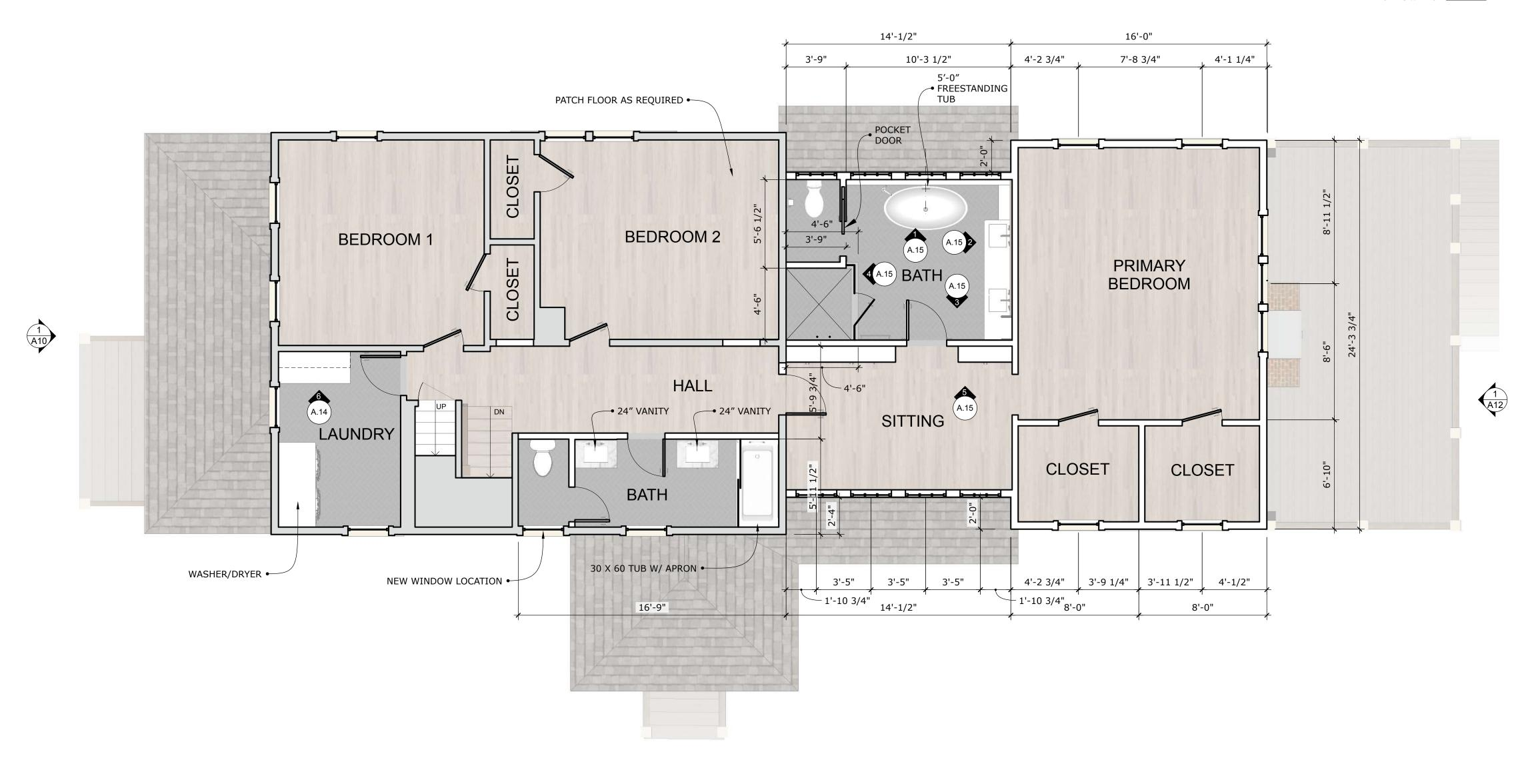




					•
McGavern Design 42 Madison Street Newburyport, MA 978.914.1900	CONSULTANTS:	BARBER/POLDRACK RESIDENCE 28 NEW CASTLE AVE. PORTSMOUTH, NH	NO: DESCRIPTION	DATE SCALE: 1/4" = 1'-0" ISSUE DATE: HISTORIC COMMISSION APPLICATION 2-1-2023 DRAWING: PROPOSED FLOOR PLANS	A.7











BARBER/POLDRACK RESIDENCE

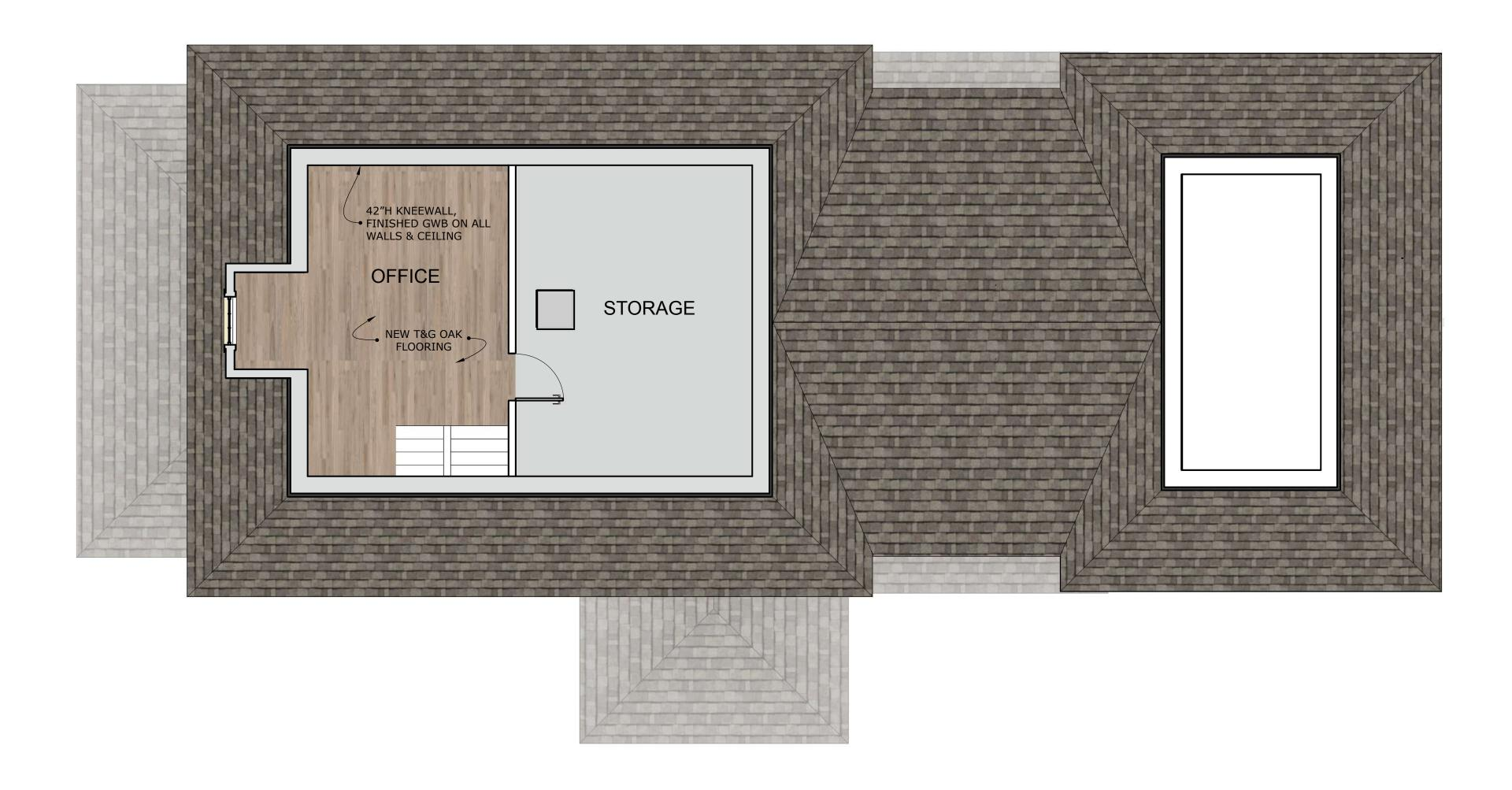
28 NEW CASTLE AVE.

PORTSMOUTH, NH

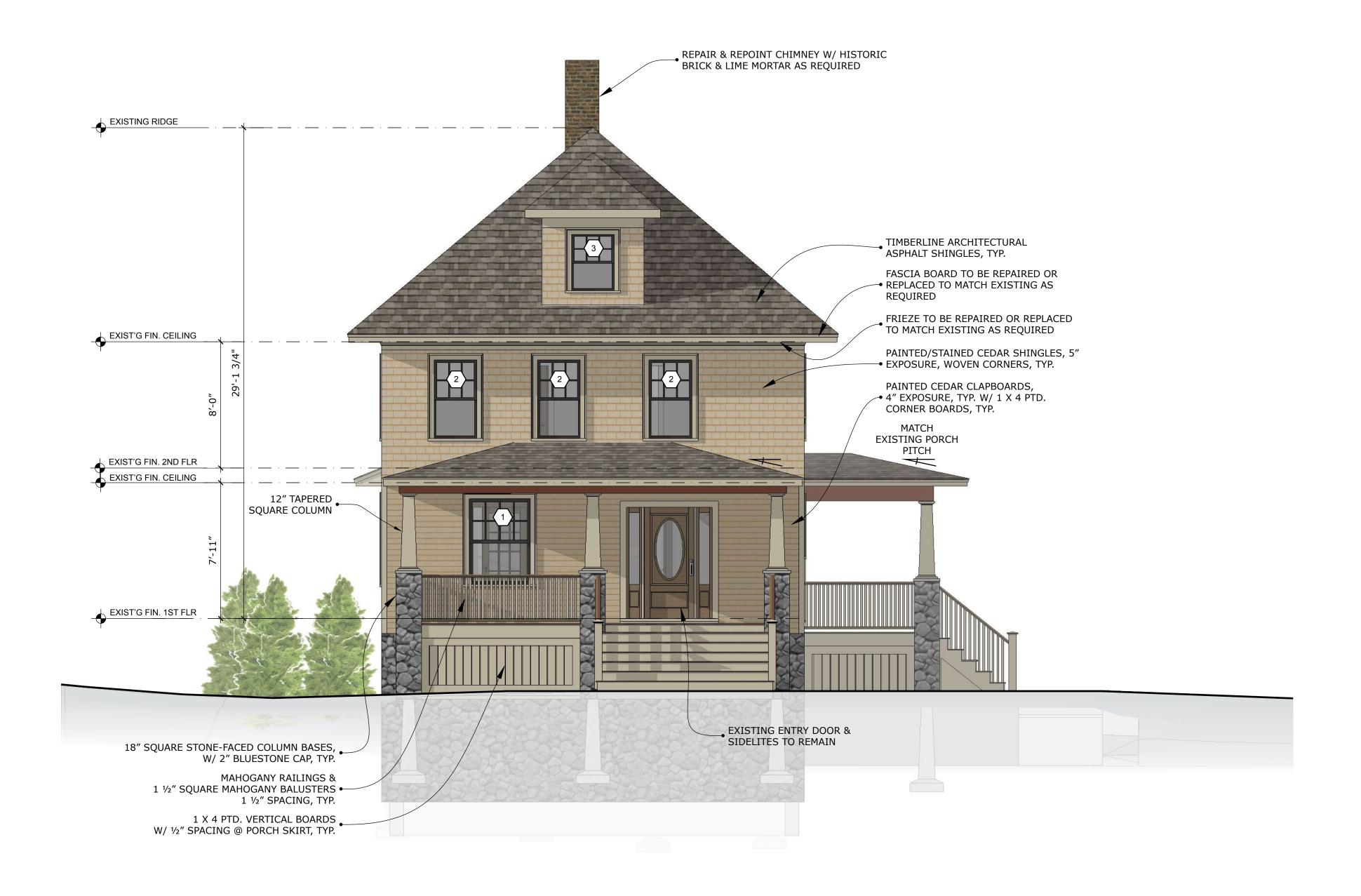
A2 Madison Street Historic commission Application 2-1-2023
DRAWING:
PROPOSED FLOOR PLANS

CONSULTANTS:

SCALE:
1/" = 1'-0"
| ISSUE DATE:
HISTORIC COMMISSION APPLICATION 2-1-2023
DRAWING:
PROPOSED FLOOR PLANS



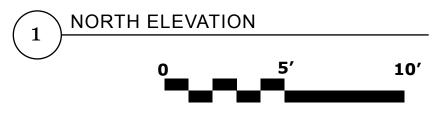




GENERAL NOTES:

1 SEE A.16 FOR WINDOW & EXTERIOR DOOR SCHEDULE

SEAL:



McGavern Design

42 Madison Street Newburyport, MA 978.914.1900 CONSULTANTS:

BARBER/POLDRACK RESIDENCE 28 NEW CASTLE AVE. PORTSMOUTH, NH

NO:	DESCRIPTION	DATE	SCALE: 1/4" = 1'-0"	
			ISSUE DATE:	
			HISTORIC COMMISSION	
			APPLICATION 2-1-2023	
			DRAWING:	
			PROPOSED EXTERIOR	
			ELEVATIONS	
			ELEVATIONS	



BARBER/POLDRACK RESIDENCE

42 Madison Street Newburyport, MA 978.914.1900

BARBER/POLDRACK RESIDENCE

28 NEW CASTLE AVE.

PORTSMOUTH, NH

SEAL:

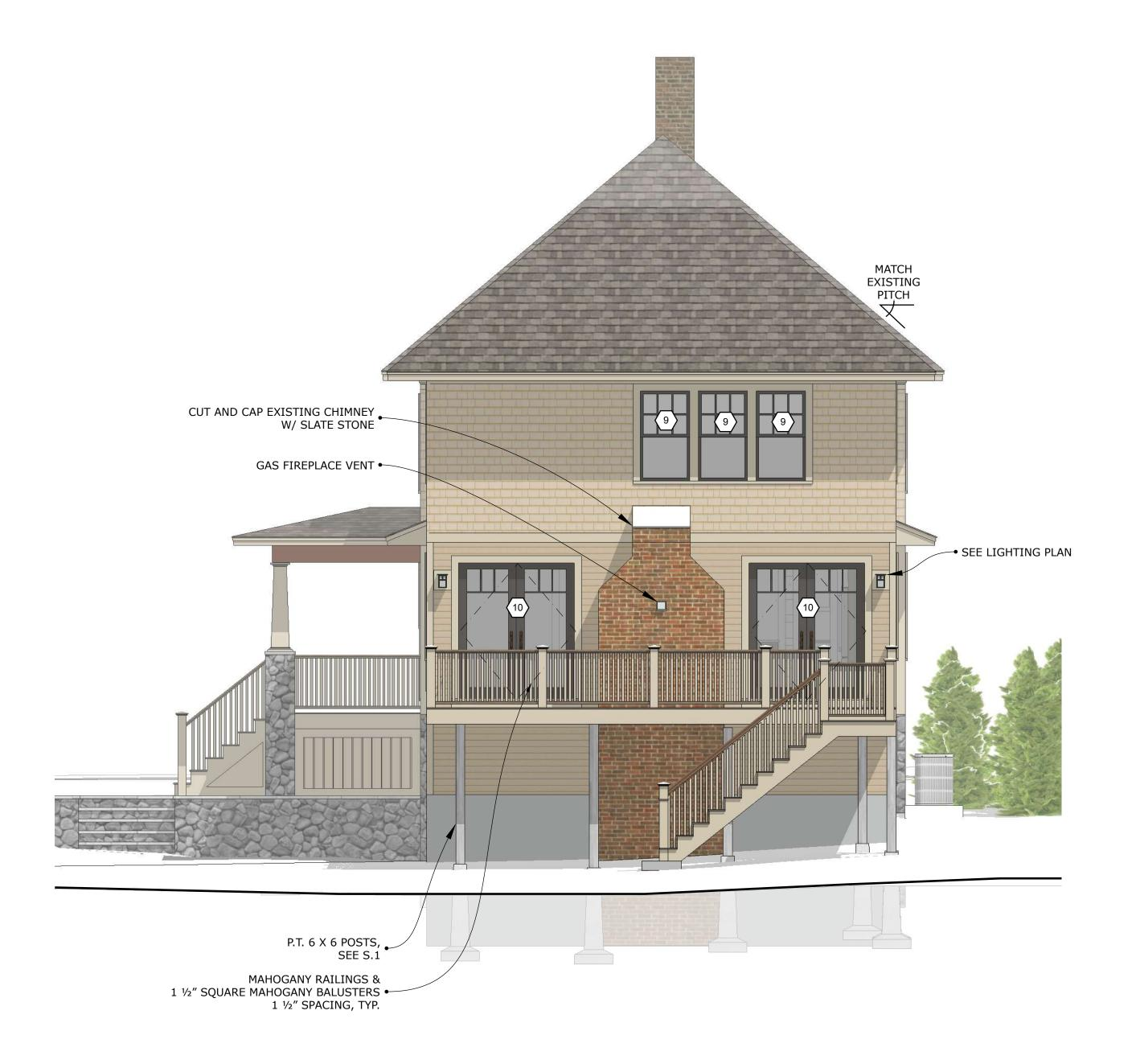
NO: DESCRIPTION DATE 1'-0"

ISSUE DATE:

HISTORIC COMMISSION APPLICATION 21-2023
DRAWING:

PROPOSED EXTERIOR
ELEVATIONS

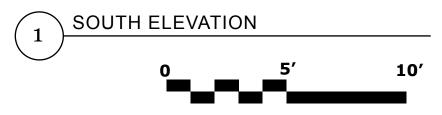
A 11



GENERAL NOTES:

1 SEE A.16 FOR WINDOW & EXTERIOR DOOR SCHEDULE

SEAL:



McGavern Design

42 Madison Street Newburyport, MA 978.914.1900 CONSULTANTS:

BARBER/POLDRACK RESIDENCE 28 NEW CASTLE AVE. PORTSMOUTH, NH

NO:	DESCRIPTION	DATE	SCALE: 1/4" = 1'-0"	
			ISSUE DATE:	
			HISTORIC COMMISSION	
			APPLICATION 2-1-2023	
			DRAWING:	
			PROPOSED EXTERIOR	
			ELEVATIONS	



GENERAL NOTES:

1 SEE A.16 FOR WINDOW & EXTERIOR DOOR SCHEDULE

SEAL:



McGavern Design

42 Madison Street Newburyport, MA 978.914.1900 CONSULTANTS:

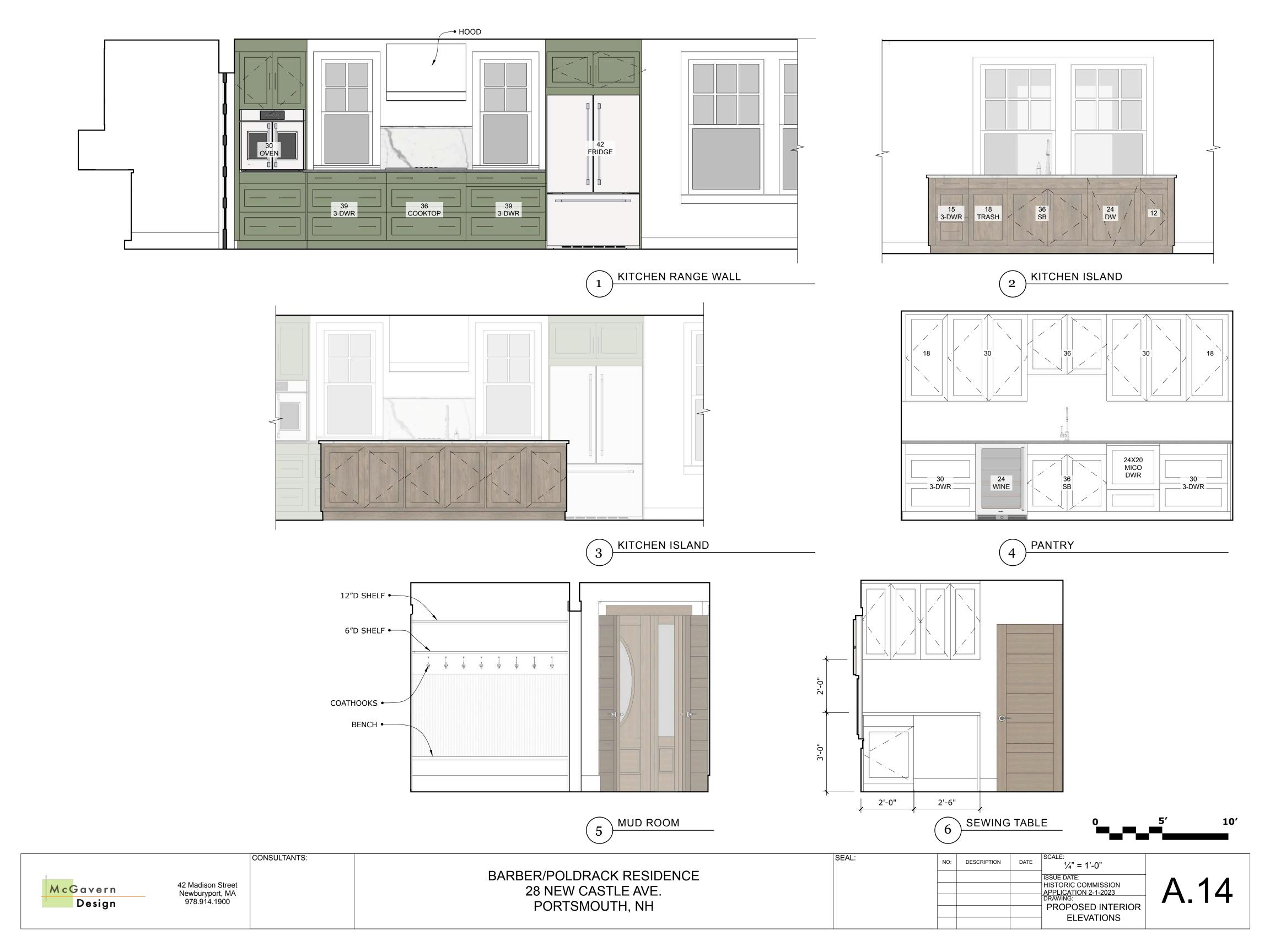
BARBER/POLDRACK RESIDENCE 28 NEW CASTLE AVE. PORTSMOUTH, NH NO: DESCRIPTION

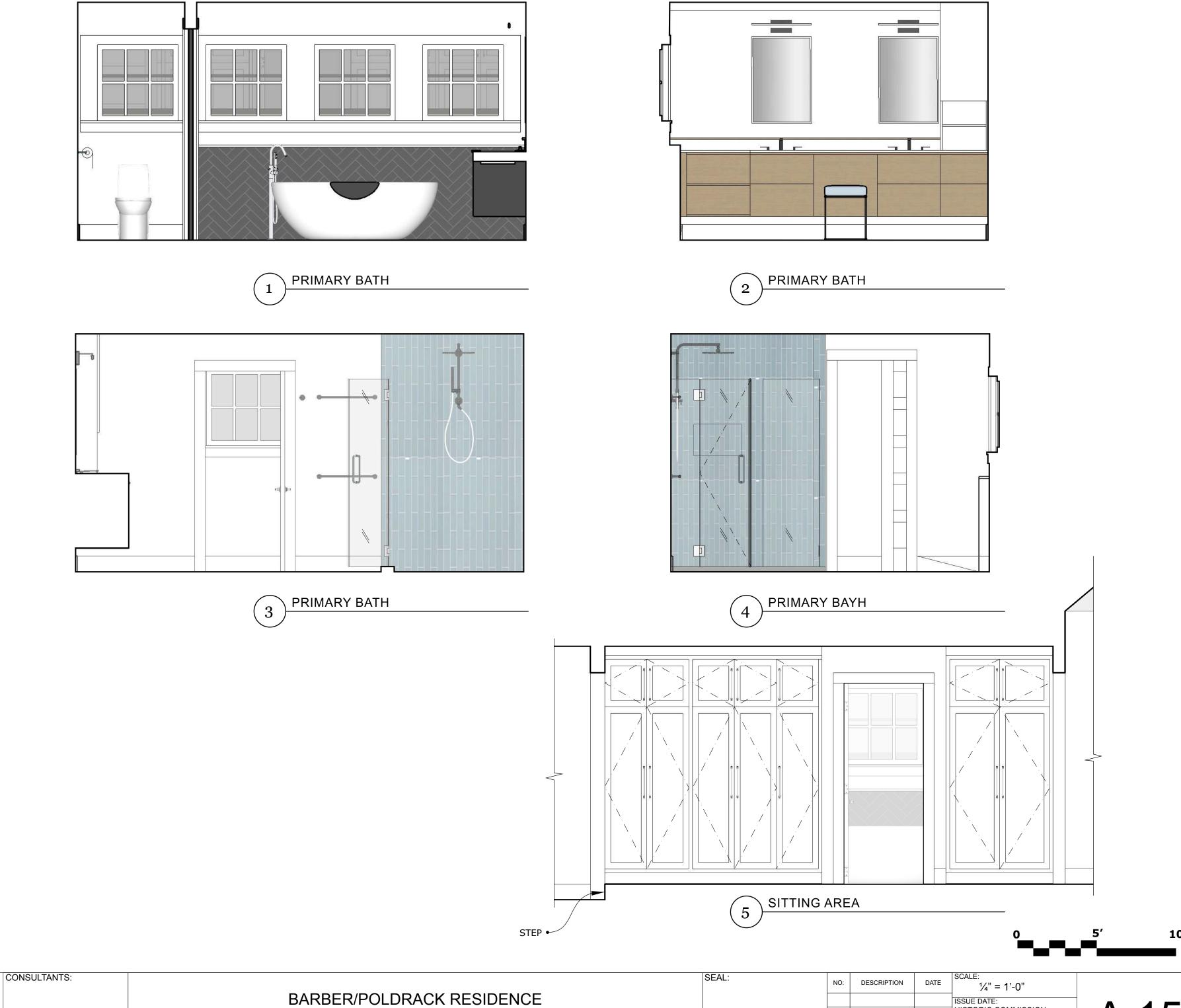
DATE

SCALE:

1/4" = 1'-0"

ISSUE DATE:
HISTORIC COMMISSION
APPLICATION 2-1-2023
DRAWING:
PROPOSED EXTERIOR
ELEVATIONS





McGavern Design

42 Madison Street Newburyport, MA 978.914.1900 BARBER/POLDRACK RESIDENCI 28 NEW CASTLE AVE. PORTSMOUTH, NH NO: DESCRIPTION

DATE

SCALE:

1/4" = 1'-0"

ISSUE DATE:
HISTORIC COMMISSION
APPLICATION 2-1-2023
DRAWING:
PROPOSED INTERIOR
ELEVATIONS

WINDOW & EXTERIOR DOOR SCHEDULE

#	WINDOW		TYPE	MANUF. #	R.O. (W X H)	LITES	GLAZING	NOTES
1		MARVIN	'ELEVATE' DOUBLE HUNG INSERT REPLACEMENT	REPLACEMENT	3′-9″ X 5′-4″ (V.I.F.)	8/1	LOW-E W/ ARGON	FIELD VERIFY EXISTING ROUGH OPENING
2		MARVIN	'ELEVATE' DOUBLE HUNG INSERT REPLACEMENT	REPLACEMENT	2′-8 ″ X 4′-11″ (V.I.F.)	6/1	LOW-E W/ ARGON	FIELD VERIFY EXISTING ROUGH OPENING
3		MARVIN	'ELEVATE' DOUBLE HUNG INSERT REPLACEMENT	REPLACEMENT	2'-8" X 3'-8"	6/1	LOW-E4 W/ ARGON	FIELD VERIFY EXISTING ROUGH OPENING
4	H	MARVIN	ELEVATE AWNING	ELAWN2427	2′-3 5/8″ X 2′-1″	4	LOW-E W/ ARGON	VERIFY TEMPERED GLASS
5		SIMPSON	FIR ENTRY DOOR W/ 3/4 GLAZING 1 3/4"	7504	2′-8″ X 6′-8″	4	LOW-E W/ ARGON	
6		MARVIN	'ELEVATE' TOP SASH COTTAGE DOUBLE HUNG	ELDH3676	3'-0 ½" X 6'-4 ¼"	6/1	LOW-E W/ ARGON	TRIPLE STUD POCKET @ ASSEMBLIES, TEMPERED GLASS
7		MARVIN	'ELEVATE' DOUBLE HUNG	ELD3664	3'-0 ½" X 5'-4 ¼"	6/1	LOW-E4 W/ ARGON	TRIPLE STUD POCKET @ ASSEMBLIES
8		MARVIN	ELEVATE AWNING	ELAWN3327	2′-9″ X 2′-3 5/8″	6	LOW-E4 W/ ARGON	STUD POCKET DETERMINED BY WALL WIDTH
9		MARVIN	'ELEVATE' DOUBLE HUNG	ELDH3256	2'-8 ½" X 4'-8 ¼"	6/1	LOW-E4 W/ ARGON	TRIPLE STUD POCKET @ ASSEMBLIES
10		MARVIN	'ELEVATE' INSWING FRENCH DOOR	ELIFD6070XX	6′-0″ X 7′-2 ½″	4	LOW-E4 W/ ARGON	HARDWARE: SATIN NICKEL HINGES & SATIN NICKEL 'NORTHFIELD' KEYED DOOR HANDLES, NOTE DIVIDED LIGHT PATTERN
11		MARVIN	'ELEVATE' DOUBLE HUNG	ELDH2648	2'-2 ½" X 4'-0 ¼"	4/1	LOW-E4 W/ ARGON	
12		MARVIN	'ELEVATE' DOUBLE HUNG INSERT REPLACEMENT	REPLACEMENT	3'-0 ½" X 5'-4" (V.I.F.)	6/1	LOW-E4 W/ ARGON	FIELD VERIFY EXISTING ROUGH OPENING
13		MARVIN	'ELEVATE' DOUBLE HUNG INSERT REPLACEMENT	REPLACEMENT	2′-8″ X 5′-4″ (V.I.F.)	6/1	LOW-E4 W/ ARGON	FIELD VERIFY EXISTING ROUGH OPENING
14		MARVIN	'ELEVATE' AWNING	ELAWN3335	2′-9″ X 2′-11 5/8″	6	LOW-E4 W/ ARGON	FIELD VERIFY EXISTING ROUGH OPENING
			L WINDOWS AND DOORS TO BE "BR DOWS & DOORS. PROVIDE SIMULATE				SATIN NICKEL S	SASH LOCK AND TILT LATCH.BRIGHT VIEW

SEAL:

A	1 - (Gave	w 10	
	100	Desid		

42 Madison Street Newburyport, MA 978.914.1900

CONSULTANTS:

BARBER/POLDRACK RESIDENCE 28 NEW CASTLE AVE. PORTSMOUTH, NH

NO:	DESCRIPTION	DATE	SCALE: NTS
			ISSUE DATE: HISTORIC COMMISSION
			DRAWING:
			SCHEDULES



McGavern Design

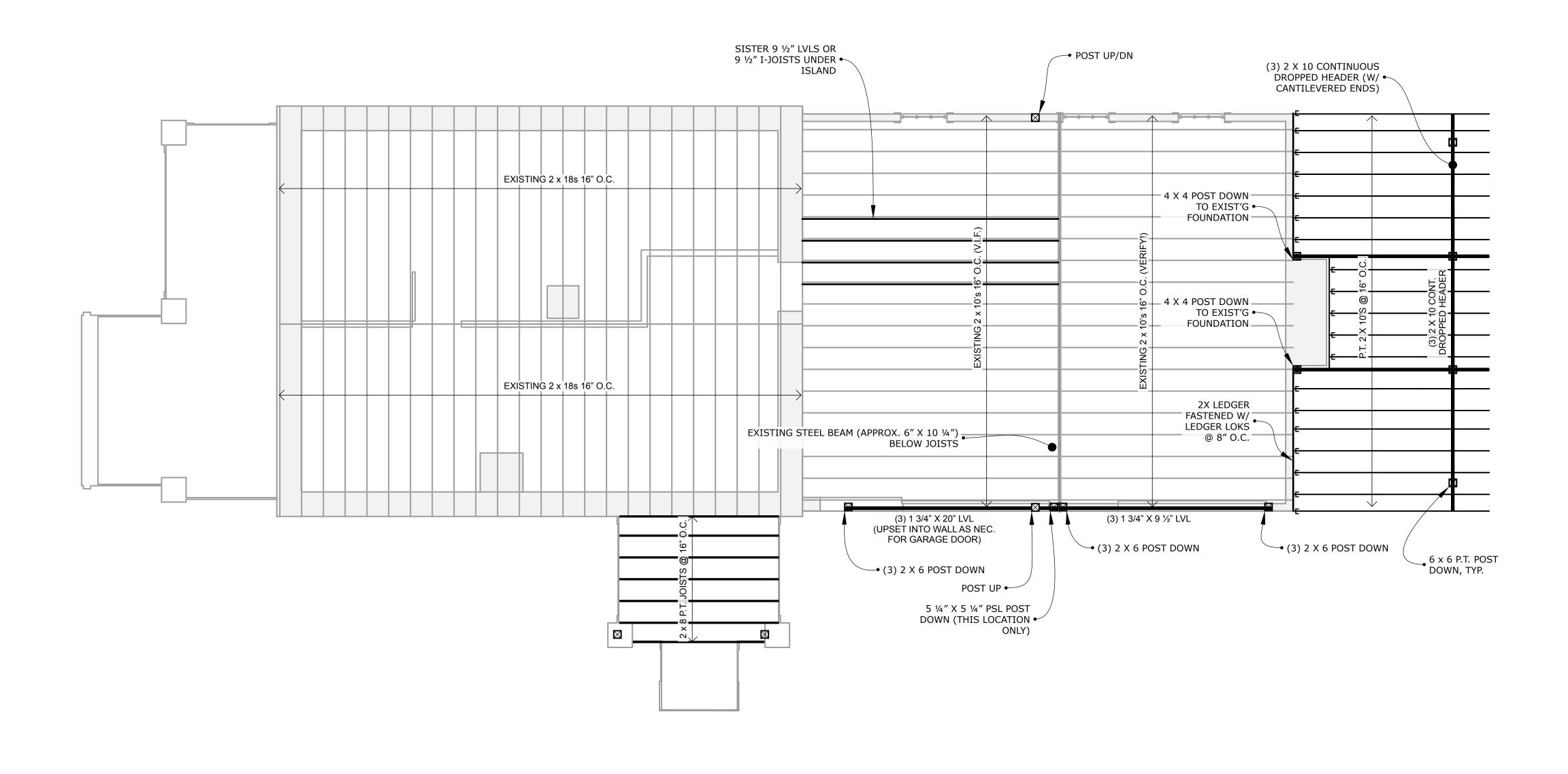
42 Madison Street Newburyport, MA 978.914.1900 BARBER/POLDRACK RESIDENCE 28 NEW CASTLE AVE. PORTSMOUTH, NH NO: DESCRIPTION DATE

SCALE:

NTS

ISSUE DATE:
HISTORIC COMMISSION
APPLICATION 2-1-2023
DRAWING:
PROPOSED INTERIOR
PERSPECTIVES








McGavern Design

42 Madison Street Newburyport, MA 978.914.1900 LISA J. O'DONNELL LJO ENGINNERING, LLC P.O. BOX 888 ESSEX, MA (978) 890-7100

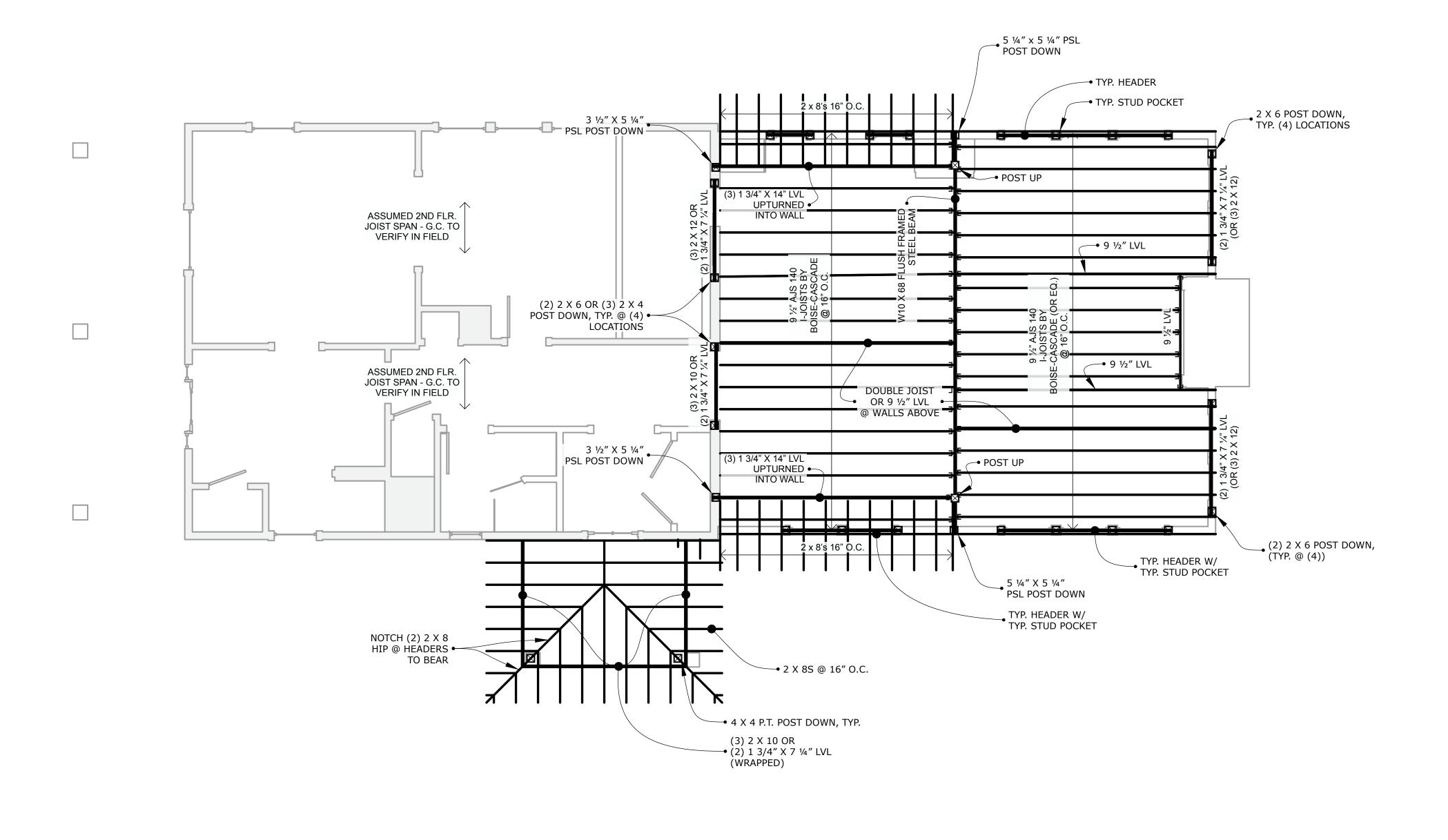
CONSULTANTS:

BARBER/POLDRACK RESIDENCE 28 NEW CASTLE AVE. PORTSMOUTH, NH



NO:	DESCRIPTION	DATE	1/4" = 1'-0"
			ISSUE DATE:
			HISTORIC COMMISSION
			APPLICATION 2-1-2023
			DRAWING:
			FRAMING PLANS

S.1





0 5' 10'

McGavern Design

42 Madison Street Newburyport, MA 978.914.1900 LISA J. O'DONNELL LJO ENGINNERING, LLC P.O. BOX 888 ESSEX, MA (978) 890-7100

CONSULTANTS:

BARBER/POLDRACK RESIDENCE 28 NEW CASTLE AVE. PORTSMOUTH, NH

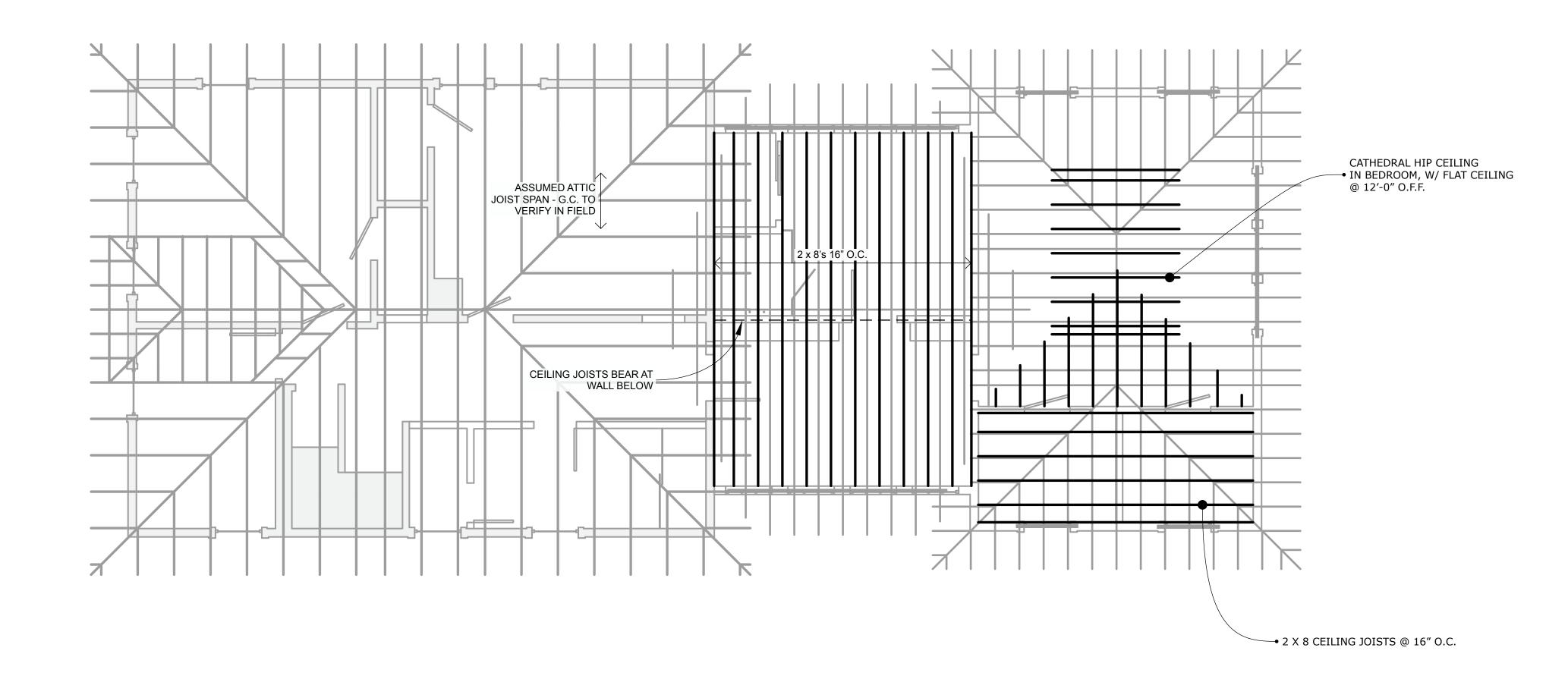
SEAL THE BATH OF MASS	
SEAL LISA J.	NO:
S (STRUCTURAL)	
No. 39117	
A PICOISTERE HE	
The state of the s	
Lisa O'Donnell	

NO: DESCRIPTION DATE

1/4" = 1'-0"

ISSUE DATE:
HISTORIC COMMISSION
APPLICATION 2-1-2023
DRAWING:
FRAMING PLANS

S.2







McGavern Design

42 Madison Street Newburyport, MA 978.914.1900

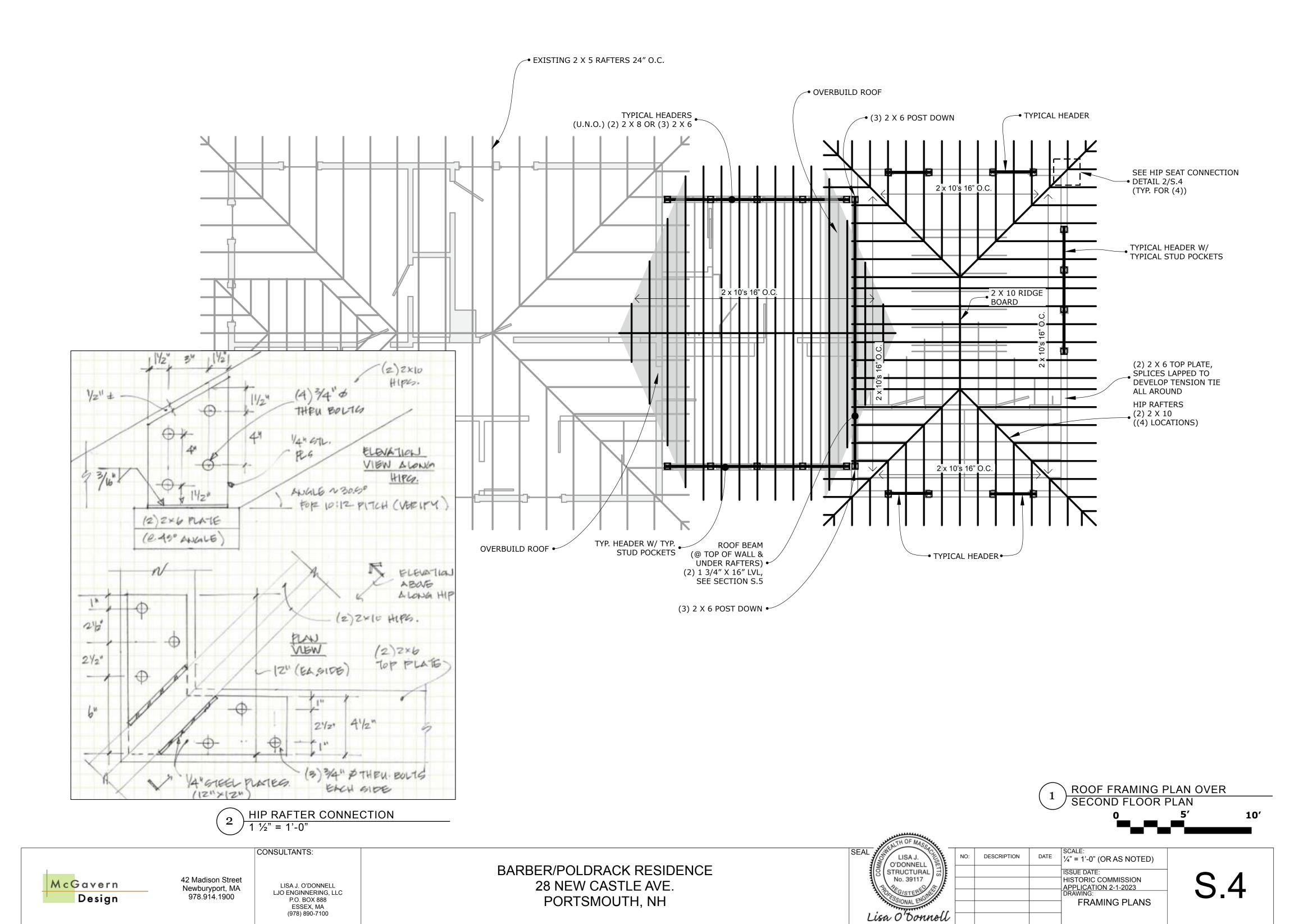
.

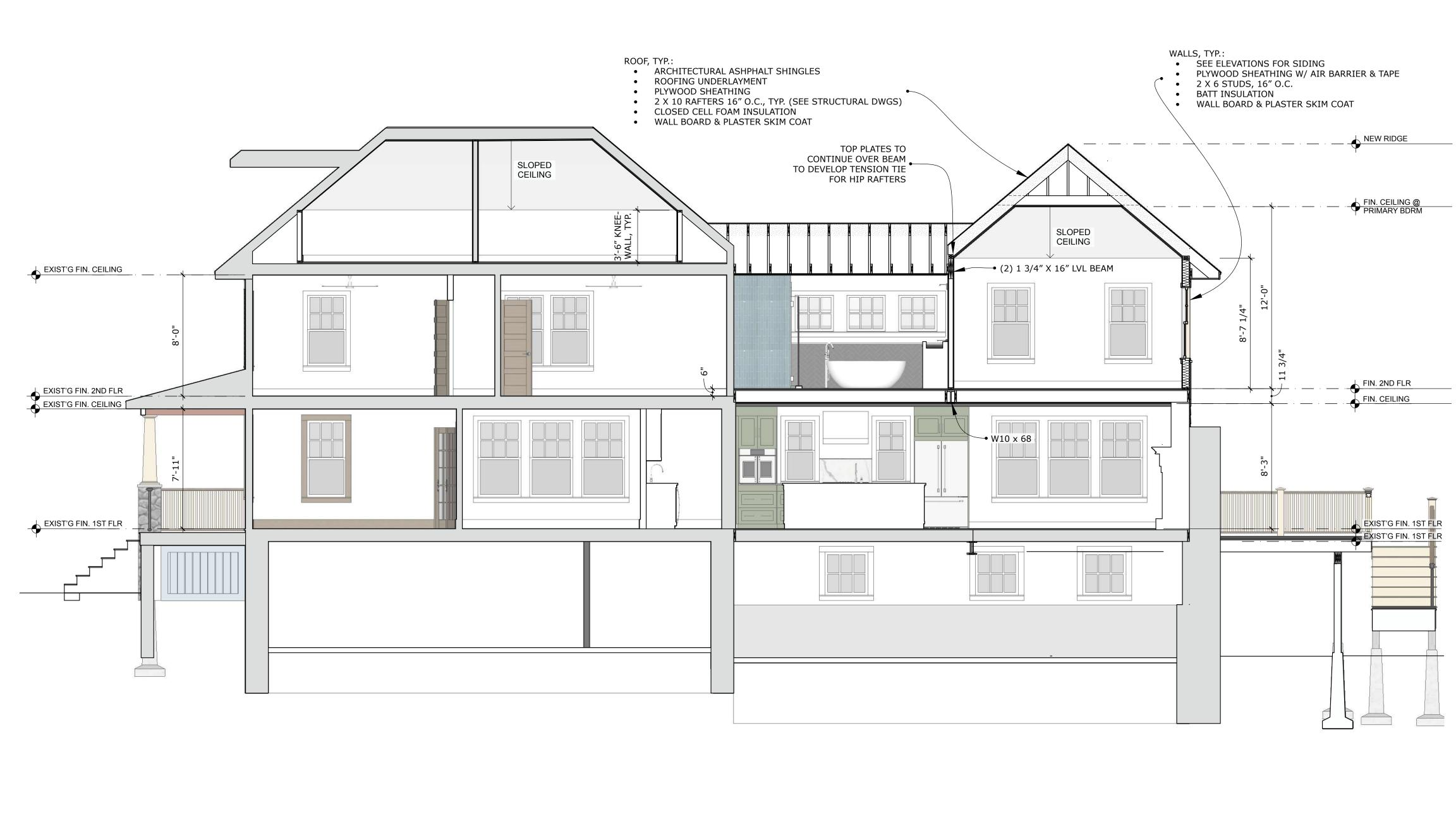
CONSULTANTS:


LISA J. O'DONNELL LJO ENGINNERING, LLC P.O. BOX 888 ESSEX, MA (978) 890-7100 BARBER/POLDRACK RESIDENCE 28 NEW CASTLE AVE. PORTSMOUTH, NH

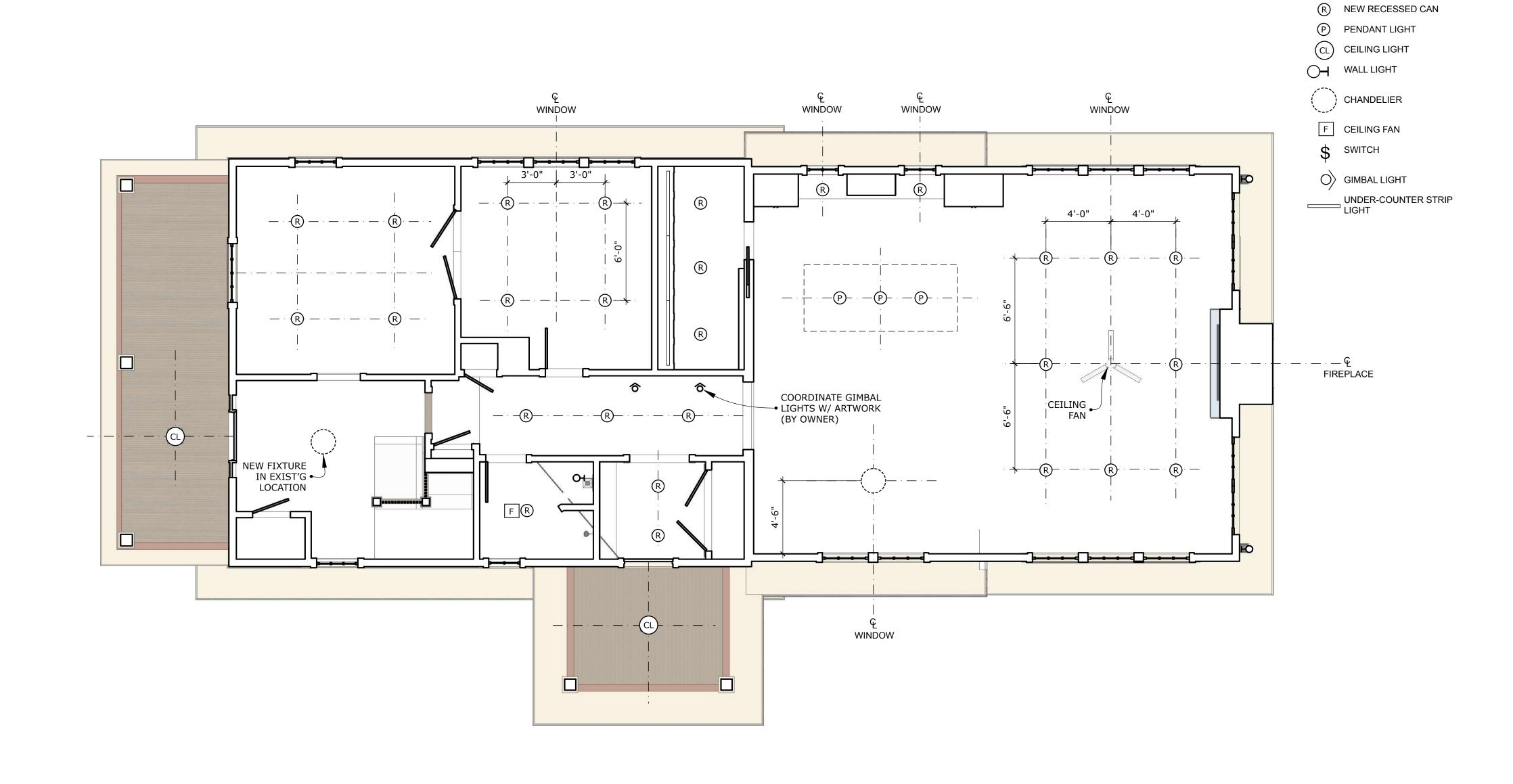


NO:	DESCRIPTION	DATE	1/4" = 1'-0"
			ISSUE DATE:
			HISTORIC COMMISSION
			APPLICATION 2-1-2023 DRAWING:
			FRAMING PLANS
			110 0000000





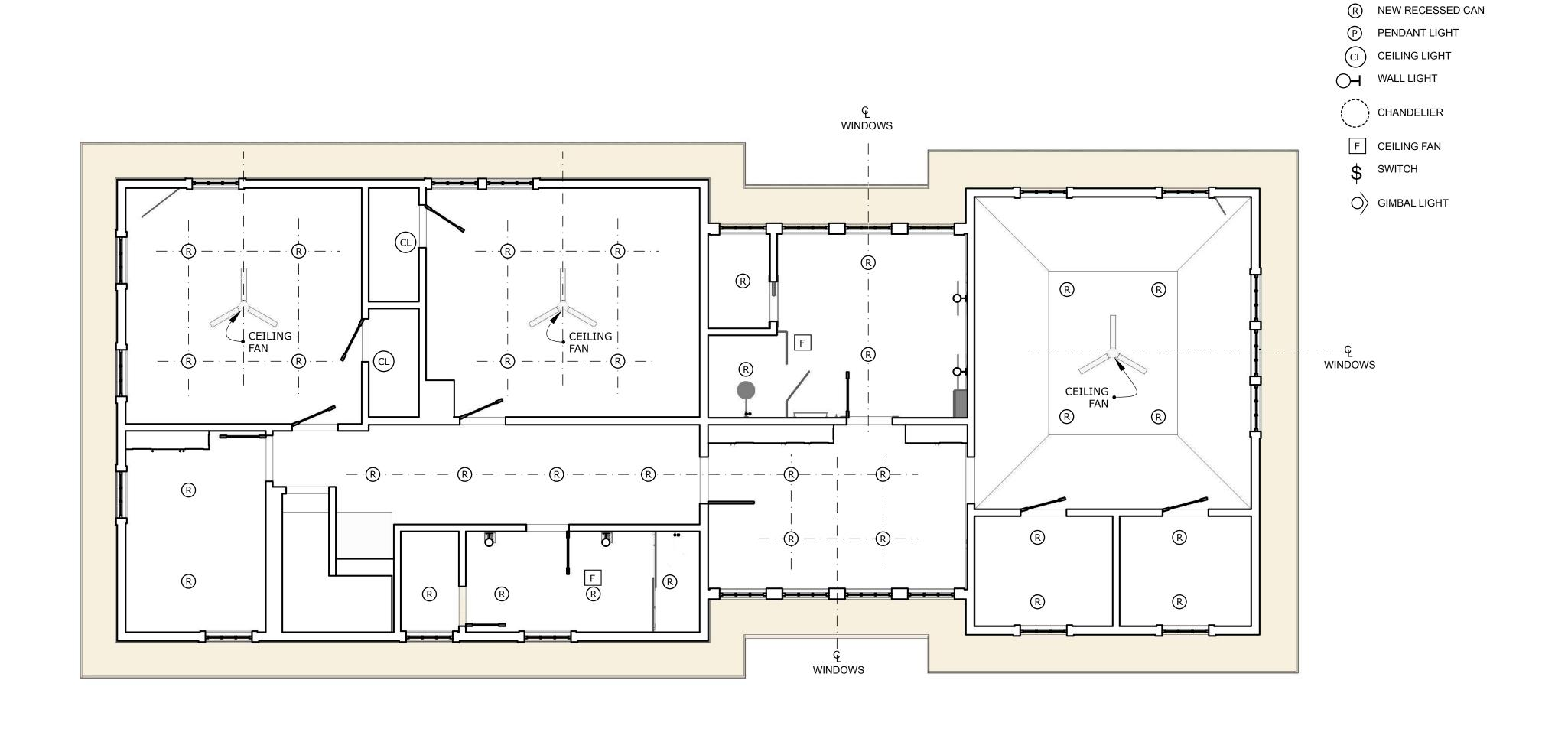






<u>KEY</u>

E EXIST LIGHT





<u>KEY</u>

E EXIST LIGHT