HDC

ADMINISTRATIVE APPROVALS

February 01, 2023

1.	40 Court Street (LUHD-550)	-Recommended Approval
2.	11 Sheafe Street (LUHD-552)	-Request to Postpone
3.	55 Gates Street (LUHD-553)	-Recommended Approval
4.	82 Congress Street (LUHD-569)	- Recommended Approval
5.	85 Daniel Street (LUHD-571)	- Recommended Approval
6.	150 Daniel Street (LUHD-572)	- Recommended Approval
7.	114 Maplewood Avenue (LUHD-573)	- Recommended Approval
8.	33 Bow Street, Unit B (LUHD-575)	-TBD
9.	40 Pleasant Street	-TBD

1. 40 Court Street - Recommended Approval

Background: The applicant is seeking approval for HVAC equipment and screening
Staff Comment: Recommended Approval
Stipulations:
1
2.
3.











MFZ-KJ09NA & MUFZ-KJ09NAHZ 9,000 BTU/H FLOOR-MOUNTED INDOOR UNIT 9,000 BTU/H HYPER-HEATING OUTDOOR UNIT



Job Name:
System Reference:
Date:



 Indoor Unit
 MFZ-KJ09NA

 Outdoor Unit
 MUFZ-KJ09NAHZ

INDOOR UNIT FEATURES

- Floor-mounted indoor unit mounts on the floor or up to 5" above the floor
- · Floor front panel access to the filter for ease of cleaning
- Perfect for difficult areas that may be smaller or don't have usable space on the walls
- · Multiple fan speed options: Low, Medium, High, Powerful, Auto
- · Quiet operation
- · Multi-flow vane for faster heating
- · Multiple control options available:
 - o Hand-held Remote Controller (provided with unit)
 - o kumo cloud® smart device app for remote access
 - o Third-party interface options
 - o Wired or wireless controllers
- · Unit can be recessed mounted into wall

OUTDOOR UNIT FEATURES

· Built-in base pan heater

SPECIFICATIONS: MFZ-KJ09NA & MUFZ-KJ09NAHZ

	Maximum Capacity	BTU/H	14,000	
	Rated Capacity	BTU/H	9,000	
	Minimum Capacity	BTU/H	2,300	
	Maximum Power Input W		1,250	
Cooling at 95°F1	Rated Power Input	W	570	
	Moisture Removal	Pints/h	1.4	
	Sensible Heat Factor		0.79	
	Power Factor [208V / 230V]	%	86.0 / 86.0	
	Maximum Capacity	BTU/H	19,000	
	Rated Capacity	BTU/H	11,000	
	Minimum Capacity	BTU/H	2,900	
Heating at 47°F ²	Maximum Power Input W		2,370	
	Rated Power Input	W	750	
	Power Factor [208V / 230V]	%	94.0 / 94.0	
	Maximum Capacity	BTU/H	13,400	
	Rated Capacity	BTU/H	7,500	
Heating at 17°F³	Maximum Power Input	W	1,860	
	Rated Power Input	W	810	
	Maximum Capacity	BTU/H	11,000	
Heating at 5°F⁴	Maximum Capacity Maximum Power Input	W	1,600	
Heating at -4°F ⁵	Maximum Capacity	BTU/H	9,130	
Heating at -13°F7	1 - 1	BTU/H	7,260	
nealing at -13 F	Maximum Capacity	вто/п	28.2	
	SEER		15.8	
	EER¹			
T#:-:	HSPF [IV]		13.0	
Efficiency	COP at 47°F ²		4.3	
	COP at 17°F at Maximum Capacity³		2.11	
	COP at 5°F at Maximum Capacity ⁴		2.01	
	ENERGY STAR® Certified		Yes	
	Voltage, Phase, Frequency		208/230, 1, 60	
	Guaranteed Voltage Range	V AC	187 - 253	
	Voltage: Indoor - Outdoor, S1-S2	V AC	208/230	
Electrical	Voltage: Indoor - Outdoor, S2-S3	V DC	24	
	Short-circuit Current Rating [SCCR]	kA	5	
	Recommended Fuse/Breaker Size (Oudoor)	A	15	
	Recommended Wire Size [Indoor - Outdoor]	AWG	14	
	Power Supply		Indoor unit is powered by the outdoor unit	
	MCA	A	1.0	
	Fan Motor Full Load Amperage	A	0.62	
	Fan Motor Type		DC Motor	
	Airflow Rate at Cooling, Dry	CFM	138–198–272–360–417	
	Airflow Rate at Cooling, Wet	CFM	117–168–231–306–354	
	Airflow Rate at Heating, Dry	CFM	138–191–254–328–417	
	Sound Pressure Level [Cooling]	dB[A]	21–27–34–41–46	
ndoor Unit	Sound Pressure Level [Heating]	dB[A]	21–27–34–40–46	
	Drain Pipe Size	In. [mm]	5/8 O.D [15]	
	Coating on Heat Exchanger		-	
	External Finish Color		Munsell 1.0Y 9.2/0.2	
	Unit Dimensions	W x D x H: In. [mm]	29-17/32 x 8-15/32 x 23-5/8 [750 x 215 x 600]	
	Package Dimensions	W x D x H: In. [mm]	32-2/16 x 10-3/16 x 27-2/16 [816 x 275 x 693]	
	Unit Weight	Lbs. [kg]	33 [15.0]	
	Package Weight	Lbs. [kg]	41 [18.5]	
Indoor Unit Operating Temperature	Cooling Intake Air Temp [Maximum / Minimum]*	°F	90 DB, 73 WB / 67 DB, 57 WB	
Range	Heating Intake Air Temp [Maximum / Minimum]	°F	80 DB / 70 DB	

NOTES: AHRI Rated Conditions

(Rated data is determined at a fixed compressor speed)

¹Cooling (Indoor // Outdoor) ²Heating at 47°F (Indoor // Outdoor) ³Heating at 17°F (Indoor // Outdoor)

80 DB, 67 WB // 95 DB, 75 WB 70 DB, 60 WB // 47 DB, 43 WB 70 DB, 60 WB // 17 DB, 15 WB

Conditions

⁴Heating at 5°F (Indoor // Outdoor) ⁵Heating at -4°F (Indoor // Outdoor) ⁷Heating at -13°F (Indoor // Outdoor) 70 DB, 60 WB // 5 DB, 4 WB 70 DB, 60 WB // -4 DB, -5 WB 70 DB, 60 WB // -13 DB, -14 WB

^{*}Indoor/Outdoor Unit Operating Temperature Range (Cooling Air Temp [Maximum / Minimum]):

• Applications should be restricted to comfort cooling only; equipment cooling applications are not recommended for low ambient temperature conditions.

^{**}Outdoor Unit Operating Temperature Range (Cooling Thermal Lock-out / Re-start Temperatures; Heating Thermal Lock-out / Re-start Temperatures):

• System cuts out in heating mode to avoid thermistor error and automatically restarts at these temperatures.

SPECIFICATIONS: MFZ-KJ09NA & MUFZ-KJ09NAHZ

	MCA	A	11.0
	MOCP	A	15
	Fan Motor Full Load Amperage	A	0.5
	. 0	W	50
	Fan Motor Output		
	Airflow Rate [Cooling / Heating]	CFM	1074 / 1202
	Refrigerant Control	LEV	
	Defrost Method	Reverse Cycle	
	Sound Pressure Level, Cooling ¹	dB(A)	48
	Sound Pressure Level, Heating ² dB(A)		50
Outdoor Unit	Compressor Type		DC INVERTER-driven Twin Rotary
outdoor orm	Compressor Model		SNB140FQUMT
	Compressor Rated Load Amps	A	8.2
	Compressor Locked Rotor Amps	A	10.3
	Compressor Oil [Type // Charge] oz.		FV50S // 11.8
	External Finish Color	Munsell 3Y 7.8/1.1	
	Base Pan Heater	Built-in	
	Unit Dimensions W x D x H: In. [mm]		31-1/2 x 11-1/4 x 21-5/8 [800 x 285 x 550]
	Package Dimensions	W x D x H: In. [mm]	37 x 14-15/16 x 24-13/16 [940 x 380 x 630]
	Unit Weight	Lbs. [kg]	83 [38]
	Package Weight	Lbs. [kg]	90 [90]
	Cooling Air Temp [Maximum / Minimum]*	°F	115 DB / 14 DB
Outdoor Unit Operating Temperature	Cooling Thermal Lock-out / Re-start Temperatures**	°F	11 / 14
Range	Heating Air Temp [Maximum / Minimum]	°F	75 DB, 65 WB / -13 DB, -14 WB
	Heating Thermal Lock-out / Re-start Temperatures**	°F	-18 / -14
	Maximum Charge Quantity	Lbs, oz	2.0, 10.0
Refrigerant	Initial Charge Quantity	Ft. [m]	25.0 [7.5]
	Additional Refrigerant Charge Per Additional Piping Length	oz./Ft. [g/m]	0.216 [20]
	Gas Pipe Size O.D. [Flared]	In.[mm]	3/8 [9.52]
	Liquid Pipe Size O.D. [Flared]	In.[mm]	1/4 [6.35]
Piping	Maximum Piping Length	Ft. [m]	65 [20]
. •	Maximum Height Difference	Ft. [m]	40 [12]
	Maximum Number of Bends		10

AHRI Rated Conditions (Rated data is determined at a fixed compressor speed)

¹Cooling (Indoor // Outdoor) ²Heating at 47°F (Indoor // Outdoor) ³Heating at 17°F (Indoor // Outdoor)

80 DB, 67 WB // 95 DB, 75 WB 70 DB, 60 WB // 47 DB, 43 WB 70 DB, 60 WB // 17 DB, 15 WB °F °F

Conditions

⁴Heating at 5°F (Indoor // Outdoor) ⁵Heating at -4°F (Indoor // Outdoor) ⁷Heating at -13°F (Indoor // Outdoor)

70 DB, 60 WB // 5 DB, 4 WB 70 DB, 60 WB // -4 DB, -5 WB 70 DB, 60 WB // -13 DB, -14 WB

^{*}Indoor/Outdoor Unit Operating Temperature Range (Cooling Air Temp [Maximum / Minimum]):

• Applications should be restricted to comfort cooling only; equipment cooling applications are not recommended for low ambient temperature conditions.

^{**}Outdoor Unit Operating Temperature Range (Cooling Thermal Lock-out / Re-start Temperatures; Heating Thermal Lock-out / Re-start Temperatures):

• System cuts out in heating mode to avoid thermistor error and automatically restarts at these temperatures.

INDOOR UNIT ACCESSORIES: MFZ-KJ09NA

	BACnet® and Modbus® Interface	PAC-UKPRC001-CN-1
	CN24 Relay Kit	CN24RELAY-KIT-CM3
	IT Extender	PAC-WHS01IE-E
	kumo station® for kumo cloud®	PAC-WHS01HC-E
Control Interface	Lockdown bracket for remote controller	RCMKP1CB
Softior interface	System Control Interface	MAC-334IF-E
	Thermostat Interface	PAC-US444CN-1
	Thermostat Interface	PAC-US445CN-1
	USNAP Adapter	PAC-WHS01UP-E
	Wireless Interface for kumo cloud®	PAC-USWHS002-WF-2
Remote Sensor	Wired Remote Sensor	M21EAA307
Remote Sensor	Wireless temperature and humitity sensor for kumo cloud®	PAC-USWHS003-TH-1
	Deluxe Wired MA Remote Controller [†]	PAR-40MAAU
Vired Remote Controller	Simple MA Remote Controller [†]	PAC-YT53CRAU-J
	Touch MA Controller [†]	PAR-CT01MAU-SB
Vireless Remote Controller	kumo touch™ RedLINK™ Wireless Controller	MHK2
	Blue Diamond (Advanced) Mini Condensate Pump w/ Reservoir & Sensor (208/230V) [recommended]	X87-721
	Blue Diamond (MicroBlue) Mini Condensate Pump (110/208/230V) up to 18,000 BTU/H	X86-003
	Blue Diamond Alarm Extension Cable—6.5 Ft.	C13-192
Condensate	Blue Diamond MultiTank — collection tank for use with multiple pumps	C21-014
	Blue Diamond Sensor Extension Cable — 15 Ft.	C13-103
	Refco Condensate Pump (100-240 VAC) up to 120,000 BTU/H	СОМВІ
	Sauermann Condensate Pump	SI30-230
Disconnect Switch	(30A/600V/UL) [fits 2" X 4" utility box] - Black	TAZ-MS303
DISCOTTIECT SWITCH	(30A/600V/UL) [fits 2" X 4" utility box] - White	TAZ-MS303W
Orain Hose	Flexible Mini-Split Drain Hose	DRX-16
ilter	Anti-allergy Enzyme Filter	MAC-408FT-E
loor Mount Air Guide	Floor Mount Air Guide	MAC-760FD-E
	15' x 1/4" x 15' / 3/8" Lineset (Twin-Tube Insulation)	MLS143812T-15
ineset	30' x 1/4" x 30' / 3/8" Lineset (Twin-Tube Insulation)	MLS143812T-30
-IIIeset	50' x 1/4" x 50' / 3/8" Lineset (Twin-Tube Insulation)	MLS143812T-50
	65' x 1/4" x 65' / 3/8" Lineset (Twin-Tube Insulation)	MLS143812T-65

NOTES:

¹Requires MAC-334IF-E

• M-Series EZ FIT® Recessed Ceiling Cassette, Floor-mount and Wall-mount
Allows indoor units to connect to an MA Controller:

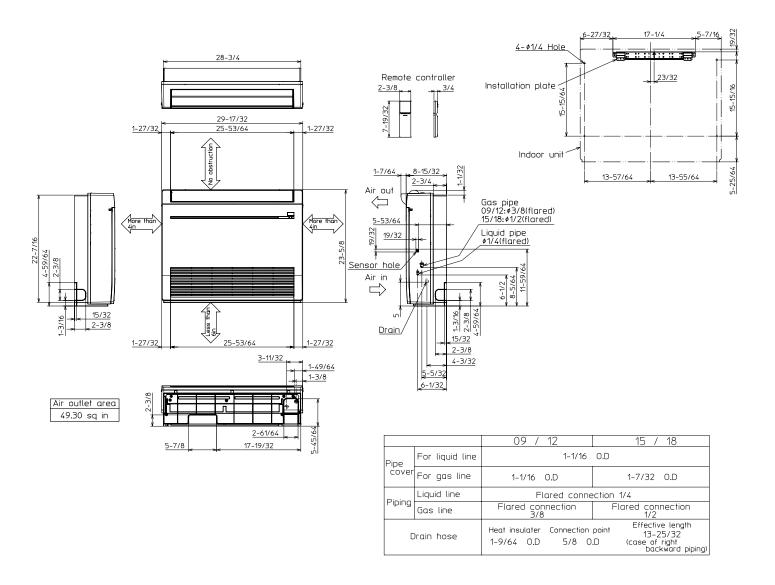
Deluxe MA Remote Controller
Simple MA Controller
Touch MA Controller

OUTDOOR UNIT ACCESSORIES: MUFZ-KJ09NAHZ

Air Outlet Guide	Air Outlet Guide	MAC-881SG
All Outlet Guide	Air Outlet Guide	MAC-886SG-E
	M- & P-Series Maintenance Tool Cable Set	M21EC0397
Control/Service Tool	USB/UART Conversion Cable (Required for all laptop connection)	M21EC1397
Hail Owards	Hail Guard	HG-A7
Hail Guards	Hail Guard	HG-B4
Mini-Split Wire	14 Gauge, 4 wire MiniSplit Cable—250 ft. roll	S144-250
	14 Gauge, 4 wire MiniSplit Cable—50 ft. roll	S144-50
	16 Gauge, 4 wire MiniSplit Cable—250 ft. roll	S164-250
	16 Gauge, 4 wire MiniSplit Cable—50 ft. roll	S164-50
Mounting Pad	Condensing Unit Mounting Pad: 16" x 36" x 3"	ULTRILITE1
	Outdoor Unit 3-1/4 inch Mounting Base (Pair) - Plastic	DSD-400P
	18" Single Fan Stand	QSMS1801M
Stand	24" Single Fan Stand	QSMS2401M
	Condenser Wall Bracket	QSWB2000M-1
	Condenser Wall Bracket - Stainless Steel Finish	QSWBSS
	Outdoor Unit Stand — 12" High	QSMS1201M

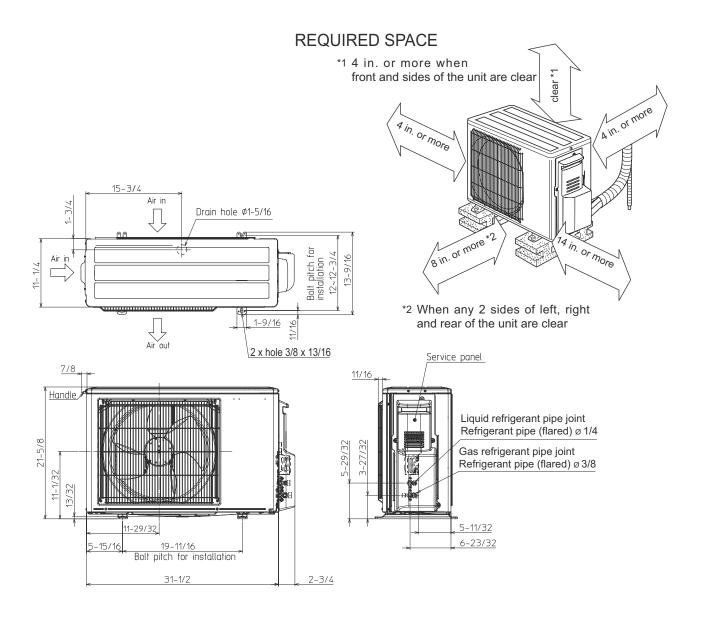
INDOOR UNIT DIMENSIONS: MFZ-KJ09NA

Unit: inch



OUTDOOR UNIT DIMENSIONS: MUFZ-KJ09NAHZ

Unit: inch

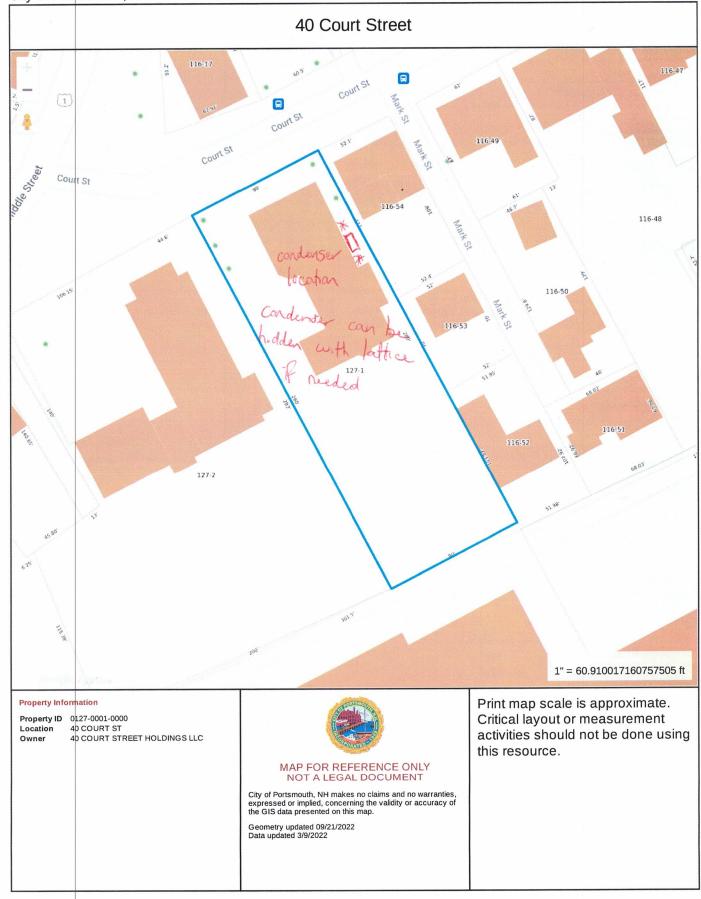


1340 Satellite Boulevard Suwanee, GA 30024 Toll Free: 800-433-4822 www.mehvac.com

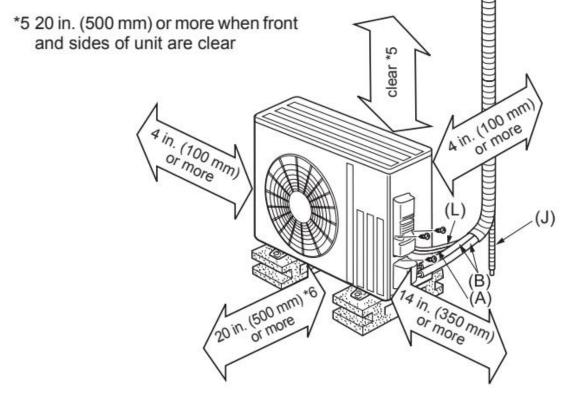




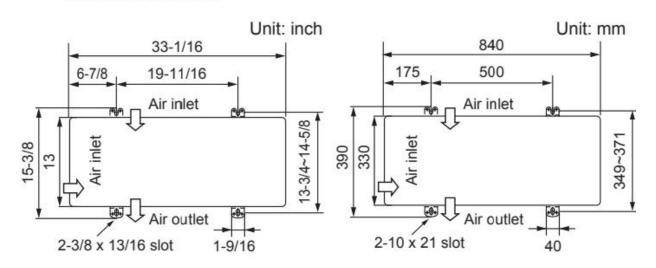




<KJ15/18>



*6 When any 2 sides of left, right and rear of unit are clear



2. 11 Sheafe Street

- Request to Postpone

Background: T	he applicant is seeking approval f	or HVAC equipment,	siding, new	<i>i</i> bulkhead
and roofing.				

Staff Comment: Request to Postpone

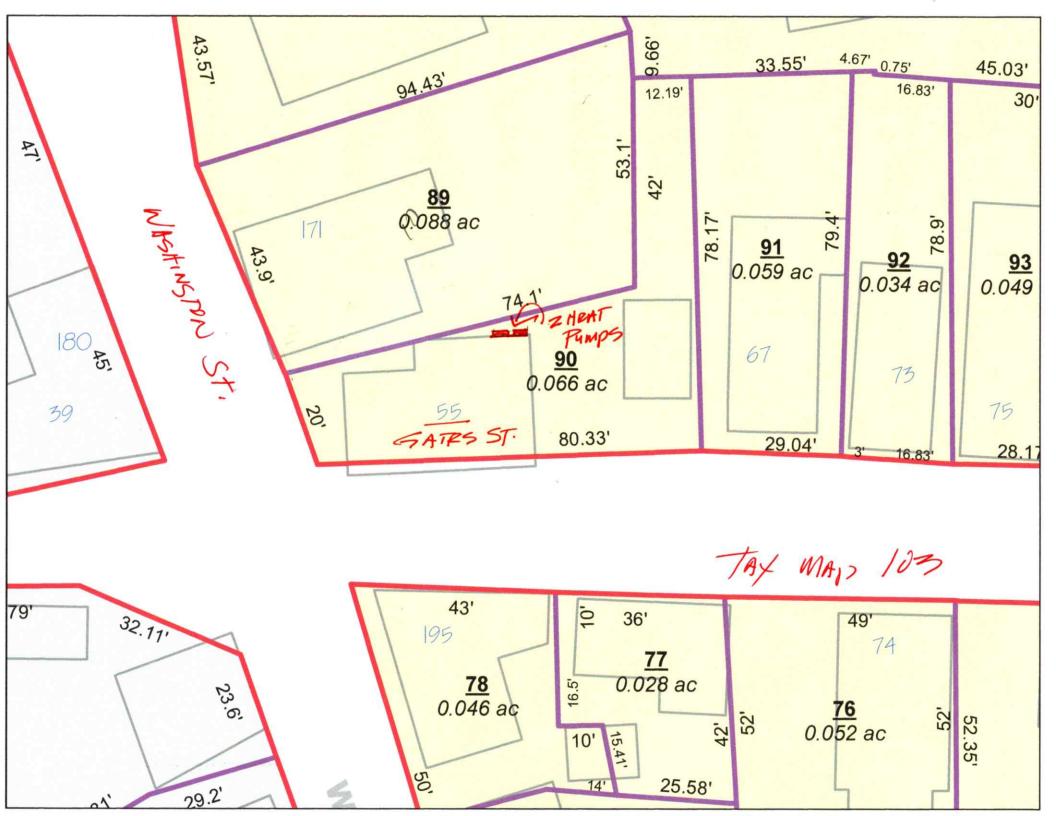
Stipulations:

1.	
2.	
3	

3. 55 Gates Street - Recommended Approval

$\underline{\textbf{Background}} \textbf{: The applicant is seeking approval for HVAC equipment with screening}$
Staff Comment: Recommended Approval
Stipulations:
1
2
2





Samsung "Max Heat" FJM Series, 4 Port Condensing Unit

Job Name	Location		
Purchaser	Engineer		
Submitted to	Reference	Approval	Construction
Unit Designation	Schedule #		

Submitted to _ Unit Designati	on		Reference School	
	Committee 1			
Model	US Code		JXH36S4B	
Woder	Model Number		AJ036BXS4CH/AA	
9	Capacity	Cooling (Btu/h)	34,000 / 39,600	
	(standard / max.)	Heating (Btu/h)	36,000 / 36,600	
	Heating Capacity at 5°F	OA, 70° Indoor DB (Btu/h)	36,600	
	Heating Capacity at -13°F OA, 70° Indoor DB (Btu/h)		25,590	
Performance*	Minimum Cooling Cap		6,500	
	Minimum Heating Capacity (Btu/h)		7,500	
	SEER (Ducted / Mixe		18.0 / 19.0 / 20.0	
	EER (Ducted / Mixed		11.0 / 11.75 / 12.5	
	HSPF (Ducted / Mixed		9.1 / 9.8 / 10.5	
	11-11	(-8/81-)	4 (000 000 (00	
	Voltage	(ø/V/Hz)	1 / 208-230 / 60	
	Nominal Current ¹	Cooling (A)	13.0	
Power	May Breeker	Heating (A)	12.2	
	Max. Breaker	Amps	40	
	Minimum Circuit Amp	acity (A)	36.5	
Dimensions	WXHXD	Inches	37 x 47 5/8 x 13	
2111011310113	Weight	lbs.	192.9	
	Cooling	dB (A)	52	
Noise Level	Heating	dB (A)	55	
0			14 ~ 114.8°F (-5 ~ 46.0°C)	
Operating Temperatures	Cooling			
remperatures	Heating		-13 ~75°F (-25 ~ 24.0°C)	
	High Side		1/4" X 4	
	Low Side (suction)		3/8" X 2 + 1/2" X 2	
Pipe	Maximum Individual Line Set Length		82 ft	
Connections	Maximum Line Set Length (total)		230 ft	
Comiconorio	Maximum Vertical Outdoor to Indoor		49 ft	
	Separation Highest to lowest indoor		25 ft	
	Included Pipe Adapters		2 - 1/2" X 3/8", 2 - 1/2" X 5/8	
	Motor		BLDC With Propeller Fan (2)	
Condenser Fan		Watts / FLA	125 X 2 / 1.28 X 2	
	Output	CFM	3,885	
	1 1 1 1 1 1 1 1 1 1 1 1 1 1 1 1 1 1 1 1		Turin BLDC Detection 1	
Compressor	Туре		Twin BLDC Rotary Inverter	
	RLA	Amps	25.6	
Heat Exchanger	Туре		Aluminum Fin - Copper Tube	
	Туре		R410A	
	Control Method		Electronic Expansion Valve	
Refrigerant	Factory Charge		127 oz	
tomgoran	Charged for		164 ft	
	Additional Refrigerant		0.22 oz/ft over 164 ft	
	W-W DI4		CKN 250	
Accessories	Wall Bracket	Front	CKN-250 WBF-1M2	
Accessories	Wind Baffle	Front Back	WBF-1M2 WBB-2M-B	
		Dack	WDB-ZIVI-B	
	Safety		ETL (UL 1995)	
	AHRI Certification	Non-Ducted	207349920	
Certifications	Number	Ducted	207350085	
		Mixed	207350834	
	ENERGY STAR® Cer	100000700		

Warranty 10 Years compressor, 10 year parts, 1 year limited labor (registration required)

Certified in accordance with the AHRI Unitary Small Air-Source Heat Pumps (USHP) Certification Program which is based on the latest edition of AHRI Standard 210/240. Refer to www.AHRIdirectory.org for current reference numbers.

Rated current is based on highest combination ratio of non-ducted indoor units.

Samsung HVAC maintains a policy of ongoing development, specifications are subject to change without notice.





General Information

- The Samsung Max Heat system shall provide high heating capacity at -13°F outside temperature
- The outdoor unit shall supply power individually to the indoor units via 14 AWG X 3 power wire
- The outdoor unit shall have a base pan heater as standard to ensure optimal defrost cycle water drainage
- · Auto-restart after power loss
- Available maximum current setting option to reduce operating current.
- System energy consumption can be viewed using Samsung SmartThings mobile app (not revenue grade, for reference only).
- Soft-start to reduce current demand during compressor start
- Optional snow accumulation prevention setting to prevent snow drifting against idle outdoor units
- · Auto or manual addressing of indoor units

Construction

 The outdoor unit shall be galvanized steel with a baked on powder coated finish for durability

Heat Exchanger

• The heat exchanger shall be mechanically bonded fin to copper tube

Controls

- · Control signal shall be a DDC type signal
- Interconnect control wire between outdoor and indoor units shall be 16AWG X 2
- Controls shall integrate with a BMS system
- The system shall integrate with the Samsung Controls solution

Refrigerant System

- The refrigerant shall be R410A
- The compressor shall be hermetically sealed, inverter controlled, Twin BLDC Rotary
- Refrigerant flow shall be controlled by 4 separate electronic expansion valves at outdoor unit

Indoor Unit Compatibility

Will only operate with Samsung evaporator model numbers: AR**TSFABWKNCV (RNS**ABT): 7,000 - 24,000 Btu/h models AR**BSFCMWKNCV (RNS**CMB): 7,000 - 24,000 Btu/h models AR**TSFYBWKNCV (RNS**YBT): 7,000 - 24,000 Btu/h models AC0**BNNDCH/AA (CNH**NDB): 9,000 - 18,000 Btu/h models AC0**BN1DCH/AA (CNH**1DB): 9,000 - 12,000 Btu/h models AC0**BNJDCH/AA (CNH**JDB): 9,000 - 18,000 Btu/h models AC0**BNLDCH/AA (CNH**LDB): 9,000 - 18,000 Btu/h models AC0**BNZDCH/AA (CNH**ZDB): 12,000 - 24,000 Btu/h models AJ0**BNHDCH/AA (JNH**HDB): 9,000 - 18,000 Btu/h models

Proper sizing and installation of equipment is critical to achieve optimal performance. Split system air conditioners and (excluding ductless systems) must be matched with appropriate coil components to meet ENERGY STAR® criteria. Ask your contractor for details or visit www.energystar.gov.





Samsung "Max Heat" FJM Series, 4 Port Condensing Unit

Job Name		Location		
Purchase	r	Engineer		
Submitted to		Reference	Approval	Construction
Unit Designation		Schedule #		
Model	US Code	JXH30S4B	SAM	SHE
Model	Madel Month on	A IOODDVC4CU/A A		

	US Code		JXH30S4B
Model	Model Number		AJ030BXS4CH/AA
	Capacity	Cooling (Btu/h)	28,400 / 28,400
	(standard / max.)	Heating (Btu/h)	28,600 / 28,600
		OA, 70° Indoor DB (Btu/h)	28,600
		°F OA, 70° Indoor DB (Btu/h)	20,000
Performance*	Minimum Cooling Ca		6,500
a Mercranera	Minimum Heating Ca		7,500
	SEER (Ducted / Mixe		17.0 / 18.0 / 19.0
	EER (Ducted / Mixed		10.5 / 11.5 / 12.5
	HSPF (Ducted / Mixe	*	9.8 / 10.4 / 11.0
	Maltana	(-A/B/-)	1 / 200 220 / 60
	Voltage	(øN/Hz)	1 / 208-230 / 60
Dower	Nominal Current ¹	Cooling (A)	10.9
Power	May Decales	Heating (A)	10.0
	Max. Breaker	Amps	30
	Minimum Circuit Amp	Dauly (A)	26.0
Dimensions	WXHXD	Inches	37 x 39 5/16 x 13
Dillionalona	Weight	lbs.	173.1
value v v	Cooling	dB (A)	54
Noise Level	Heating	dB (A)	58
Onesetina		1888	14 - 114 0°E / 10 - 46 0°C
Operating Temperatures	Cooling		14 ~ 114.8°F (-10 ~ 46.0°C)
remperatures	Heating		-13 ~75°F (-25 ~ 24.0°C)
	High Side		1/4" X 4
	Low Side (suction)		3/8" X 2 + 1/2" X 2
Pipe	Maximum Individual I	Line Set Length	82 ft
Connections	Maximum Line Set Le	ength (total)	230 ft
Connections	Maximum Vertical	Outdoor to Indoor	49 ft
	Separation	Highest to lowest indoor	25 ft
	Included Pipe Adapte	ers	2 - 1/2" X 3/8"
	Motor		BLDC With Propeller Fan (1
Condenser Fan		Watts / FLA	125 / 1.28
	Output	CFM	2.493
	I+		T : DIDOD :
Compressor	Туре		Twin BLDC Rotary Inverter
	RLA	Amps	18.4
Heat Exchanger	Туре		Aluminum Fin - Copper Tube
	Туре		R410A
	Control Method		Electronic Expansion Valve
Refrigerant	Factory Charge		119.9 oz
Kerrigerani	Charged for		131 ft
	Additional Refrigeran	1	0.22 oz/ft over 131 ft
A	Wall Bracket	Frant	CKN-250
Accessories	Wind Baffle	Front Back	WBF-2M-B WBB-11M
		Dack	WDD-11W
	Safety		ETL (UL 1995)
	AHRI Certification	Non-Ducted	207349919
Certifications	Number	Ducted	207350083
		Mixed	207350096
	ENERGY STAR® Cer	rtification	Applies to AHRI non ducted listing

*Certified in accordance with the AHRI Unitary Small Air-Source Heat Pumps (USHP) Certification Program which is based on the latest edition of AHRI Standard 210/240. Refer to www.AHRIdirectory.org for current reference numbers.

Rated current is based on highest combination ratio of non-ducted indoor units.

Samsung HVAC maintains a policy of ongoing development, specifications are subject to change without notice.





General Information

- The Samsung Max Heat system shall provide high heating capacity at -13°F outside temperature
- The outdoor unit shall supply power individually to the indoor units via 14 AWG X 3 power wire
- The outdoor unit shall have a base pan heater as standard to ensure optimal defrost cycle water drainage
- Auto-restart after power loss
- Available maximum current setting option to reduce operating current.
- System energy consumption can be viewed using Samsung SmartThings mobile app (not revenue grade, for reference only).
- · Soft-start to reduce current demand during compressor start
- Optional snow accumulation prevention setting to prevent snow drifting against idle outdoor units
- · Auto or manual addressing of indoor units

Construction

 The outdoor unit shall be galvanized steel with a baked on powder coated finish for durability

Heat Exchanger

• The heat exchanger shall be mechanically bonded fin to copper tube

Controls

- · Control signal shall be a DDC type signal
- Interconnect control wire between outdoor and indoor units shall be 16AWG X 2
- · Controls shall integrate with a BMS system
- The system shall integrate with the Samsung Controls solution

Refrigerant System

- The refrigerant shall be R410A
- The compressor shall be hermetically sealed, inverter controlled, Twin BLDC Rotary
- Refrigerant flow shall be controlled by 4 separate electronic expansion valves at outdoor unit

Indoor Unit Compatibility

Will only operate with Samsung evaporator model numbers: AR**TSFABWKNCV (RNS**ABT): 7,000 - 24,000 Btu/h models AR**BSFCMWKNCV (RNS**CMB): 7,000 - 24,000 Btu/h models AR**TSFYBWKNCV (RNS**YBT): 7,000 - 24,000 Btu/h models AC0**BNNDCH/AA (CNH**NDB): 9,000 - 18,000 Btu/h models AC0**BN1DCH/AA (CNH**1DB): 9,000 - 12,000 Btu/h models AC0**BNJDCH/AA (CNH**1DB): 9,000 - 18,000 Btu/h models AC0**BNJDCH/AA (CNH**LDB): 9,000 - 18,000 Btu/h models AC0**BNZDCH/AA (CNH**ZDB): 12,000 - 18,000 Btu/h models AC0**BNZDCH/AA (CNH**ZDB): 12,000 - 18,000 Btu/h models AJ0**BNHDCH/AA (JNH**HDB): 9,000 - 18,000 Btu/h models

Proper sizing and installation of equipment is critical to achieve optimal performance. Split system air conditioners and (excluding ductless systems) must be matched with appropriate coil components to meet ENERGY STAR® criteria. Ask your contractor for details or visit www.energystar.gov.





4. 82 Congress Street

- Recommended Approval

Background: The applicant is seeking approval for exterior duct work and louver changes.
Staff Comment: Recommended Approval

Stipulations:

1.	
2.	
3.	

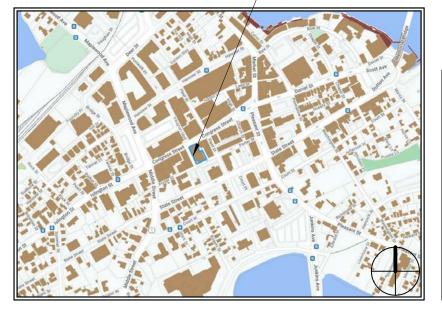
SUMMER SESSIONS INTERIOR FIT-UP

Historic District Commission Administrative Approval - February 2022, Portsmouth, New Hampshire

	SHEET LIST - HDC
Sheet Number	Sheet Name

С	COVER
CL	COVER LETTER
A1	PHOTOGRAPHS OF GOOSENECK INTAKE GRILL AT REAR ALLEY
A2	PHOTOGRAPHS OF EXHAUST LOUVER AT CHESTNUT STREET

"25 CHESTNUT STREET"
82 CONGRESS STREET - SUITE #100
PORTSMOUTH, NH 03801



ORANGE AREA REPRESENTS
LOCATION OF RELOCATED
EXHAUST LOUVER AT CHESTNUT
STREET AND GOOSENECK
INTAKE GRILL AT REAR ALLEY



SUMMER SESSIONS INTERIOR FIT-UP 82 CONGRESS STREET - SUITE #100			McHE ARCHITECT	
PORTSMOUTH, NH 03801	Project Number:	22042		
	Date:	01/11/2022	С	
COVER	Drawn By:	RD	_	
	Checked By:	MG	Scale	NTS

January 11, 2023

Mr. Jon Wyckoff
Chair of the Historic District Commission
City of Portsmouth, NH
1 Junkins Ave, 3rd Floor

Re: Historic District Commission Administrative Approval - Intake and Exhaust Relocation Request for Approval

Dear Mr. Wyckoff,

On behalf of the property owner of 82 Congress Street "25 Chestnut Street" Portsmouth, New Hampshire, we would like to request the following exterior duct work and louver changes per the following drawings. See comments below.

Per the agreement between lessor and lessee, an upgrade to the Heating, Ventilation, and Air Conditioning (HVAC) system was required. This rework of the HVAC system necessitated the installation of an air handler to meet the requirements of the Mechanical Code. The air handler needed to have both supply and exhaust grills added to the façade of the building to meet code which was presented at the Historic District Commission Administrative Approval dated 07/12/2022. It was designed to have both exhaust and intake near each other at the rear alley, but due to the circumstances below, they needed to be located on opposite sides of the building due to a lack of space.

Given the location of the neighboring properties exhaust fan and the car exhaust from the parking garage, we must raise the height of the goose neck grill (intake) to meet the 10′ - 0″ separation requirement between exhaust and supply air. This also allows us to meet the 25′ - 0″ separation requirement from the parking garage exhaust. This was the driving factor to relocate the exhaust louver to the Chestnut Street side of the property. The location of this louver was chosen due to it being the least impactful along Congress Street and was placed in a large piece of existing paneling that had various existing mechanical penetrations.

Thank you for your consideration.

Best Regards, Richard Desjardins, AIA


Architect | McHenry Architecture (603) 430-0274

richard@mchenryarchitecture.com



EXISTING GOOSENECK INTAKE GRILL IS NOT IN MECHANICAL CODE COMPLIANCE: WITHIN 10'-0" OF EXHAUST FAN AND 25'-0" OF POTENTIAL CAR EXHAUST





GOOSENECK INTAKE GRILL MUST BE EXTENDED 10'-0" UPWARD TO SATISFY THE MECHANICAL CODE. YELLOW REPRESENTS APPROXIMATE 10'-0" LENGTH OF EXTERIOR DUCT TO BE RUN. DUCTWORK, VENT, AND CONNECTIONS WILL BE PAINTED TO MATCH ADJACENT BRICK.

GOOSENECK INTAKE GRILL MUST BE LOCATED 25'-0" MIN. FROM POTENTIAL CAR EXHAUST AND 10'-0" MIN. FROM ADJACENT EXHAUST FANS

SUMMER SESSIONS INTERIOR FIT-UP			McH		
82 CONGRESS STREET - SUITE #100			ARCHITE	CTU	RE
PORTSMOUTH, NH 03801	Project Number:	22042			
	Date:	01/11/2022	Α	1	
PHOTOGRAPHS OF GOOSENECK INTAKE GRILL	Drawn By:	RD		-	
AT REAR ALLEY	Checked By:	MG	Scale		NTS



LOUVER FROM CORNER OF CONGRESS STREET AND CHESTNUT STREET



LOUVER FROM CHESTNUT STREET LOCATED IN EXISTING PANELING WITH OTHER MECHANICAL PENETRATIONS

DUE TO ENLARGEMENT OF GOOSENECK INTAKE AT REAR ALLEY, THE PREVIOUSLY APPROVED 18"x30" HAD TO BE RELOCATED TO THE CHESTNUT SIDE OF THE BUILDING. THIS LOCATION WAS CHOSEN DUE FOR BEING THE LEAST IMPACTFUL. LOUVER AND TRIM WILL BE PAINTED TO MATCH THE ADJACENT PANELING.

SUMMER SESSIONS INTERIOR FIT-UP 82 CONGRESS STREET - SUITE #100			McH ARCHITEC	IENRY CTURE
PORTSMOUTH, NH 03801	Project Number:	22042		
	Date:	01/11/2022	A:	2
PHOTOGRAPHS OF EXHAUST LOUVER AT	Drawn By:	RD		_
CHESTNUT STREET	Checked By:	MG	Scale	NTS

5. 85 Daniel Street

- Recommended Approval

<u>Background</u>: The applicant is seeking approval for changes to a previously approved design (reconfigure rear entry, add exterior stairs, railing and landing, and enlarge the rear overhang).

<u>Staff Comment</u>: Recommended Approval

S	ti	p	U	ı	a	ti	O	n	S	•
•	••	_	•	•	•		•		•	,

1.	
2.	
3	

85 DANIEL STREET RENOVATIONS AND ADDITION

HISTORIC DISTRICT COMMISSION ADMINISTRATIVE APPROVAL - FEBRUARY 2023

PROPOSED WORK CHANGES:

- RECONFIGURATION OF REAR ENTRY INTO BUILDING
 PROVIDE EXTERIOR STAIRS, RAILING, AND LANDING
 - ENLARGE REAR OVERHANG
- PER STIPULATION 2 OF THE MAY 17, 2022 HISTORIC DISTRICT COMMISSION CERTIFICATE APPROVAL THE SELECTED REAR OVERHEAD DOOR THAT WAS PRESENTED WITHIN THE PACKAGE IS A SMOOTH TEXTURE WITH A WHITE FINISH.



85 DANIEL STREET PORTSMOUTH, NH 03801



© 2023 McHenry Architecture

85 DANIEL STREET APARTMENTS

85 DANIEL STREET PORTSMOUTH, NH 03801

COVER HISTORIC DISTRICT COMMISSION ADMINISTRATIVE

APPROVAL - FEBRUARY 2023

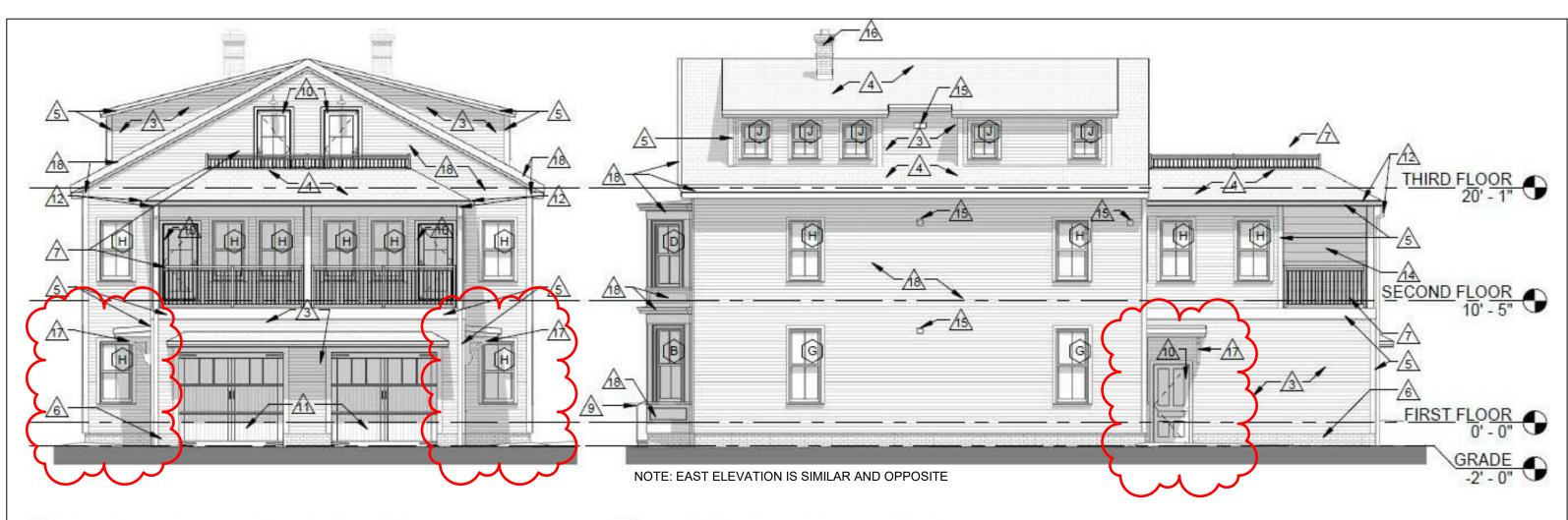
McHENRY ARCHITECTURE

4 Market Street

Portsmouth, New Hampshire

01/23/2023 McHA: RD / MG NOT TO SCALE

Locus



SOUTH ELEVATION (CUSTOM HOUSE LANE) NOT TO SCALE

WEST ELEVATION (RIGHT SIDE YARD) NOT TO SCALE



SCOPE OF REAR ENTRY CHANGES (AREAS BUBBLED IN RED):

- BOTH ENTRIES INTO THE REAR OF THE BUILDING TO BE
- MODIFIED, SIMILAR AND MIRRORED TO ONE ANOTHER
- PREVIOUSLY APPROVED CANOPY TO BE ENLARGED
 COMPOSITE BRACKET (TBD) TO SWITCH HOST WALLS
 PREVIOUSLY APPROVED DOOR INTO GARAGE TO BE MOVED AND REPLACE WINDOW

© 2023 McHenry Architecture

85 DANIEL STREET APARTMENTS

85 DANIEL STREET PORTSMOUTH, NH 03801

PREVIOUSLY APPROVED

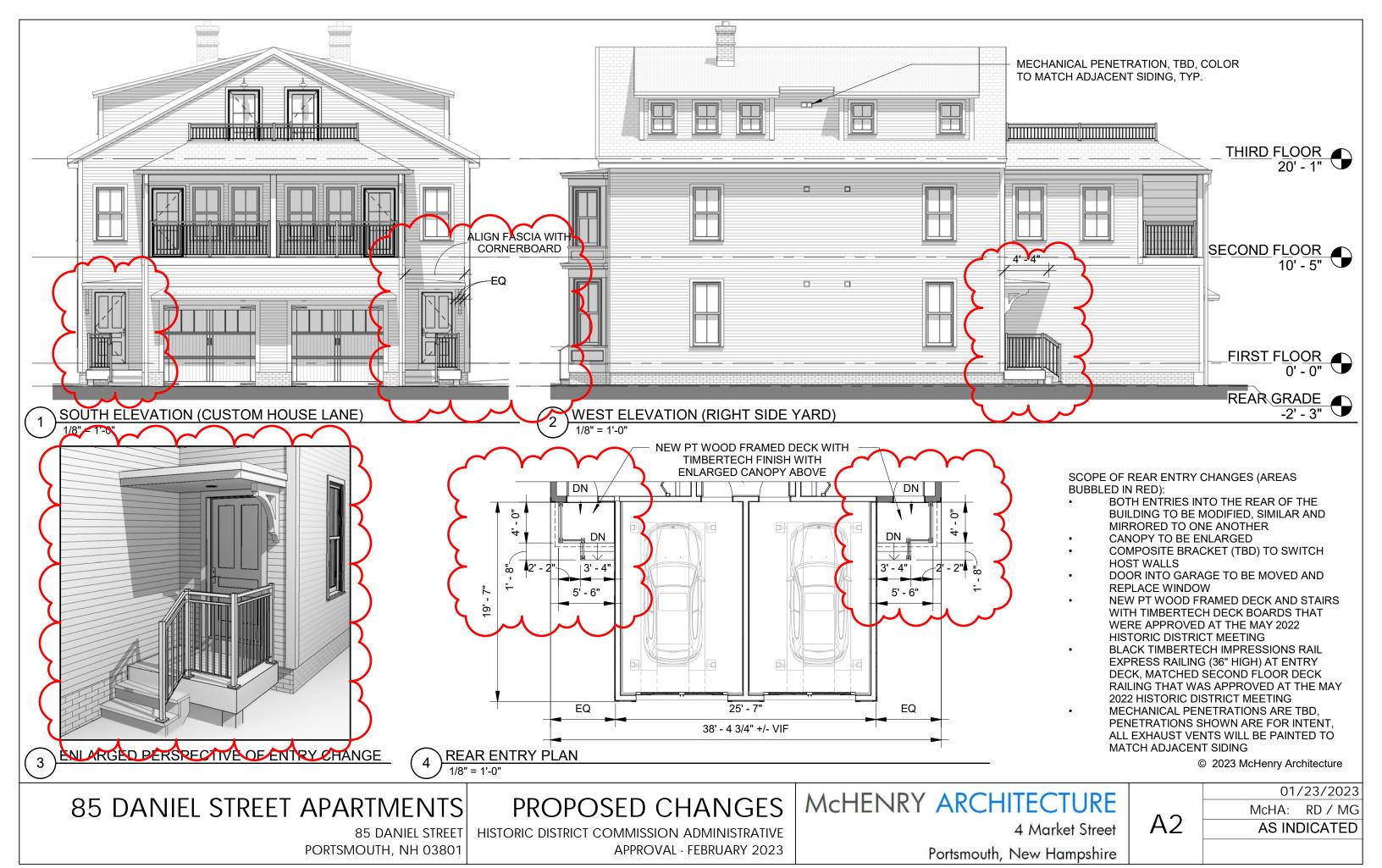
HISTORIC DISTRICT COMMISSION ADMINISTRATIVE APPROVAL - FEBRUARY 2023

McHENRY ARCHITECTURE

4 Market Street

A1 Portsmouth, New Hampshire

01/23/2023 McHA: RD / MG NOT TO SCALE



6. 150 Daniel Street

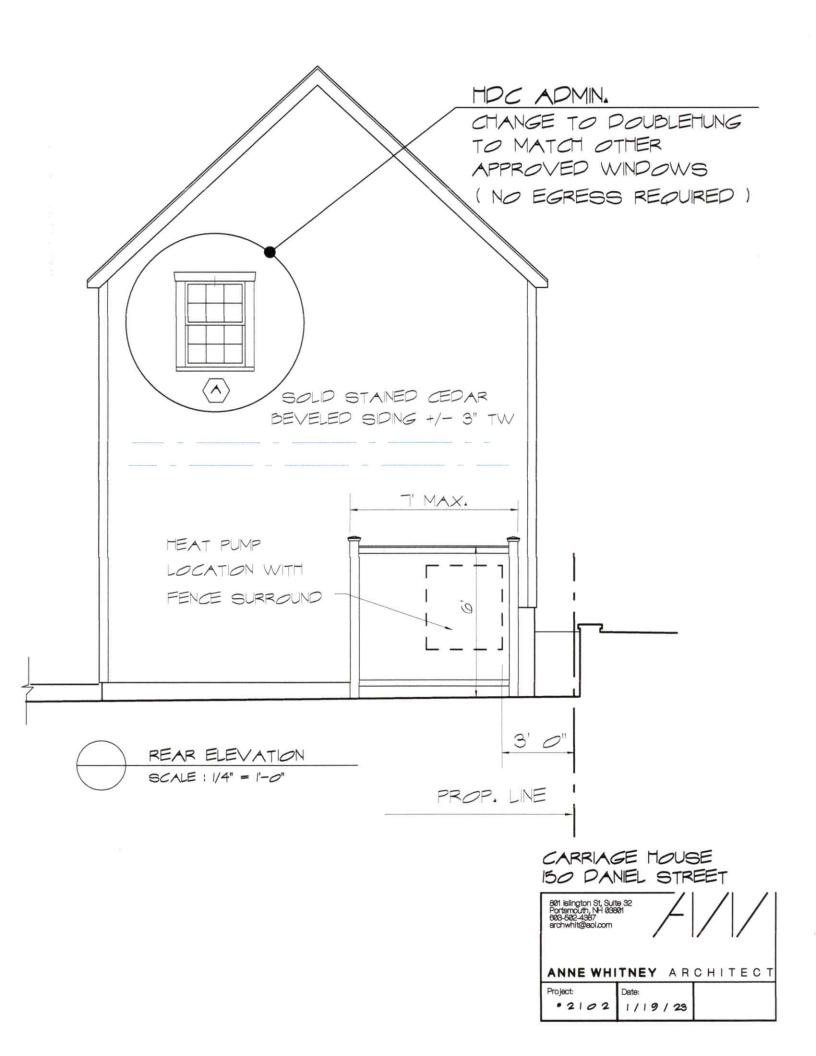
- Recommended Approval

<u>Background</u>: The applicant is seeking approval to change out an existing casement window with a double hung to match previously approved windows on the structure.

<u>Staff Comment</u>: Recommended Approval

42	ip	ul	at	in	n	٠.
JI	יעו	UI	uı	IV	114	۶.

1.	
2.	
3.	



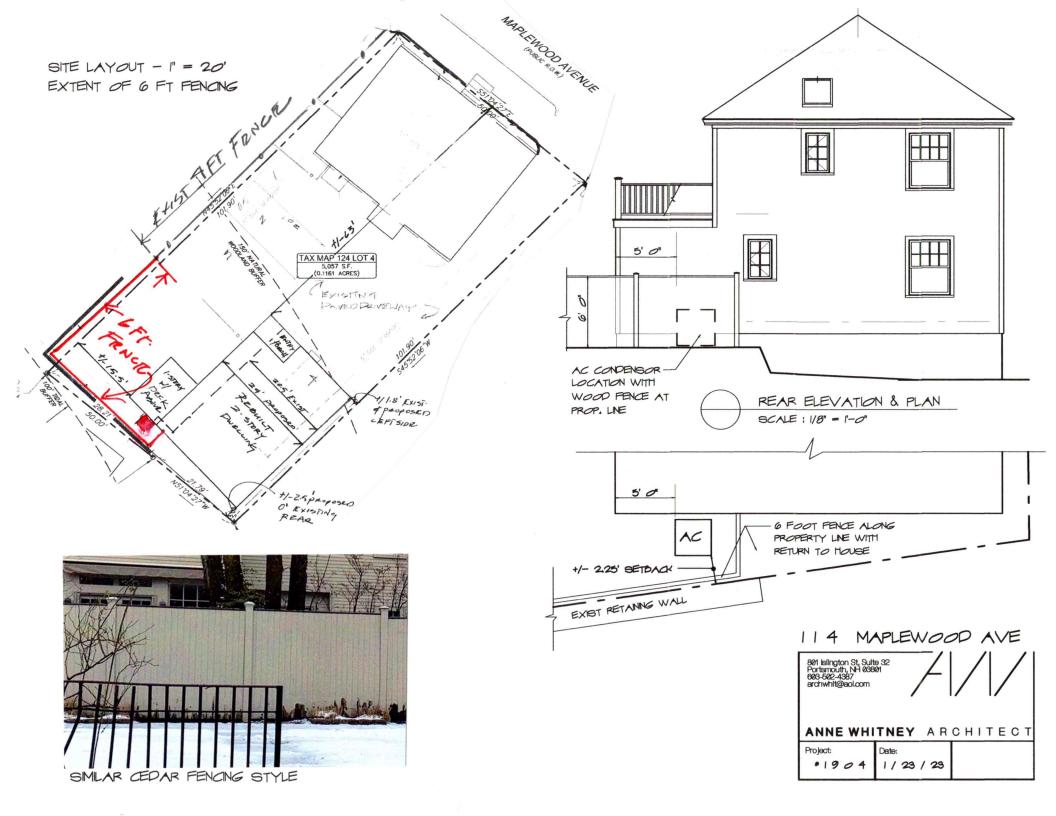
7. 114 Maplewood Avenue - Recommended Approval

<u>Background</u>: The applicant is seeking approval for HVAC equipment and new fencing at the rear of the building.

<u>Staff Comment</u>: Recommended Approval

011	_			
NTI	ทแ	lati	or	JC.
U II	\sim		$\mathbf{\circ}$	

1.	
2.	
3.	



8. 33 Bow Street, Unit B - TBD

Background:	The applicant is	seeking approval	to replace ex	isting wood o	decking with T	rex.

Staff Comment: TBD

Stipulations:

1.			

2. _____

3. _____

33 Bow Street Unit B Deck Repair Project

Replace Deck Boards & Refinish Existing Metal Railings



BONNETTE, PAGE & STONE CORPORATION 91 BISSON AVENUE, LACONIA, NH 03246 Tel: 603. 524. 3411 FAX: 603. 524. 4641

"Progress on Purpose"

Construction Management ♦ Design/Build Services

SECOND FLOOR

(Deck Area = +/- 14'-0" Long x +/- 5'-0" Wide)



Front View



Left View



Right View

Bow Street Railings: Page 1 of 3



BONNETTE, PAGE & STONE CORPORATION 91 BISSON AVENUE, LACONIA, NH 03246 Tel: 603. 524. 3411 FAX: 603. 524. 4641

"Progress on Purpose"

Construction Management ♦ Design/Build Services

THIRD FLOOR



Front View

Bow Street Railings: Page 2 of 3



BONNETTE, PAGE & STONE CORPORATION 91 BISSON AVENUE, LACONIA, NH 03246 Tel: 603. 524. 3411 FAX: 603. 524. 4641

"Progress on Purpose"


Construction Management ♦ Design/Build Services

FOURTH FLOOR RAILING


(Deck Area = +/-26'-3'' Long x +/-7'-8'' Wide)



Front View



Left View



Right View

Bow Street Railings: Page 3 of 3

Bow Street Deck Board Color Samples





9. 40 Pleasant Street - TBD

<u>Background</u>: The applicant is seeking approval for exterior lighting and replacement windows.

Staff Comment: TBD

Stipulations:

1.	
_	
2.	

40 PLEASANT STREET

40 PLEASANT STREET
HISTORIC DISTRICT COMMISSION
ADMINISTRATIVE APPROVAL (for LIGHTING/WINDOWS) - 02/01/2023

BUILDING LOCATION

PREVIOUS SUBMISSIONS:

ADMINISTRATIVE APPROVAL (for LIGHTING) - 12/14/2022 PUBLIC HEARING - 10/05/2022 PUBLIC HEARING / WORK SESSION - 09/07/2022

SITE LOCATION MAP:



DESIGN INTENT:

- REPLACE EXISTING WINDOWS WITH NEW WINDOWS THAT UPHOLD THE HISTORICAL APPEARANCE OF THE CUSTOM HOUSE
- REMOVE EXISTING CANVAS AWNINGS AND CONSTRUCT NEW STEEL AND CLASS —— REMOVED FROM AWNINGS AT PLEASANT, CHURCH, AND STATE STREET ENTRANCES —— SUBMISSION
- REPLACE EXISTING ENTRY DOOR WITH NEW DOOR AND FRAMES THAT UPHOLD THE HISTORICAL APPEARANCE OF THE CUSTOM HOUSE
- REPLACE CURRENT SIGNAGE WITH NEW SIGNAGE THAT BETTER RESPECTS THE BUILDING ARCHITECTURE
- INSTALL NEW EXTERIOR LIGHTING TO ENHANCE THE FACADES AT NIGHT

DRAWING INDEX:

GENERAL TO.1 TITLE SHEET T1.0 CONTEXT — HISTORIC T1.1 CONTEXT — EXISTING

EXISTING DRAWINGS

AE9.0

AE1.	0	EXISTING	GROUND PLAN	
AE2.	0	EXISTING	NORTH ELEVATION	
AE2.	1	EXISTING	EAST ELEVATION	
AE2.	2	EXISTING	SOUTH ELEVATION	
AE2.	3	EXISTING	WEST ELEVATION	
AF7	Ω	FXISTING	WINDOW TYPES / D	FTAILS

EXISTING WINDOW IMAGES

LIGHTING INSPIRATION

ARCHITECTURAL DRAWINGS

MISSION	
MISSION	
MISSION	

SHEETS FOR LIGHTING SUBMISSION SHOWN
SHADED © 2022 WINTER HOLDEN DESIGN, LL

1:52 pm

PLEASANT STREET
40 PLEASANT STREET
PORTSMOUTH, NH 03801

PROJECT:

40

WINTER HOLBEN

7 WALLINGFORD SQ UNIT 209-9 KITTERY, MAINE 03904 207.994.3104

DEVENIONE

JECT NAME:

40 PLEASANT STREET

40 PLEASANT ST.

ORTSMOUTH, NH 03801

PROJECT NO.: DRAWN BY: APPROVED BY:

APPROVED BY: BH
ISSUE DATE: 9/23/2022

TITLE SHEET

SCALE:

T0.1

PROJECT NO.: DRAWN BY: APPROVED BY:


APPROVED BY:

ISSUE DATE: 9/

CONTEXT -EXISTING

SCALE:

T1.1









EXISTING NORTH EAST BUILDING CORNER



EXISTING EAST ELEVATION



EXISTING SOUTH ELEVATION



EXISTING SOUTH EAST BUILDING CORNER



EXISTING WEST ELEVATION

40 PLEASANT STREET
40 PLEASANT STREET
PORTSMOUTH, NH 03801

PROJECT

WINTER HOLBEN architecture + design

7 WALLINGFORD SQ UNIT 209-9 KITTERY, MAINE 03904 207,994,3104

REVISION

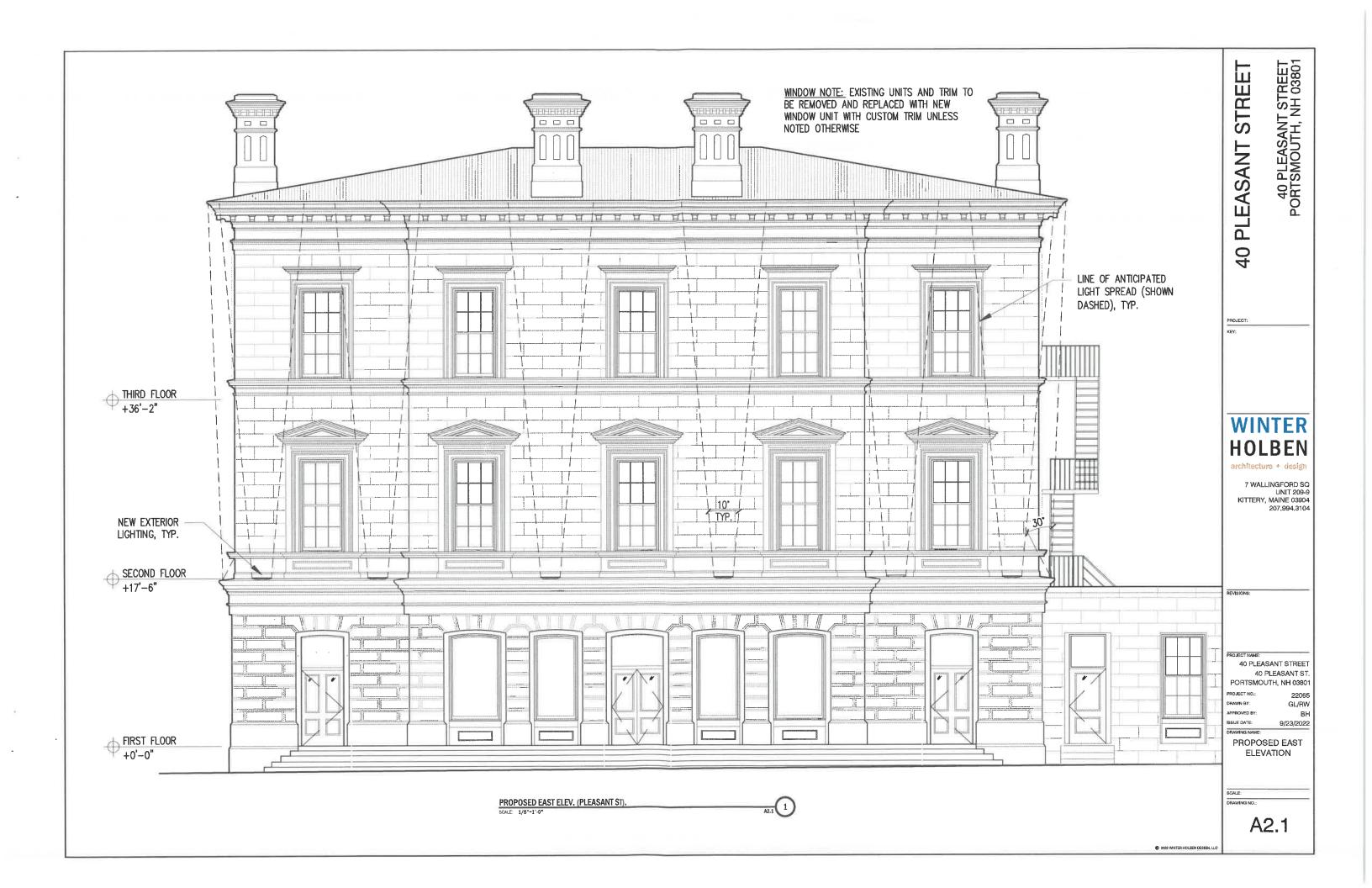
40 PLEASANT STREET 40 PLEASANT ST. PORTSMOUTH, NH 03801

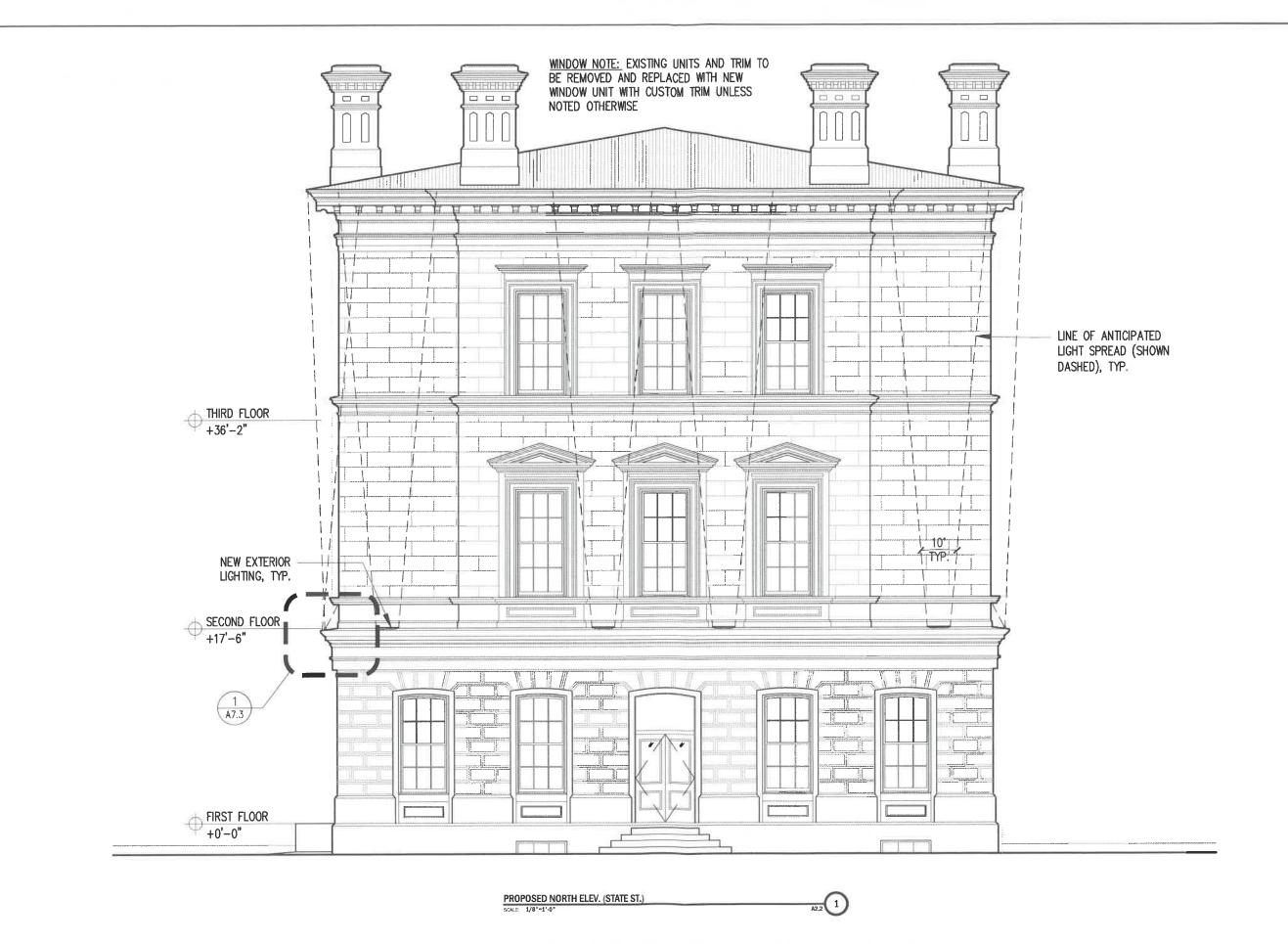
PROJECT NO.: 22065
DRAWN BY: GL/RW
APPROVED BY: BH
ISSUE DATE: 9/23/2022

PROPOSED NORTH ELEVATION

SCALE:

A2.0





STREET 40 PLEASANT STREET PORTSMOUTH, NH 03801 40 PLEASANT

WINTER **HOLBEN** architecture + design

7 WALLINGFORD SQ UNIT 209-9 KITTERY, MAINE 03904 207.994.3104

40 PLEASANT STREET 40 PLEASANT ST. PORTSMOUTH, NH 03801

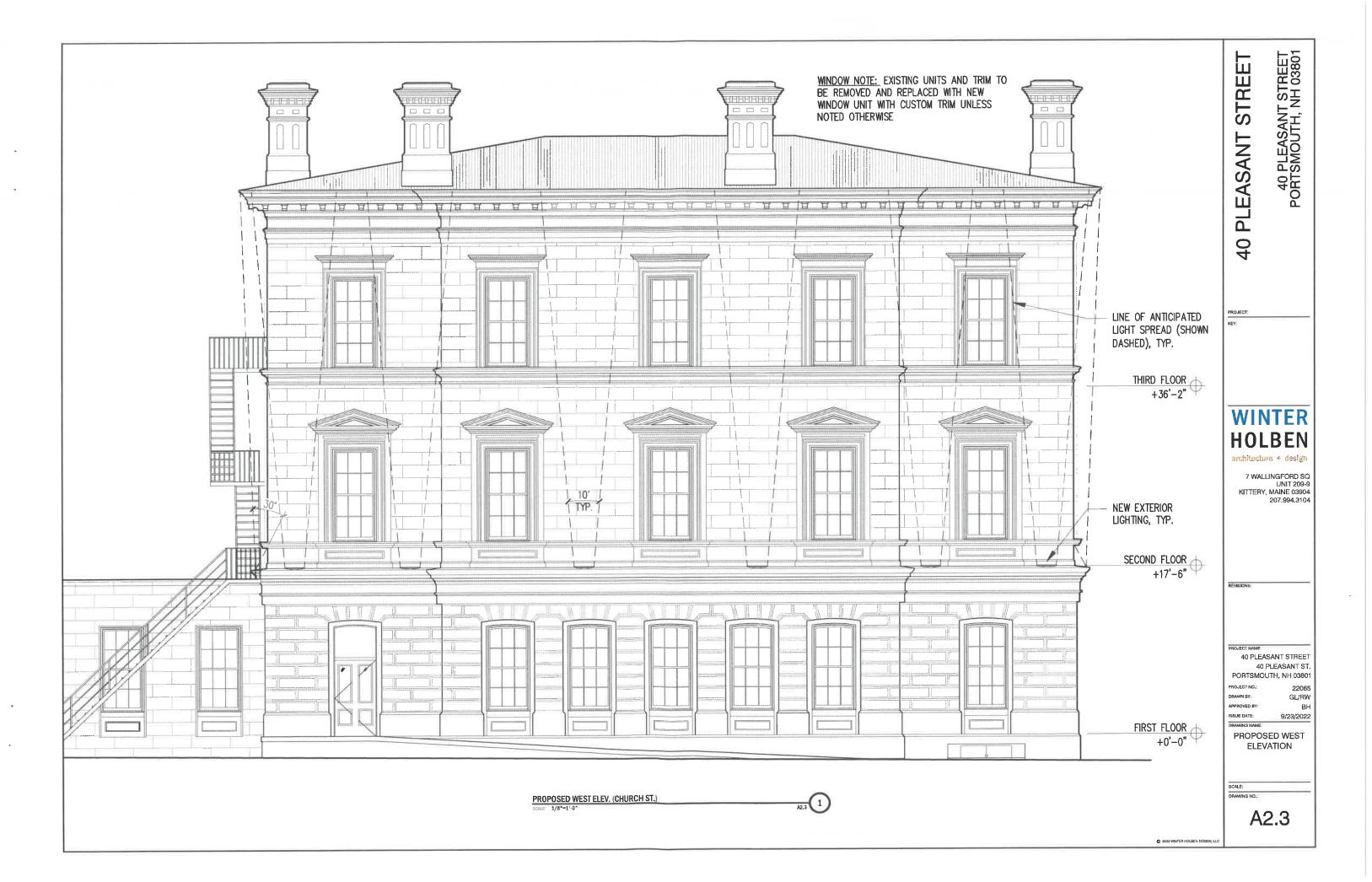
GL/RW

PROJECT NO.: DRAWN BY: APPROVED BY: ISSUE DATE: 9/23/2022

PROPOSED SOUTH

ELEVATION

A2.2



40 PLEASANT STREET FROM CORNER OF PLEASANT AND STATE - NIGHT TIME

SCALE: N.T.S.

 $\frac{1}{6.1}$

40 PLEASANT STREET

40 PLEASANT STREET PORTSMOUTH, NH 03801

PROJECT

KEY:

WINTER HOLBEN

rchitecture + design

7 WALLINGFORD SQ UNIT 209-9 KITTERY, MAINE 03904 207.994.3104

REVISIONS

PROJECT NAME:

40 PLEASANT STREET

40 PLEASANT ST.

PORTSMOUTH, NH 03801

ROJECT NO.:

PRAWN BY:

PPROVED BY:

SSUE DATE:

O/

DRAWING NAME:

LIGHTING PERSPECTIVE

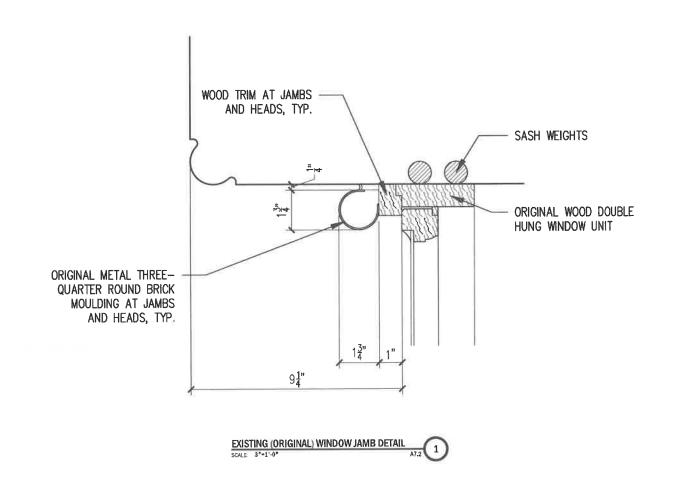
SCALE;

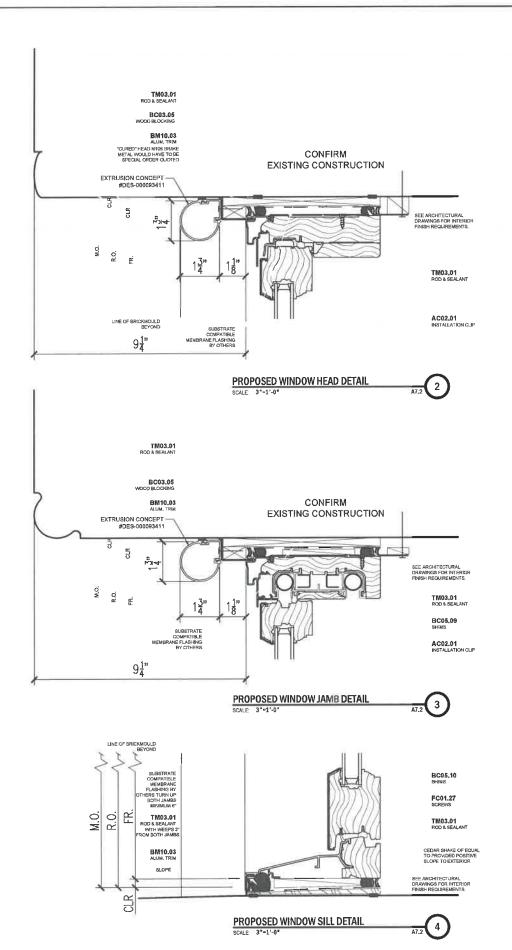
A6.2

REASONING FOR REPLACING TRIM:

WORKING WITH THE WINDOW SUPPLIER AND INSTALLATION CONTRACTOR, IT HAS BEEN NOTED THAT LOOKING AT EACH EXISTING WINDOW'S TRIM INDIVIDUALLY PER THE INITIAL HDC STIPULATION LEADS TO A SERIES OF ISSUES AS NOTED BELOW.

- 1. PROPER INSTALLATION OF THE WINDOW UNITS WILL REQUIRE THE EXISTING TRIM TO BE REMOVED. THIS ALLOWS FOR CORRECT FLASHING AND SEALANT FOR THE UNITS. A CONCERN RISES WITH THE VARYING CONDITION OF THE TRIM AND HOW IT WILL REACT TO THE REMOVAL/REINSTALLATION.
- 2. KNOWING THAT THE NEW TRIM IS SPECIAL ORDER, AND NOT KNOWING HOW MUCH EXISTING TRIM CAN BE SALVAGED LEADS TO CA CONCERN ABOUT EITHER BUYING TOO MUCH NEW TRIM, OR NOT ENOUGH NEW TRIM, WHICH LEADS TO A LONG WAIT FOR MORE TO BE FABRICATED.
- 3. AN INSTALLATION OPTION WHERE THE EXISTING TRIM IS NOT REMOVED WAS CONSIDERED, BUT THIS OPTION LEADS TO PROBLEMS INCLUDING HOW TO ACTUALLY INSTALL IS IT ACTUALLY POSSIBLE? THIS UNKNOWN LEADS TO A CONCERN ABOUT THE QUALITY OF THE INSTALLATION.
- 4. IF EXISTING TRIM IS REMOVED AND REINSTALLED, THE CONTRACTOR HAS EXPRESSED CONCERN ABOUT WHERE LIABILITY LIES IF THIS EXISTING TRIM FAILS AFTER THE NEW WINDOWS ARE INSTALLED. A LEGITIMATE CONCERN CONSIDERING THE CURRENT TRIM HAS SHOWN AREAS OF FAILURE.
- 5. INSTALLATION AGAINST AN INCONSISTENT TRIM WILL LEAD TO MULTIPLE INSTALLATION DETAILS WHICH AGAIN LEADS TO CONCERN ABOUT THE QUALITY OF THE NEW INSTALLATION.
- 6. THE INSTALLER IDEALLY WANTS TO UTILIZE STAGING FOR THE WINDOW AND LIGHTING WORK. ONCE THE SCAFFOLDING IS UP, IT IS IDEAL TO HAVE EVERYTHING READY FOR A QUICK INSTALLATION TO MINIMIZE THE INCONVENIENCE TO EVERYONE. BY HAVING A SINGLE TRIM OPTION, THE WORK SHOULD BE ABLE TO BE COMPLETED QUICKER.
- 7. THIS TRIM REQUEST IS ONLY FOR THE WINDOW UNITS BEING REPLACED, THE TWO ORIGINAL WINDOWS WILL RETAIN THE ORIGINAL TRIM ALSO AND ALL WILL BE PAINTED TO MATCH THE NEW INSTALLATION.





PLEASANT STREET
40 PLEASANT STREET
PORTSMOUTH, NH 03801

PROJECT:

40

WINTER HOLBEN architecture + design

7 WALLINGFORD SQ UNIT 209-9 KITTERY, MAINE 03904 207.994,3104

40 PLEASANT STREET 40 PLEASANT STREET 40 PLEASANT ST. PORTSMOUTH, NH 03801

GL/RW

PROJECT NO.:

DRAWN BY:

APPROVED BY:

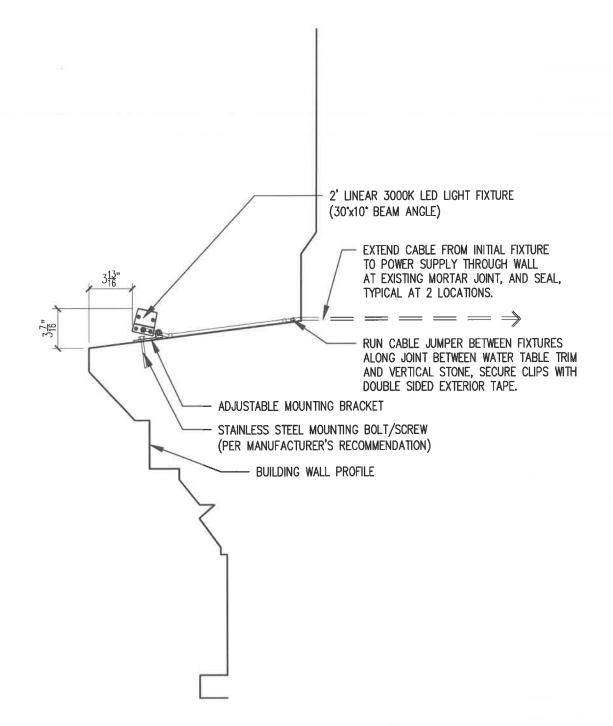
APPROVED BY: BH ISSUE DATE: 9/23/2022

WINDOW DETAIL COMPARISON

SCALE:

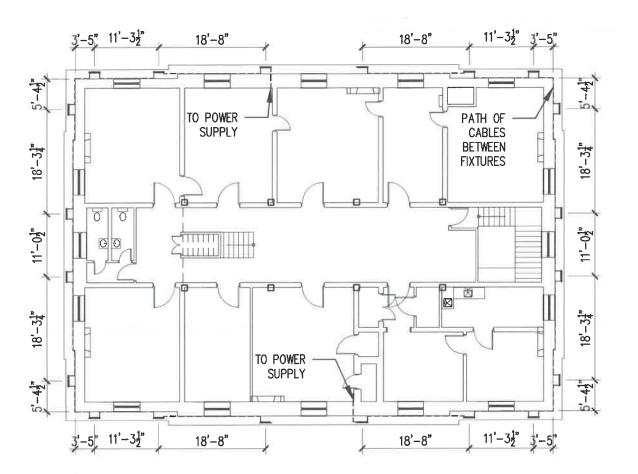
A7.2

2022 WINTER HOLBEN DESIGN, LL



LIGHTING DETAIL AT WATERTABLE

SCALE: 11/2"=1'-0"



SCHEMATIC LIGTHING WIRING PLAN

SCALE: 1/16"=1'-0"

3 2

40 PLEASANT STREET
40 PLEASANT STREET
PORTSMOUTH, NH 03801

PROJECT:

WINTER HOLBEN architecture + design

7 WALLINGFORD SQ UNIT 209-9 KITTERY, MAINE 03904 207.994.3104

REVISIONS

PROJECT NAME:

40 PLEASANT STREET

40 PLEASANT ST.

PORTSMOUTH, NH 03801

22065 GL/RW

PROJECT NO,:
DRAWN BY:
APPROVED BY:

APPROVED BY: BH
ISSUE DATE: 9/23/2022

LIGHTING DETAILS

SCALE:

A7.3

A COMMUNICATION AND DESIGNATION