111 STATE STREET ADDITION & RENOVATION

MINOR REVISIONS TO PREVIOUSLY APPROVED APPLICATION

Changes pertaining to change of use at second floor from Restaurant to Apartment.

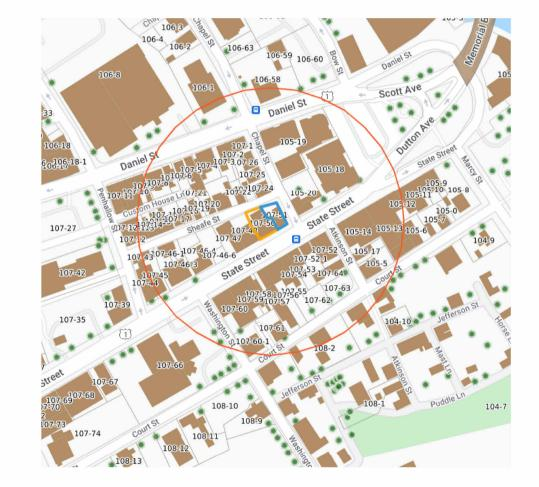
- 1. Remove left chimney at proposed new dormer
- 2. Reconstruct right chimney at parapet wall

3. At State Street facade street level, replace existing left side door and window with folding Nana-windows to match approved Nana-windows at right side.

DRAWING LIST

HR0.1 COVER **HR0.4 EXISTING CONDITIONS** HR1.3B ROOF PLAN HR2.1 STATE STREET ELEVATION HR3.1 AXONOMETRIC HR3.3 VIGNETTE, STATE STREET



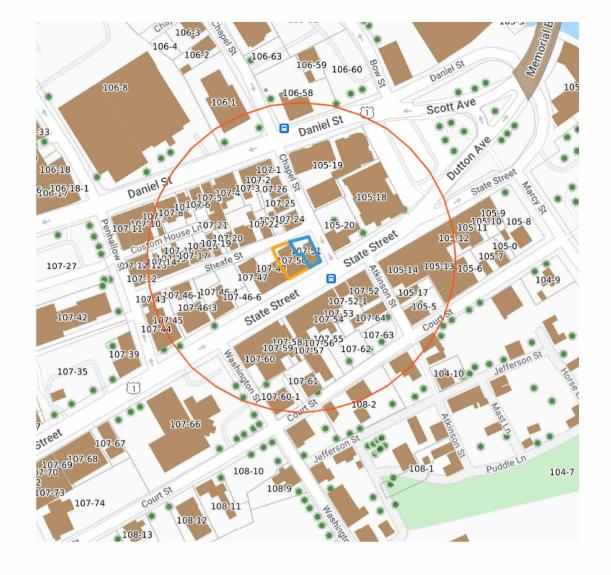


COVENTRY REALTY, LLC

HDC PUBLIC HEARING **JULY 2023**









ZONING SUMMARY CHARACTER DISTRICT CD-4

HEIGHT ALLOWED -

STATE STREET: 2-3 STORIES, 40' SHEAFE STREET: 2 STORIES, 35'

CURRENT USE:

3rd FLOOR: RESIDENTIAL & RESTAURANT-OFFICE 2nd, 1st & BASEMENT: RESTAURANT


PROPOSED USE:

3rd FLOOR: RESIDENTIAL 2nd FLOOR: RESIDENTIAL 1st FLOOR: RESTAURANT BASEMENT: RESTAURANT FOOD PREP, STORAGE, MEP, & SUPPORT



| requirement | | Maximum building height* |
|-------------|------------------------|--------------------------------|
| _ | 1 Story | 20' |
| | 2 Stories | 35' |
| | 2 Stories (short 3rd*) | 35' |
| | 2-3 Stories | 40' |
| _ | 2-3 Stories (short 4th | *) 45' |
| | 2-4 Stories | 50' |
| | 2-4 Stories (short 5th | *) 60' |
| | 2-5 Stories | 60' |
| - | | |



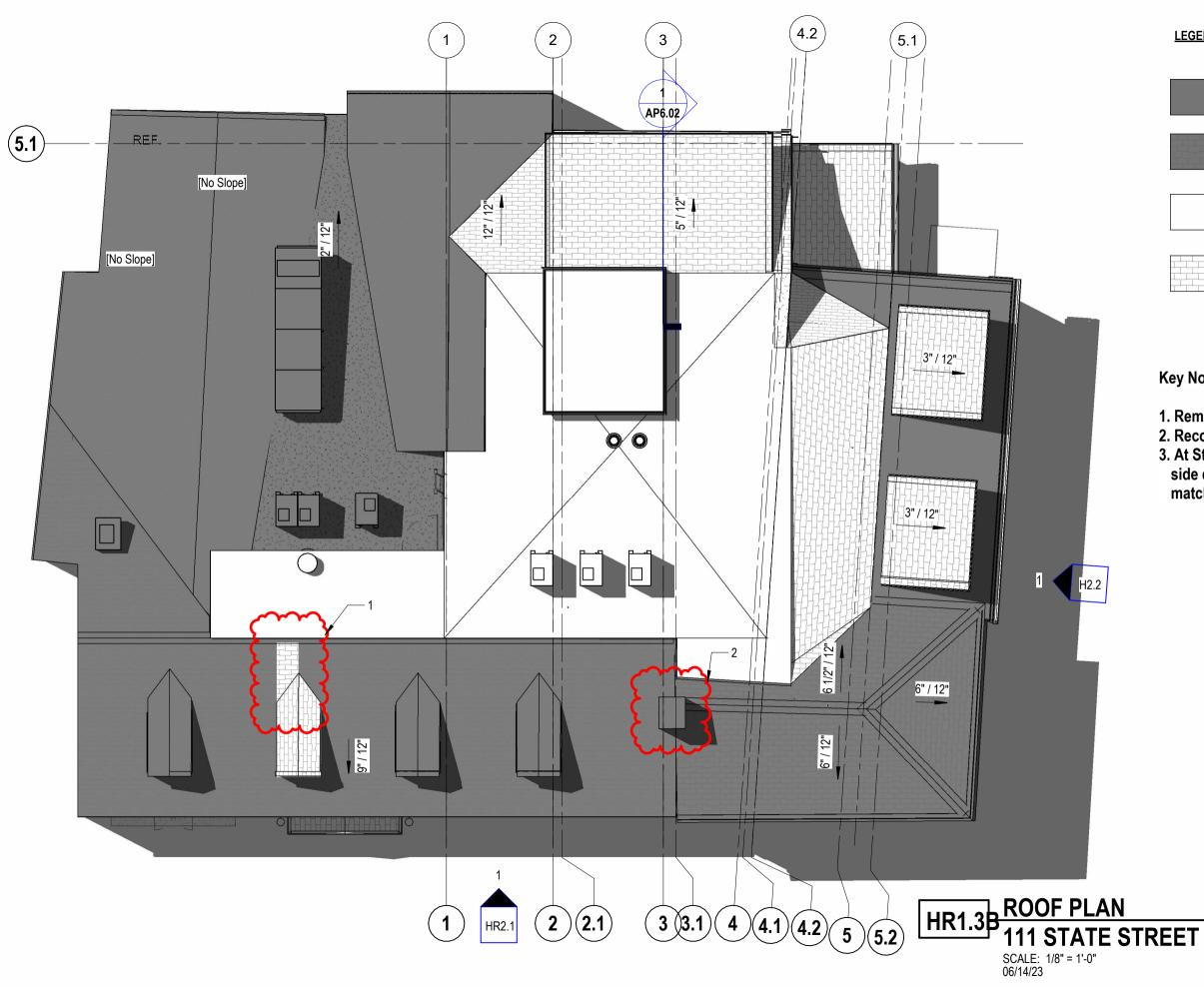












LEGEND

| EXISTING ROOF - SHALLOW SLOPE, MEMBRANE |
|---|
| EXISTING ROOF - STEEP SLOPED, SHINGLES |
| NEW ROOF - FLAT, MEMBRANE |
| NEW ROOF - SLOPED, SHINGLES |

Key Notes

1. Remove left chimney at proposed new dormer 2. Reconstruct right chimney at parapet wall 3. At State Street facade street level, replace existing left side door and window with folding Nana-windows to match approved Nana-windows at right side.





Key Notes

- 1. Remove left chimney at proposed new dormer
- 2. Reconstruct right chimney at parapet wall
- 3. At State Street facade street level, replace existing left side door and window with folding Nana-windows to match approved Nana-windows at right side.







- 1. Remove left chimney at proposed new dormer
- Reconstruct right chimney at proposed new donner
 Reconstruct right chimney at parapet wall
 At State Street facade street level, replace existing left side door and window with folding Nana-windows to match approved Nana-windows at right side.







- 1. Remove left chimney at proposed new dormer
- Reconstruct right chimney at parapet wall
 At State Street facade street level, replace existing left side door and window with folding Nana-windows to match approved Nana-windows at right side.







Key Notes

- 1. Remove left chimney at proposed new dormer
- Reconstruct right chimney at parapet wall
 At State Street facade street level, replace existing left side door and window with folding Nana-windows to match approved Nana-windows at right side.









Nanawall - NW Wood 540 **Slimmest Wood Framed Folding Glass Wall**

