

CELEBRATING OVER 35 YEARS OF SERVICE TO OUR CLIENTS

LIZABETH M. MACDONALD JOHN J. RATIGAN DENISE A. POULOS ROBERT M. DEROSIER CHRISTOPHER L. BOLDT SHARON CUDDY SOMERS DOUGLAS M. MANSFIELD KATHERINE B. MILLER CHRISTOPHER T. HILSON HEIDI J. BARRETT-KITCHEN JUSTIN L. PASAY ERIC A. MAHER CHRISTOPHER D. HAWKINS BRENDAN A. O'DONNELL ELAINA L. HOEPPNER WILLIAM K. WARREN

RETIRED MICHAEL J. DONAHUE CHARLES F. TUCKER ROBERT D. CIANDELLA NICHOLAS R. AESCHLIMAN

July 7, 2022

Nick Cracknell, Principal Planner City of Portsmouth Historic District Commission 1 Junkins Avenue Portsmouth, NH 03801

Re:

531 Islington Street

Dear Nick:

This office represents the Applicant with regard to its pending applications to the City for updates and upgrades to the Dunkin Donuts store located at 531 Islington Street.

Enclosed please find materials showing the existing and proposed menu board and speaker tower as well as a sign detail plan. These materials supplement the materials filed with the HDC on July 6, 2022 by the architect for the project.

If you have any questions do not hesitate to contact me.

Very truly yours,

DONAHUE, TUCKER & CIANDELLA, PLLC Sharon Cuddy Somes

Sharon Cuddy Somers

SCS/sac

Enclosures

cc:

531 Islington Street Portsmouth, LLC

P:\SALEMA - Islington St 2022\2022 07 06 HDC Submittal\2022 07 07 HDC letter.docx

DONAHUE, TUCKER & CIANDELLA, PLLC 16 Acadia Lane, P.O. Box 630, Exeter, NH 03833 111 Maplewood Avenue, Suite D, Portsmouth, NH 03801 Towle House, Unit 2, 164 NH Route 25, Meredith, NH 03253 83 Clinton Street, Concord, NH 03301

Exhibit 3

Existing Menuboard and speaker tower



Proposed Digital Menuboard with Speaker Canopy





654 County Road Acton, ME 04001 207-477-2956

Existing vs Proposed Menuboard and speaker set up

Location: 531 Islington St Portsmouth NH

Layout by: MS

Layout: menu set up

Date: 4/27/22

These drawings are the exclusive property of Dasco Signs and are the result of the original work of its employees. All rights to its use, or duplication in an manner without express written permission of Dasco Signs is prohibited

This is a sketch only-field measurements may

The accuracy of this color rendering is limited by media and output devices and is intended for representational use only. Actual manufacturing/graphic colors also vary depending on processes and materials used. 100% color matches of submitted specifications cannot be guaranteed

If an electric sign, compliance with the National Electric Code, Underwriters Laboratory, and/or local codes will be adhered to, including proper grounding and bonding of

- I) FACE TO BE FORMED CLEAR POLYCARBONATE,
- 2) VINYL COLORS TO BE: DD ORANGE 3M #3630-3123; DD MAGENTA 3M #3630-1379.
- 3) ILLUMINATION: EXISTING INTERNALLY ILLUMINATED. SIGN VENDOR TO VERIFY IF LIGHTING IS LED & REPLACE W/ LEDS AS REQUIRED.
- 4) SEE NATIONAL ACCOUNTS FOR ORDERING INFORMATION.
- "N" COLOR TO BE PINK - "DUNKIN" COLOR TO BE ORANGE **DRIVE THRU**

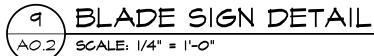
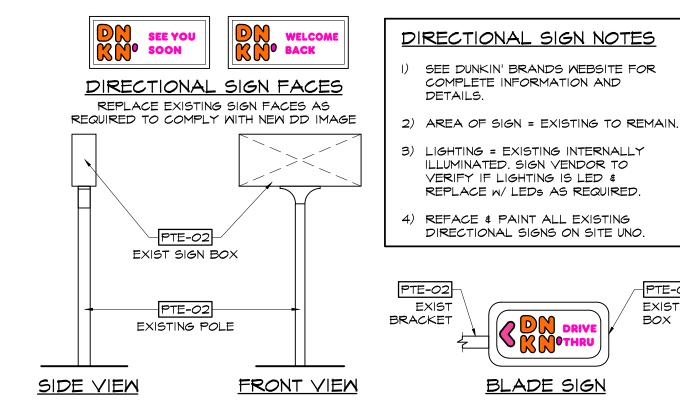


Exhibit 2



Y DIRECTIONAL SIGN DETAILS SCALE: 1/2" = 1'-0"

LIMIT BAR NOTE:
GC & FRANCHISEE TO FIELD VERIFY FINAL

HEIGHT OF D/T HEIGHT LIMIT BAR W/

PRE-FAB CANOPY & SPEAKER TOWER

CANOPY PRIOR TO START OF CONSTR.

MAINTAIN 6" FROM BOT PRE-FAB CANOPY &

SPEAKER TOWER CANOPY TO HEIGHT LIMIT

BAR "CRASH TUBE" FROM HIGHEST POINT OF

PAVEMENT AT D/T WINDOW.

II'-O" EXTENSION ARM

DRIVE THRU

CLEARANCE 11'-0"

SITE NOTES

EXIST SIGN

BOX

- CLEAN & PREP ALL SURFACES AS REQD PER PAINT MANUF SPECIFICATIONS PRIOR TO PAINTING. VERIFY CONDITION OF EXISTING MATERIALS - REPAIR / REPLACE MATERIALS TO MATCH EXISTING AS REQD. APPLY PAINT IN STRICT ACCORDANCE WITH PAINT MANUF SPECIFICATIONS.
- 2) SITE \$ SIGN DETAILS SHOWN ARE SCHEMATIC ONLY. COORDINATE LOCATIONS IN FIELD WITH FRANCHISEE.
- 3) CUT/PATCH/REPAIR EXISTING PAVEMENT AS REQUIRED. COORDINATE WITH FRANCHISEE FOR EXTENT OF WORK.
- 4) SEALCOAT & RESTRIPE EXISTING PARKING LOT. SEE 7/AO.2 FOR STRIPING DETAILS.
- 5) POMERMASH EXISTING SIDEMALKS, CURBS & CONC PADS. CLEAN, MEED & REMULCH ANY EXISTING LANDSCAPING.
- 6) PROVIDE NEXTGEN BOLLARD COVERS ON ALL ETR BOLLARDS ON SITE. COORD W/ NATIONAL ACCOUNTS FOR ORDERING. GC TO ENSURE ALL ETR BOLLARDS ARE PROPERLY SET & CONSULT WITH FRANCHISEE IF ADDITIONAL WORK IS REQUIRED.

SITE / BUILDING SIGN SCHEDULE

-FORMED CONCRETE TOP

MIN 6"Ø CONCRETE FILLED STD WEIGHT STEEL BOLLARD

BOLLARD COVER -

SEE NATL ACCTS \$ COORD HEIGHT WHEN

2'-0"Φ CONC PIER

ORDERING

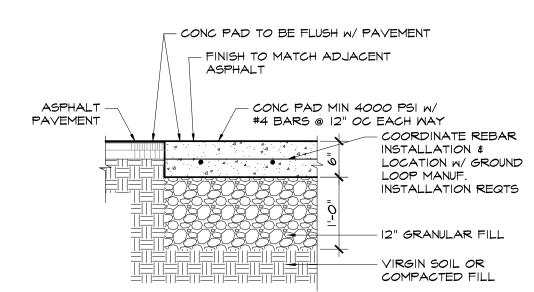
- PAVEMENT

QTY	LOCATION	OVERALL DIMENSIONS	LETTERS	AREA
	X BLADE SIGN	VERIFY IN FIELD	<u> </u>	> F
2	SITE (DIRECTIONAL)	VERIFY IN FIELD	VI F	∨ IF
I	X BUILDING (DIRECTIONAL)	VERIFY IN FIELD	VIF	> IF

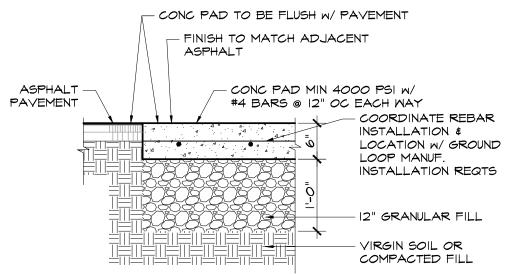
KEYED PLAN NOTES

SEE 4/AO.2.

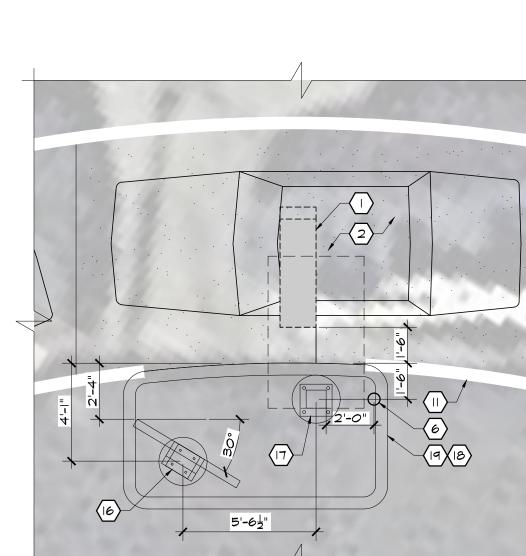
- /__ 18"X54" GROUND LOOP W/ I" PVC CONDUIT, HOME RUN CONDUIT TO DRIVE THRU TIMER MONITOR ADJACENT TO DRIVE THRU WINDOW. REFER TO SITE PLAN, DETAILS & ELECT DRAWINGS FOR CONDUIT SIZE REQUIREMENTS. MULTIPLE GROUND LOOP WIRING MUST BE IN SEPARATE CONDUITS TO AVOID INTERFERENCE.
- 20'x10'x6" THICK CONC PAD W/ REINFORCING.
 TOP OF SLAB SHALL BE FLUSH WITH ADJACENT PAVEMENT. CONTOUR CONC PAD TO MATCH THE ADJACENT CONC CURBING AS REQ'D.
- SIGN VENDOR TO PROVIDE "WELCOME BACK" FACE ON ETR DIRECTIONAL SIGN. SEE 8/AO.2.
- SIGN VENDOR TO PROVIDE "SEE YOU SOON" FACE ON ETR DIRECTIONAL SIGN. SEE 8/AO.2.
- (5) DRIVE THRU HEIGHT LIMIT BAR. SEE 6/AO.2.
- (6) CONCRETE FILLED STEEL BOLLARD. SEE 5/AO.2.
- (7) "DRIVE THRU LANE GRAPHIC". SEE 7/AO.2.
- $\langle 8
 angle$ "TRAFFIC ARROW BEFORE D/T LANE" [TP-01]. SEE 7/A0.2.
- (9) "DRIVE THRU START LANE GRAPHIC". SEE 7/AO.2.
- (10) "TYPICAL TRAFFIC ARROW" [TP-01]. SEE 7/A0.2.
- (11) LINE STRIPING [TP-01].
- D/T STACK & MENU BOARD CAMERA MTD TO BUILDING. COORD FINAL LOCATION W/ OWNER.
- (13) ETR DRIVE THRU WINDOW LOCATION. SIGN VENDOR TO PROVIDE NEW FACE ON ETR BLADE SIGN SIGN. SEE 9/A0.2.
- PROVIDE NEW VINYL SLATS FOR ETR CHAIN LINK FENCE AROUND ETR DUMPSTER. COLOR TO BE GRAY.
- (16) DIGITAL MENU BOARD SEE 3/AO.2.
- ORDER CANOPY W/ BUILT-IN CONFIRMATION DISPLAY & SPEAKER. SEE 3/AO.2.
- PATCH / REPAIR ALL SITE AS REQ'D TO MATCH EXIST IN ALL AREAS OF DEMOLITION. COORD W/ DI.I.
- (19) NEW CURBING TO ACCOMMODATE NEW DT MENU BOARD LOCATION.
- (20) ETR CONCRETE PAD & GROUND LOOP.
- SIGN VENDOR TO PROVIDE "DRIVE THRU" FACE ON ETR DIRECTIONAL SIGN. SEE 8/AO.2.



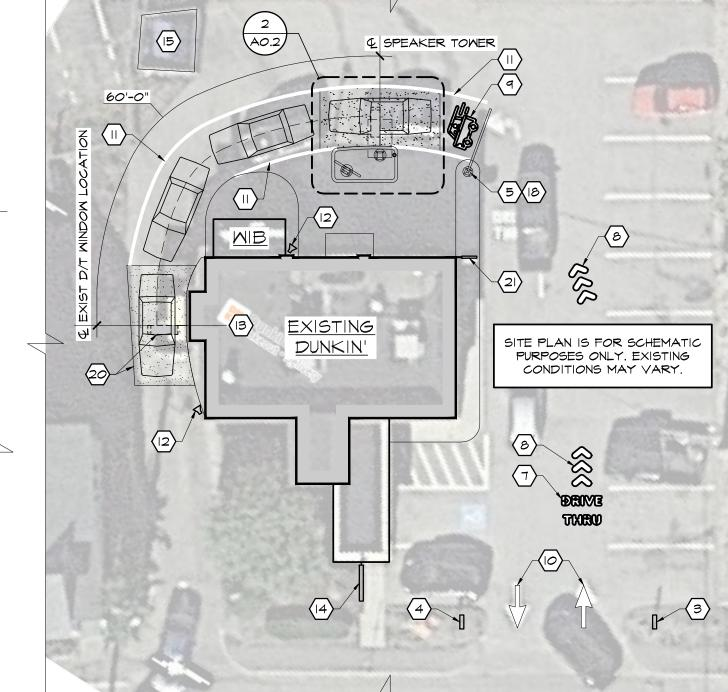
SECTION @ CONC PAD SCALE: 3/4" = 1'-0"



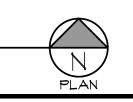




MENU BOARD LOCATION



SCHEMATIC SITE PLAN SCALE: 1/16" = 1'-0"





AHARONIAN

& ASSOCIATES INC.

ARCHITECTS

310 George Washington Highway

Suite 100

Smithfield, Rhode Island

0 2 9 1 7

T 401-232-5010

F 401-232-5080

WWW.ARCH-ENG.COM

DISCLAIMER

OWNERSHIP AND USE OF DOCUMENTS, DRAWINGS AND

SPECIFICATIONS ARE INSTRUMENTS OF PROFESSIONAL

ARCHITECT. THESE DOCUMENTS ARE NOT TO BE USED.

IN WHOLE OR IN PART, FOR ANY OTHER PROJECTS OR PURPOSES OR BY ANY OTHER PARTIES THAN THOSE PROPERLY AUTHORIZED BY CONTRACT WITHOUT THE

EXPRESS WRITTEN AUTHORIZATION OF THE ARCHITECT

REMARKS

DATE

REVISIONS

NUMBER

PROJECT TITLE

SERVICE AND SHALL REMAIN THE PROPERTY OF THE

PC# 307396 IMAGE: NEXTGEN WARM PALETTE

531 ISLINGTON STREET PORTSMOUTH, NH 0380 Rockingham County

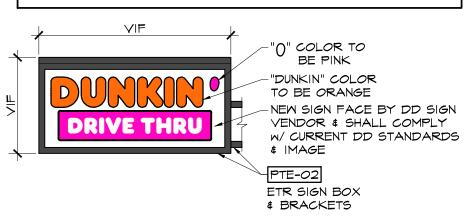
DRAWING TITLE SCHEMATIC SITE PLAN, SCHEDULE & DETAILS

PROJ NO NOV 19, 2021 2105 CHECKED BY ZRA

DRAWING NUMBER

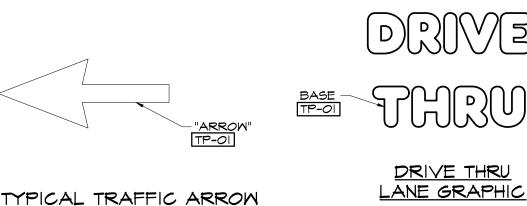
- DECORATED SECOND SURFACE VINYL.


- 5) SEE A7.2 & A7.3 FOR FINISH INFORMATION.



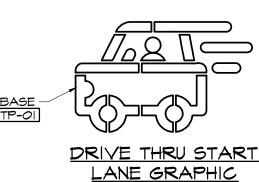
SITE GRAPHIC & STRIPING NOTES

- PROPERLY PREP THE ASPHALT BEING PAINTED VIA PRESSURE WASH BEFORE PAINTING ALL DIRECTIONAL GRAPHICS.
- 2) COORDINATE WITH FRANCHISEE ON FINAL LOCATIONS OF ALL GRAPHICS & DIRECTIONALS.
- 3) SEE FINISH SCHEDULES FOR TRAFFIC STRIPING INFORMATION.
- 4) PAINT TEMPLATE FOR SITE GRAPHIC AVAILABLE THROUGH PAVEMENT STENCIL COMPANY - SEE NATL. ACCOUNTS.

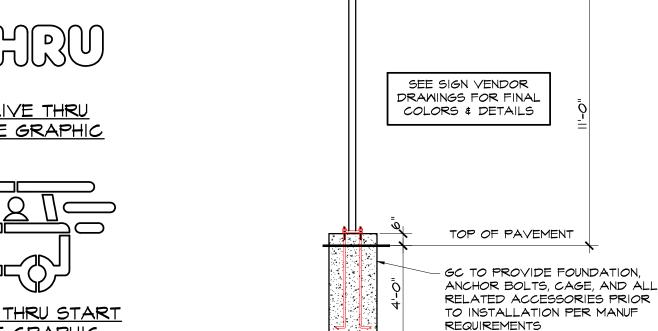




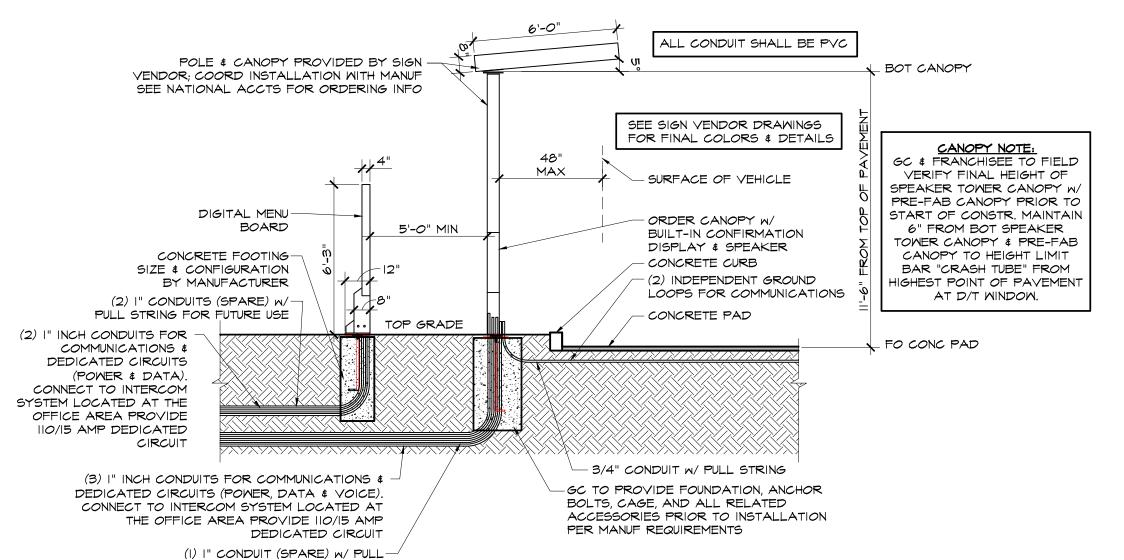
DRIVE THRU LANE











MENU BOARD & SPEAKER TOWER DETAIL

STRING FOR FUTURE USE NOT TO SCALE

SCALE: 1/4" = 1'-0"

BOLLARD DETAIL

SCALE: 1/2" = 1'-0"