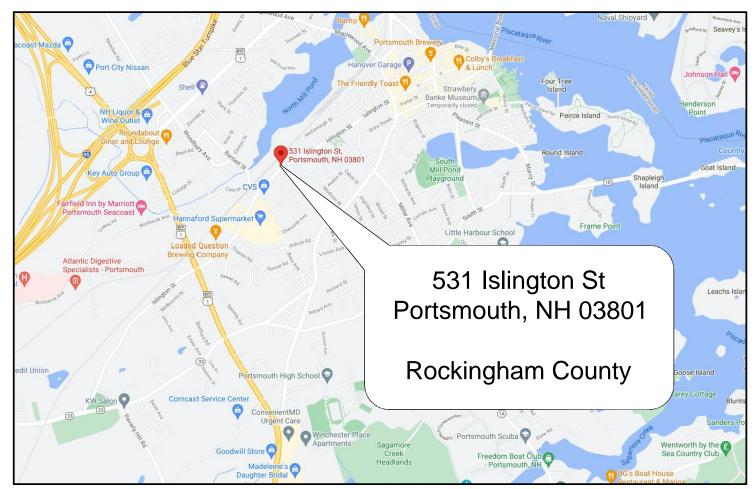
531 ISLINGTON STREET PORTSMOUTH, NEW HAMPSHIRE 03801 ROCKINGHAM COUNTY

NOVEMBER 19, 2021 FOR CONSTRUCTION

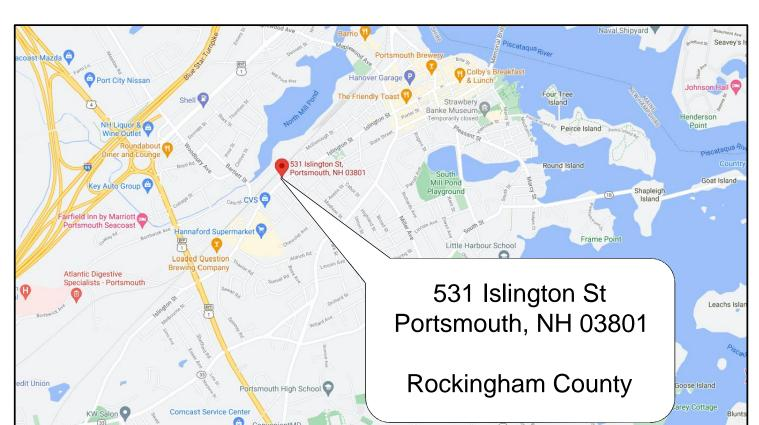


Project Design by:



AHARONIAN & ASSOCIATES INC. ARCHITECTS

310 George Washington Highway Suite 100 Smithfield, Rhode Island 0 2 9 1 7 T 4 0 1 - 2 3 2 - 5 0 1 0 F 401-232-5080 WWW.ARCH-ENG.COM



ABBREVIATION INDEX

EXIST

AND

@	AT	EXT
A/C	AIR CONDITIONING	FCB
AF	ABOVE FLOOR	FD
ALUM	ALUMINUM	FIN
ALT	ALTERNATE	FL
APPROX	APPROXIMATE	FO
BD	BOARD	FR
BG	BELOW GRADE	FT
BLDG	BUILDING	FURN
BM BSMT	BEAM BASEMENT	GA
BTWN	BETWEEN	GALV
ВОТ	ВОТТОМ	GYP BD
C/L	CENTER LINE	HDWD
CT	CERAMIC TILE	HDR
CLG	CEILING	HM
CLO	CLOSET	HORIZ
CM	CONSTRUCTION MGR	HGT
CMU	CONC MASONRY UNIT	ID
COL	COLUMN	INSUL
CONC	CONCRETE	INT
CONT	CONTINUOUS	JT
CONST	CONSTRUCTION	KIT
DEPT	DEPARTMENT	LAM
DTL	DETAIL	LAV
DIA/4	DIAMETER	LT
DIM	DIMENSION	MAS
DISP	DISPENSER	MAX
DN	DOWN	MECH
DR	DOOR	MTL
DS	DOWNSPOUT	MANUF
DMG	DRAWING	MIN
EA	EACH	MISC
EL	ELEVATION	MO

ELECTRICAL

EQUIPMENT

EXIST TO REMAIN

EQUIP

EXISTING	NTS
EXTERIOR	OA
FIBER CEMENT BD	00
FLOOR DRAIN	OCH
FINISH	
FLOOR	007
FACE OF	
FIRE RETARDANT	OD
FOOT	OPNG
FURNITURE	OPT
GAUGE	PL
GALVINIZED	PLAM
GYPSUM BOARD	PLUMB
HARDWOOD	PLYMD
HEADER	PR
HOLLOM METAL	PROP
HORIZONTAL	PSF
HEIGHT	PSI
INSIDE DIAMETER	PT
INSULATION	PTD
INTERIOR	PVC
JOINT	
KITCHEN	QT .
LAMINATE	QTY
LAVATORY	RAD
LIGHT	REF
MASONRY	REINF
MAXIMUM	REV
MECHANICAL	REQD
METAL	RES
MANUFACTURER	RM
MINIMUM	RO

MISCELLANEOUS

MOUNTED

NUMBER

NOMINAL

MTD

NOM

MASONRY OPENING

NOT IN CONTRACT

	NOT TO SCALE	
	OVERALL	
	ON CENTER	
	ON CENTER	
	HORIZONTALLY	
	ON CENTER	
	VERTICALLY	
	OUTSIDE DIAMETER	
5	OPENING	
	OPTIONAL	
	PLATE	
1	PLASTIC LAMINATE	
íB	PLUMBING	
ND	PLYWOOD	
	PAIR	
9	PROPERTY	
	PER SQUARE FOOT	
	PER SQUARE INCH	
	PRESSURE TREATED	
	PAINTED	
	POLY VINYL	
	CHLORIDE	
	QUARRY TILE	

QUANTITY

REVISION

REQUIRED

RESILIENT

SCHEDULE

SECTION

SHEET

SIMILAR

SPECIFICATION

ROOM

SCHED

SEC

RADIUS

STD STL STRUCT SUSP TBD THK THRU TOP TOS TOSL TRT TYP UNO VΒ \vee CT VERT VIF VMC MDREFRIGERATOR W/O REINFORCING MMF ROUGH OPENING SQUARE FOOT

STANDARD

STRUCTURAL

SUSPENDED

TELEPHONE

TOP OF PLATE

TOP OF STEEL

TOP OF SLAB

UNLESS NOTED

VINYL COMPOSITION

VINYL WALL COVERING

VERIFY IN FIELD

WATER CLOSET

WATERPROOFING

MELDED MIRE FABRIC

OTHERWISE

VINYL BASE

VERTICAL

MOOD

MITHOUT

MEIGHT

TO BE DETERMINED

STEEL

THICK

THROUGH

TREATED

TYPICAL

DUNKIN' BRANDS REVIEW FOR DESIGN CONFORMANCE ONLY SQUARE STAINLESS STEEL

APPROVAL FOR THESE PLANS BY DUNKIN' DONUTS DOES NOT IMPLY THAT DUNKIN' BRANDS HAS REVIEWED THEM FOR CONFORMITY TO APPLICABLE CODES OR REGULATIONS.

☐ APPROVED

APPROVED AS NOTED: Submit Record Copy for Archives ☐ DISAPPROVED AS NOTED: Revise and Resubmit

☐ INCOMPLETE INFORMATION: Add requested information and resubmit

DATE

DUNKIN' BRANDS Construction Manager

307396

FRANCHISEE

DOROTHY NORMAND MOBILE: (603) 770-8229 EMAIL: ddsalemanormand@gmail.com

CONSTRUCTION MANAGER

CHRIS JESSON OFFICE: (339) 222-6471 FAX: (781) 737-4541 EMAIL: CJesson@inspirebrands.com

DUNKIN' BRANDS DATA

<u>IMAGE TYPE:</u> NEXTGEN IMAGE: WARM PALETTE

STORE DIMENSIONS: 366 NET SF ± SERVICE AREA: DINING/SALES AREAS: 183 NET SF ± 304 NET SF ± BACK ROOM: OFFICE: 91 NET SF ± RESTROOM(S): 47 NET SF ± <u>59 NET SF ±</u> WALK-IN BOX:

1,050 NET SF ± RESTROOMS: # OF RESTROOMS: PUBLIC ACCESS

HANDICAP ACCESSIBLE:

N/A <u>SEATING:</u> <u>DRIVE-THRU:</u> APPLICABLE: # OF D/T WINDOWS MENU BOARD TYPE: 2 PANEL W/

SEP. SPEAKER ESCAPE LANE: MDW TO MENU BD CAR STACKING: 4 CARS

PROJECT DATA

ALTERATION LEVEL: 3

W/ AMENDMENTS

LOCATIONS.

CODES, RULES, REGULATIONS FEDERAL, STATE AND MUNICIPAL LAWS PORTSMOUTH, NEW HAMPSHIRE RULES AND/OR

REGULATIONS INTERNATIONAL EXISTING BUILDING CODE 2015 W/ AMENDMENTS

INTERNATIONAL ENERGY CONSERVATION CODE 2015; W/ AMENDMENTS

NTERNATIONAL MECHANICAL CODE 2015 M/ AMENDMENTS INTERNATIONAL PLUMBING CODE 2015

NATIONAL ELECTRICAL CODE 2017 W/ AMENDMENTS

INTERNATIONAL FIRE CODE, 2018

LIFE SAFETY CODE 2015 NFPA 101 NEW HAMPSHIRE STATE FIRE CODE; SAF-C 6000 W/ NFPA I, UNIFORM FIRE CODE 2015

ANSI AIIT.I 2009 ACCESSIBILITY CODE NEW HAMPSHIRE CODE FOR BARRIER-FREE DESIGN ANY PREVAILING RULES, REGULATIONS PERTAINING TO ADEQUATE PROTECTION AND/OR GUARDING OF ANY MOVING PARTS OR OTHERWISE HAZARDOUS

ALL CONTRACTORS AND SUBCONTRACTORS SHALL COMPLY WITH REQUIREMENTS OF THE OCCUPATIONAL SAFETY AND HEALTH ACT OF 1970 OR REVISIONS THERETO, WHICH ARE APPLICABLE DURING THE TERM OF THIS CONTRACT AND HOLD THE OWNER AND/OR HIS/HER AGENTS HARMLESS FROM ANY CLAIM OR LOSS THAT MAY RESULT FROM VIOLATIONS OF OR CLAIMS UNDER THIS ACT

IPC 2015 W/ AMENDMENTS
403.3 EXCEPTION #2:
PUBLIC TOILET FACILITIES SHALL NOT BE REQUIRED IN STRUCTURES AND TENANT SPACES INTENDED FOR QUICK TRANSACTIONS, INCLUDING TAKEOUT, PICKUP & DROP-OFF, HAVING A PUBLIC ACCESS AREA LESS THAN OR EQUAL TO 300 SQUARE FEET

INDEX OF DRAWINGS

<u>DWG NO</u>	DESCRIPTION
54.4	DEMOLITION EL COD DI ANI
D1.1	DEMOLITION FLOOR PLAN
D1.2	DEMOLITION CEILING PLAN
D3.1	DEMOLITION ELEVATIONS
A0.1	ADMINISTRATIVE REQUIREMENTS, SCHEDULE OF RESPONS., EGRESS & OCCUPANCY DIAGRAMS
A0.2	SCHEMATIC SITE PLAN, SCHEDULE & DETAILS
A1.0	SLAB PENETRATION PLAN & DETAIL
A1.1	FLOOR PLAN, DOOR SCHEDULE & DETAILS
A1.2	FLOOR FINISH PLAN & DETAILS
A1.3	REFLECTED CEILING PLAN, SCHEDULE & DETAILS
A3.1	EXTERIOR ELEVATIONS
A3.2	EXTERIOR DETAILS
A3.3	COLORED EXTERIOR ELEVATIONS
A4.1	WALL SECTIONS & DETAILS
A6.1	INTERIOR ELEVATIONS & DETAIL
A7.0	MASTER FINISH SCHEDULES
A7.1	MASTER FINISH SCHEDULES
A7.2	MASTER FINISH SCHEDULES
A7.3	MASTER FINISH SCHEDULES
A7.4	NATIONAL ACCOUNTS
K1.1	EQUIPMENT PLAN
K1.2	EQUIPMENT SCHEDULE
P1.1	WASTE & VENT LINE PLUMBING PLAN & SCHEDULE
P1.2	WATER LINE PLUMBING PLAN & DETAILS
P2.1	OPTION #4 WATER FILTRATION SYSTEM DETAIL
E0.1	GENERAL ELECTRICAL NOTES
E1.1	POWER PLAN, SCHEDULES & DETAILS
E1.2	POS COMMUNICATIONS PLAN, SCHEDULE & DETAILS

BUILDING CODE DESIGN CRITERIA

DD USE GROUP: (EXISTING) BUSINESS (B) PROPOSED: NO CHANGE DD CONSTRUCTION TYPE: (EXISTING) ASSUMED TYPE 3B PROPOSED: NO CHANGE DD AREA:

EXISTING: 1,235 ± GROSS SF PROPOSED: NO CHANGE

DD OCCUPANT LOAD: (SEE AO.I FOR OCCUPANCY DIAGRAM) STANDING AREA (PUBLIC) $43 \pm / 5 N = 9 OCCUPANTS$

KITCHEN AREA (NON PUBLIC) $418 \pm / 200 G = 3 OCCUPANTS$ UTILITY/STORAGE (NON PUBLIC) $461 \pm / 300 G = 2 OCCUPANTS$

OFFICE (NON PUBLIC) $|2| \pm / |00| G = 2 OCCUPANTS$ TOTAL OCCUPANT LOAD = 16 LENGTH OF EXIT ACCESS TRAVEL:

200' MAXIMUM W/O SPRINKLER SYSTEM SPRINKLER SYSTEM: NONE

FIRE ALARM SYSTEM: EXISTING TO REMAIN DD HEATING/COOLING: EXISTING TO REMAIN

DD ELECTRICAL SYSTEM: EXISTING TO REMAIN - 120/208V, 3ph

CD A DUIL CYMPOLG

GRAPHIC	STMBOLS		
× Axx x	INTERIOR ELEVATION NUMBER/SHEET	$\langle \! \! \! \! \! \! \! \! \! \! \! \! \! \! \! \! \! \! \!$	KEYED PLAN NOTES
×	R	XXX	ROOM NUMBER
X AX.X	SECTION OR DETAIL KEY NUMBER/SHEET	XXX	FINISH NUMBER
(X)-()	DETAIL KEY	$\langle xxx \rangle$	DOOR TYPE
		XXX	EQUIPMENT TAG
	ETR CONSTRUCTION	<u> </u>	PARTITION TYPE
	EXIST CONSTRUCTION TO BE REMOVED		AREAS NOT IN SCOP
	NEW PARTITION		SLAB DEMO/INFILL

ADA STATEMENT

I HEREBY CERTIFY THAT THE PLANS AND DRAWINGS FOR THIS PROJECT WERE DRAWN IN ACCORDANCE WITH ALL FEDERAL, STATE AND LOCAL LAWS, INCLUDING, BUT NOT LIMITED TO, THE AMERICANS WITH DISABILITIES ACT (THE "ADA"), THE ADA ACCESSIBILITY GUIDELINES AND ANY STATE OR LOCAL ACCESSIBILITY CODES, REGULATIONS, OR STANDARDS

ARCHITECT'S SIGNATURE HERE

DATE

GENERAL DEMOLITION NOTES

- ALL RULES AND REGULATIONS GOVERNING THE RESPECTIVE UTILITIES SHALL BE OBSERVED IN EXECUTING ALL WORK UNDER THIS SECTION. ALL WORK SHALL BE EXECUTED IN SUCH A MANNER AS TO PREVENT ANY DAMAGE TO THE EXISTING BUILDING, SERVICE UTILITY LINES AND STRUCTURES.
- 2) THE CONTRACTOR SHALL ASSUME FULL RESPONSIBILITY FOR DAMAGES TO THE EXISTING BUILDING AS WELL AS ADJOINING PRIVATE SPACES AND PROPERTY CAUSED BY HIS SUBCONTRACTOR'S EQUIPMENT AND PERSONNEL.
- 3) PERFORM THE WORK IN SUCH A MANNER AS TO CAUSE NO INTERFERENCE WITH ACCESS BY THIS SUBCONTRACTOR OR OTHER CONTRACTORS TO ALL PORTIONS OF THE BUILDING AS NECESSARY FOR THE NORMAL CONDUCT OF THEIR WORK.
- 4) THE CONTRACTOR SHALL NOT COMMENCE WORK UNTIL ITEMS SCHEDULED TO REMAIN HAVE BEEN ADEQUATELY PROTECTED. TAKE ALL POSSIBLE PRECAUTIONS TO AVOID DAMAGING THOSE ITEMS WHICH HAVE BEEN SPECIFIED BY THE OWNER TO BE SALVAGED AND/OR STOCKPILED.
- 5) WALK-IN BOXES TO REMAIN FULLY OPERATIONAL THROUGHOUT DURATION OF PROJECT.

<u>PREPARATION</u>

- I) NOTIFY ALL CORPORATIONS, COMPANIES, INDIVIDUALS OR LOCAL AUTHORITIES OWNING, OR HAVING JURISDICTION OVER UTILITIES RUNNING TO, THROUGH OR ACROSS AREAS TO BE DISTURBED BY DEMOLITION OPERATIONS.
- 2) HAVE ALL UTILITY SERVICES NOT OTHERWISE DESIGNATED TO BE DISCONNECTED BY THE CONTRACTOR, DISCONNECTED AT SERVICE MAINS BY THE GOVERNING UTILITY INVOLVED, UNLESS OTHERWISE SHOWN ON THE DRAWINGS OR DIRECTED BY THE ARCHITECT.

<u>DEMOLITION</u>

- I) DEMOLISH DESIGNATED EXISTING FEATURES ABOVE AND BELOW FLOOR LEVELS, WITHIN THE CONTRACT LIMIT LINES, AS NOTED TO PREPARE THE BUILDING FOR ALL OTHER WORK AS SPECIFIED OR AS SHOWN ON THE DRAWINGS AND AS ORDERED BY THE
- 2) COMPLY WITH ALL STATE OF NEW HAMPSHIRE DEPARTMENT OF HEALTH STANDARDS DURING DEMOLITION OPERATIONS.
- 3) REMOVE AND SALVAGE MATERIAL REQUIRED FOR LATER REUSE AS SHOWN ON THE DRAWINGS AND AS DIRECTED BY THE
- 4) REMOVE AND DISPOSE OF ALL UNSUITABLE MATERIAL OFF SITE. THE OWNER SHALL HAVE RIGHT OF FIRST REFUSAL FOR ALL MATERIALS. REMOVE ANY STOCKPILED MATERIAL DEEMED SURPLUS BY THE ARCHITECT AT NO ADDITIONAL COST TO THE
- 5) REFER TO KEYED DEMOLITION NOTES AND THE DEMOLITION FLOOR PLAN FOR FURTHER CLARIFICATION OF ITEMS SCHEDULED FOR

<u>DISPOSAL AND CLEAN UP</u>

- I) PROMPTLY REMOVE ANY DEMOLITION DEBRIS OR SIMILAR MATERIAL, KEEPING THE AREA CLEAN AT ALL TIMES.
- 2) DEMOLISHED MATERIAL
- A) ALL DEMOLISHED MATERIAL DECLARED UNSUITABLE BY THE ARCHITECT SHALL BECOME THE PROPERTY OF THE CONTRACTOR AND SHALL BE LEGALLY DISPOSED OF OFF THE PREMISES, UNLESS OTHERWISE INDICATED OR SPECIFIED.
- B) KEEP ALL EXITS, PUBLIC WAYS AND EGRESS PASSAGEWAYS CLEAR OF ALL DEBRIS AT ALL TIMES.
- 3) PREMISES: LEAVE THE PREMISES IN A SAFE, CLEAN AND RELATIVELY ORDERLY CONDITION UPON COMPLETION OF WORK.

ALL ITEMS SHOWN DASHED — — — ARE TO BE REMOVED

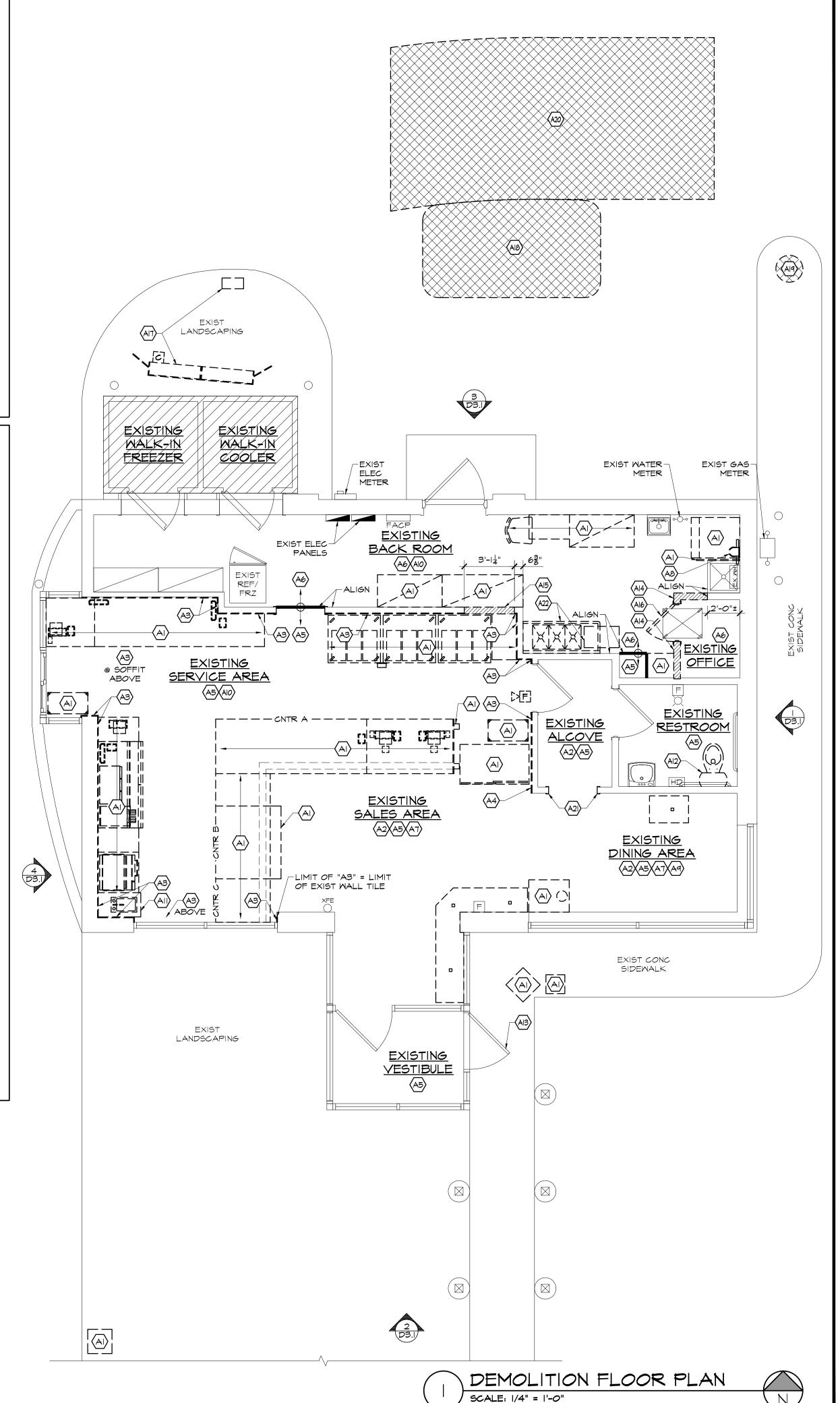
A# FLOOR DEMO NOTES


- REMOVE MILLWORK, COUNTERTOPS, EQUIPMENT & ALL RELATED ACCESSORIES AS SHOWN. SOME EQUIPMENT MAY BE SALVAGED & REUSED IN NEW LAYOUT AT FRANCHISEE'S DISCRETION. CUT & CAP ELECTRICAL, WASTE AND/OR WATER LINES AS REQ'D TO RECEIVE NEW WORK.
- REMOVE ALL WALL FINISHES, WALL PAPER, WOOD CHAIR RAIL & WALL MOUNTED EQUIPMENT. SALVAGE WALL MOUNTED EQUIPMENT FOR REINSTALLATION IN NEW LAYOUT. WOOD WINDOW SILLS TO REMAIN. REMOVE ANY DAMAGED WOOD SILLS / TRIM AS REQ'D.
- REMOVE TILE WALL FINISH, TILE WALL BASE & SUBSTRATE BACK TO ETR STUDS. SALVAGE ANY WALL MOUNTED EQUIPMENT FOR REINSTALLATION IN NEW LAYOUT.
- REMOVE WALL FINISH, TILE WALL BASE & GYP BOARD BACK TO ETR STUDS AS REQ'D FOR NEW SUBSTRATE @ NEW TILE ACCENT WALL. SALVAGE ANY WALL MOUNTED EQUIPMENT FOR REINSTALLATION / RELOCATION.
- (A5) REMOVE TILE WALL BASE & FLOOR TILE IN THIS AREA.
- (A6) FLOOR TILE TO REMAIN IN THIS AREA.

REINSTALLATION.

- (A7) REMOVE ALL SEATING, TABLE TOPS & TABLE BASES.
- REMOVE EXISTING ICE MACHINE WATER FILTRATION STOLET PLUMBING DWGS.

 ACCESSORIES, MAINTAIN WATER PIPING FOR REUSE COORD W/ PLUMBING DWGS.
- (A9) CUT EXISTING WALLS FOR POS/POWER CONDUIT AS REQ'D. SEE ELEC DWGS.
- CUT EXIST CONC SLAB AS REQ'D IN ALL AREAS OF REQUIRED WASTE PIPING & ELEC CONDUIT INSTALLATION. COORD EXTENT OF WORK / SLAB CUTTING IN FIELD W/
- EXISTING WASTE CONDITIONS. SEE AI.O, PLUMB DWGS & ELEC DWGS. REMOVE HAND SINK, ALL RELATED ACCESSORIES & SALVAGE FOR REINSTALLATION. MAINTAIN WATER & WASTE LINES FOR REUSE.
- REMOVE TOILET ALL RELATED ATTACHMENTS AS REQ'D FOR NEW FLOOR FINISH.
 MAINTAIN PLUMBING CONNECTIONS FOR REUSE. SALVAGE TOILET FOR
- (AI3) REMOVE "D" DOOR PULL & ALL RELATED ACCESSORIES.
- REMOVE PARTITION AS INDICATED BY . REMOVE ALL MECHANICAL, PLUMBING & ELECTRICAL ITEMS WITHIN (IF EXISTS) & CAP OR ABANDON AS REQD.
- REMOVE PORTION OF PARTITION AS INDICATED BY 7 FOR DOOR INSTALLATION AS REQ'D. REMOVE ALL MECHANICAL, PLUMBING & ELECTRICAL ITEMS WITHIN (IF EXISTS) & CAP OR ABANDON AS REQD. COORD w/ Al.I.
- (AI6) REMOVE DOOR, FRAME & ALL RELATED ACCESSORIES.
- REMOVE EXISTING D/T MENU BOARD, SPEAKER TOWER, CONCRETE FOUNDATION, ELEC \$ POS CONDUITS \$ ALL RELATED ACCESSORIES. SEE AO.2.
- REMOVE PORTION OF SITE WORK AS REQ'D FOR NEW CURBING, D/T MENU BOARD & SPEAKER TOWER INSTALLATION. COORD W/ MANUFACTURER FOR D/T MENU BOARD ELEC, POS & ALL OTHER INSTALLATION REQUIREMENTS. SEE AO.2.
- REMOVE PORTION OF PAVEMENT & CONCRETE CURBING AS REQ'D FOR D/T HEIGHT LIMIT BAR FOUNDATION & ELEC CONDUIT INSTALLATION. SEE AO.2. GC TO COORD FINAL LOCATION IN FIELD W/ FRANCHISEE & CM.
- REMOVE PORTION OF PAVEMENT & CONCRETE CURBING AS REQ'D FOR 20'XIO'X6" THICK CONCRETE PAD. SEE AO.2. GC TO COORD FINAL LOCAITON IN FIELD W/ FRANCHISEE & CM. SEE AO.2.
- (A2) REMOVE FRAME & ALL RELATED ACCESSORIES.
- REMOVE 3-BAY SINK, ABOVE-GROUND GREASE TRAP & ALL RELATED ACCESSORIES.
 MAINTAIN WATER LINES FOR REUSE. CUT & CAP WASTE LINES BACK TO FLOOR AS REQ'D. CHEM SYSTEM TO REMAIN.





AHARONIAN & ASSOCIATES INC. ARCHITECTS

310 George Washington Highway Suite 100 Smithfield, Rhode Island

0 2 9 1 7 T 401-232-5010 F 401-232-5080 WWW.ARCH-ENG.COM

DISCLAIMER

OWNERSHIP AND USE OF DOCUMENTS, DRAWINGS AND SPECIFICATIONS ARE INSTRUMENTS OF PROFESSIONAL SERVICE AND SHALL REMAIN THE PROPERTY OF THE ARCHITECT. THESE DOCUMENTS ARE NOT TO BE USED, IN WHOLE OR IN PART, FOR ANY OTHER PROJECTS OR PURPOSES OR BY ANY OTHER PARTIES THAN THOSE PROPERLY AUTHORIZED BY CONTRACT WITHOUT THE EXPRESS WRITTEN AUTHORIZATION OF THE ARCHITECT.

NUMBER

REVISIONS

REMARKS DATE

FOR CONSTRUCTION

PC# 307396

IMAGE: NEXTGEN WARM

PALETTE


531 ISLINGTON STREET PORTSMOUTH, NH 0380°


Rockingham County DRAWING TITLE

PLAN

DEMOLITION FLOOR PLAN

PROJ NO NOV 19, 2021 2105 CHECKED BY DRAWING NUMBER





310 George Washington Highway
Suite 100
Smithfield, Rhode Island
0 2 9 1 7

T 4 0 1 - 2 3 2 - 5 0 1 0
F 4 0 1 - 2 3 2 - 5 0 8 0

DISCLAIMER

WWW.ARCH-ENG.COM

OWNERSHIP AND USE OF DOCUMENTS, DRAWINGS AND SPECIFICATIONS ARE INSTRUMENTS OF PROFESSIONAL SERVICE AND SHALL REMAIN THE PROPERTY OF THE ARCHITECT. THESE DOCUMENTS ARE NOT TO BE USED, IN WHOLE OR IN PART, FOR ANY OTHER PROJECTS OR PURPOSES OR BY ANY OTHER PARTIES THAN THOSE PROPERLY AUTHORIZED BY CONTRACT WITHOUT THE EXPRESS WRITTEN AUTHORIZATION OF THE ARCHITECT.

REVISIONS
NUMBER REMARKS DATE

FOR CONSTRUCTION

PROJECT TI

PC# 307396
IMAGE: NEXTGEN WARM

PALETTE

531 ISLINGTON STREET PORTSMOUTH, NH 0380' Rockingham County

DRAWING TITLE

DEMOLITION CEILING PLAN

DATE PROJ NO

NOV 19, 2021 21057

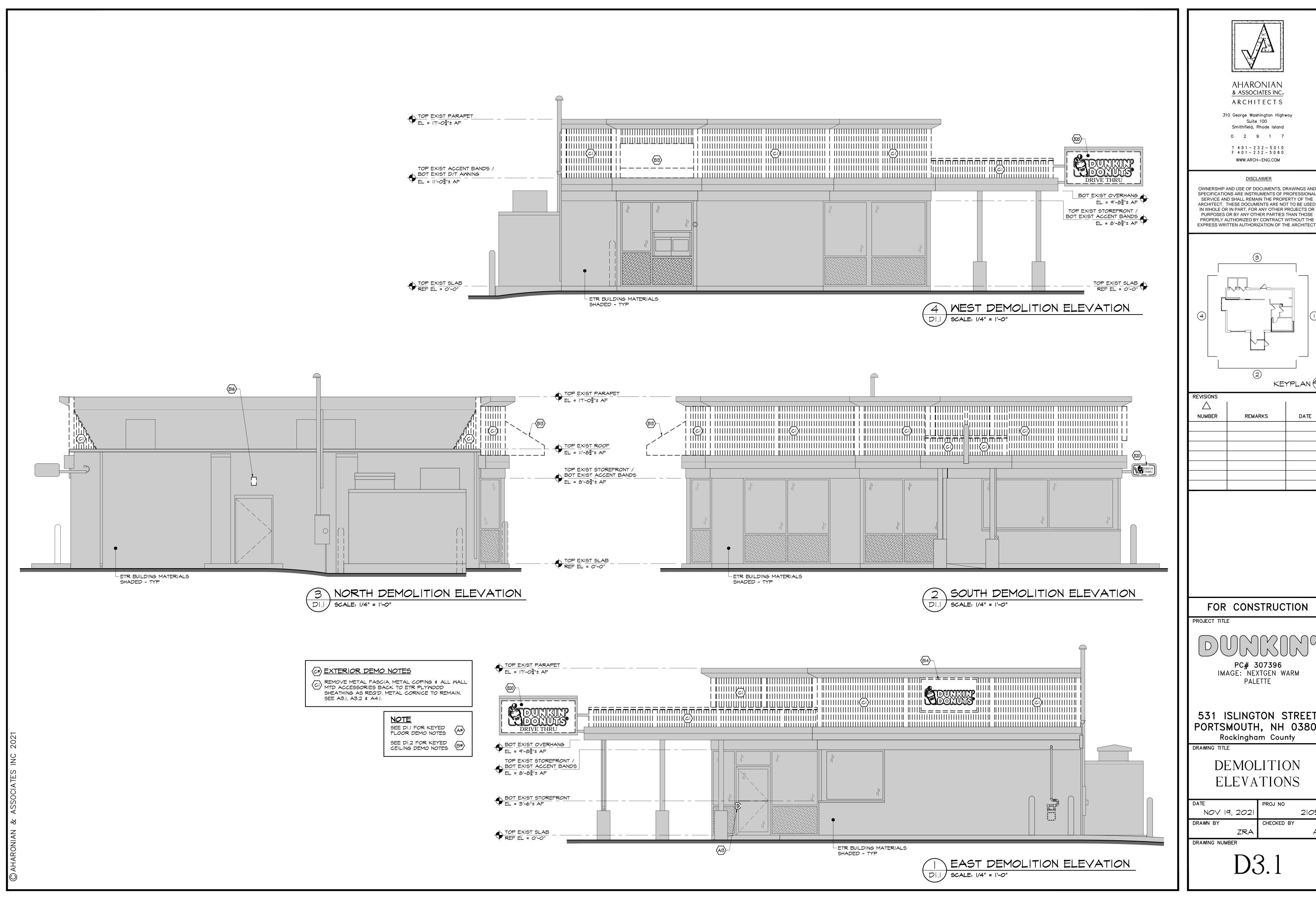
DRAWN BY CHECKED BY

ZRA AH

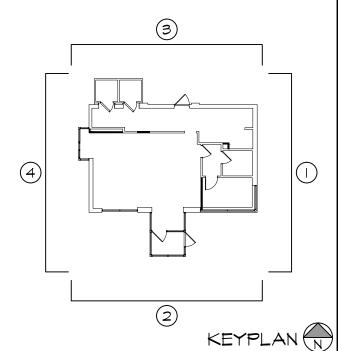
DRAWING NUMBER

D1

D1.2



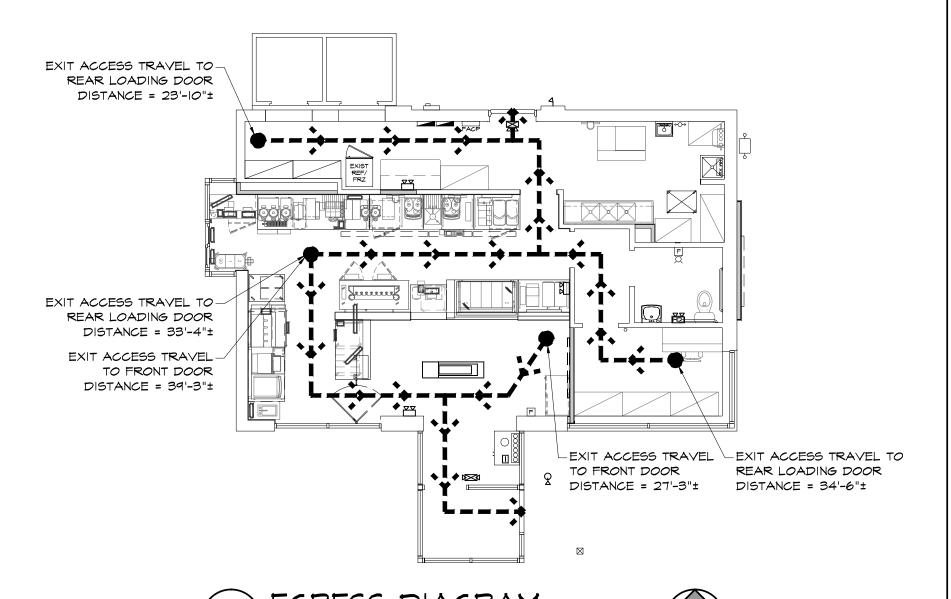
OWNERSHIP AND USE OF DOCUMENTS, DRAWINGS AND SPECIFICATIONS ARE INSTRUMENTS OF PROFESSIONAL SERVICE AND SHALL REMAIN THE PROPERTY OF THE ARCHITECT. THESE DOCUMENTS ARE NOT TO BE USED, IN WHOLE OR IN PART, FOR ANY OTHER PROJECTS OR PURPOSES OR BY ANY OTHER PARTIES THAN THOSE PROPERLY AUTHORIZED BY CONTRACT WITHOUT THE

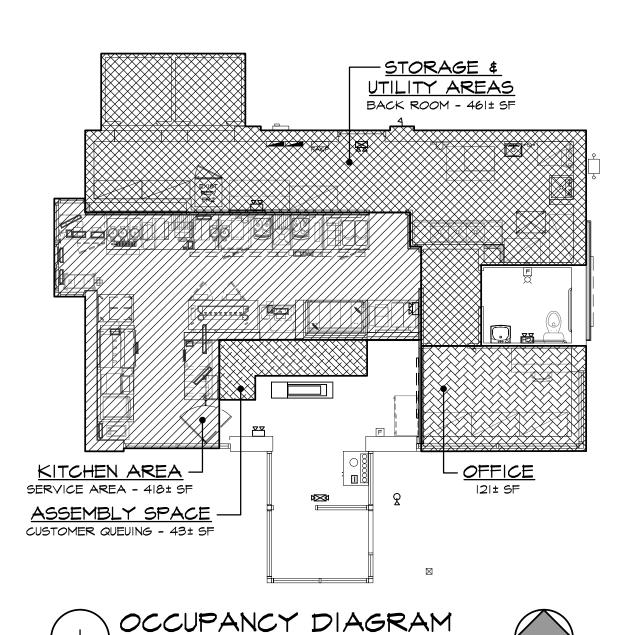


DATE

531 ISLINGTON STREET PORTSMOUTH, NH 03801

2105





SCHEDULE OF RESPONSIBILITY

** GC TO COORDINATE INSTALLATION OPTIONS

ALL WORK SHALL BE PROVIDED (SUPPLIED & INSTALLED) BY THE DUNKIN' DONUTS GO UNLESS OTHERWISE NOTED IN THIS SCHEDULE OR ELSEWHERE IN THE DRAWINGS.

ALL MENTION THROUGHOUT THIS SET OF "OWNER" SHALL BE IN REFERENCE TO THE DUNKIN' DONUTS FRANCHISEE.

ALL MENTION THROUGHOUT THIS SET OF "OTHERS" SHALL BE IN REFERENCE TO A VENDOR UNDER SEPARATE

CONTRACT MITH THE DUNKIN' DONUTS FRANCHISEE.

GC SHALL BE RESPONSIBLE FOR COORDINATION OF INSTALLATION OF ALL ITEMS RELATED TO THE DUNKIN' DONUTS ON THE JOB SITE.

DIVISION ITEM	SUPPLIED BY	INSTALLED BY	M-E-P ROUGH-INS	FINAL M-E-P CONNECTIONS
DIV 10 - SPECIALTIES	ļ			
BUILDING SIGNS	OTHERS	OTHERS	GC	OTHERS
SITE SIGNS, INCLUDING EXTERIOR MENU BOARD	OTHERS	OTHERS	GC	OTHERS
SITE SIGNS STRUCTURAL SUPPORT (FOOTINGS & BOLTS)	OTHERS	60	60	N/A
INTERIOR DIGITAL MENU BOARD	OTHERS	OTHERS	GC*	OTHERS
PRE-FAB METAL CANOPY	GC	GC**	60	GC
DIV II - EQUIPMENT				
KITCHEN EQUIPMENT	OTHERS	OTHERS	GC	GC
DIV 12 - FURNISHINGS				
WALL ART	OTHERS	OTHERS	N/A	N/A
MILLWORK	OTHERS	**	GC	GC
FURNITURE	OTHERS	OTHERS	60	60
DIV 22 - PLUMBING				
PLUMBING FIXTURES (EXCEPT 3-BAY AND HAND SINKS)	GC	GC	GC	GC
PLUMBING FIXTURES: 3-BAY \$ HAND SINKS	OTHERS	OTHERS	60	60
DIV 26 - ELECTRICAL				
POS POWER & DATA	OTHERS	OTHERS	OTHERS	OTHERS
ELECTRICAL WIRING & CONDUITS FOR SITE SIGNS, GROUND LOOPS & EXTERIOR MENU BOARD	OTHERS	GC	GC	GC
DIV 27 - COMMUNICATIONS	•			•
CEILING MOUNTED SPEAKERS & RECEIVER	OTHERS	GC	GC	GC
CCTV SYSTEM	OTHERS	OTHERS	OTHERS	OTHERS
POS SYSTEM	OTHERS	OTHERS	OTHERS	OTHERS

01005 - ADMINISTRATIVE REQUIREMENTS

01005-1: REFERENCE

- A. THESE SPECIFICATIONS ARE TO SERVE AS A SUPPLEMENT TO ALL OTHER DRAWINGS. WHERE THERE IS A CONFLICT IN REQUIREMENTS OF THOSE DRAWINGS, THE MOST STRINGENT OR PROHIBITIVE SHALL APPLY.
- B. AIA GENERAL CONDITIONS (A201) ARE HEREBY INCORPORATED INTO THE CONTRACT DOCUMENTS BY REFERENCE.

01005-2: SECTION INCLUDES

- A. CODES, RULES AND REGULATIONS
- B. CONTRACTOR USE OF PREMISES
- _____
- C. TEMPORARY FACILITIES
- D. COORDINATION
- E. FIELD ENGINEERING
- F. EXISTING UTILITIES AND STRUCTURES
- G. CONTRACTOR QUALITY CONTROL
- L DELIVERY HANDLING AND STORAGE OF MATERIAL
- H. DELIVERY, HANDLING AND STORAGE OF MATERIALS
- . PROTECTION OF INSTALLED WORK
- J. SUBMITTALS
- K. SUBSTITUTIONS
- L. PROJECT CLOSEOUT
- 01005-3: CODES, RULES, REGULATIONS

A. SEE COVER SHEET OIOO5-4: CONTRACTOR USE OF PREMISES

- A. WORK BEING PERFORMED UNDER SEPARATE CONTRACTS WITH THE OWNER COULD BE CONCURRENT WITH WORK UNDER THIS CONTRACT. COORDINATE WORK UNDER THIS CONTRACT, SUCH AS SEQUENCE AND ACCESS WITH OTHER SEPARATE CONTRACTORS AS DIRECTED BY THE OWNER.
- B. LIMIT USE OF PREMISES FOR WORK AND FOR CONSTRUCTION OPERATIONS AND TO ALLOW FOR WORK BY OTHER CONTRACTORS.

01005-5: TEMPORARY FACILITIES

- A. CONTRACTOR IS TO LIMIT ITS ENTIRE WORK FORCE TO THE BUILDING AND IMMEDIATE SITE
 - I. CONTRACTOR SHALL PROVIDE TEMPORARY FACILITIES FOR ITS USE ON THE SITE, INCLUDING TEMPORARY OFFICE AND SANITARY FACILITIES.
- B. CONTRACTOR SHALL PROVIDE ALL LABOR, MATERIALS AND EQUIPMENT REQUIRED FOR

PERFORMANCE OF THE WORK. OIOO5-6: COORDINATION

A. COORDINATE THE WORK TO ASSURE EFFICIENT AND ORDERLY SEQUENCE OF INSTALLATION OF CONSTRUCTION ELEMENTS, WITH PROVISIONS FOR ACCOMMODATING ITEMS INSTALLED LATER.

- B. VERIFY CHARACTERISTICS OF ELEMENTS OF INTERRELATED OPERATING EQUIPMENT ARE COMPATIBLE; COORDINATE WORK HAVING INTERDEPENDENT RESPONSIBILITIES FOR INSTALLING, CONNECTING TO AND PLACING IN SERVICE SUCH EQUIPMENT.
- C. COORDINATE SPACE REQUIREMENTS AND INSTALLATION OF MECHANICAL AND ELECTRICAL MORK WHICH ARE INDICATED DIAGRAMMATICALLY ON DRAWINGS. FOLLOW ROUTING SHOWN FOR PIPES, DUCTS AND CONDUITS AS CLOSELY AS PRACTICABLE; MAKE RUNS PARALLEL WITH LINES OF BUILDING. UTILIZE SPACES EFFICIENTLY TO MAXIMIZE ACCESSIBILITY FOR OTHER INSTALLATIONS, FOR MAINTENANCE AND FOR REPAIRS.
- D. IN FINISHED AREAS, CONCEAL PIPES, DUCTS AND WIRING IN THE CONSTRUCTION.

 COORDINATE LOCATIONS OF FIXTURES AND OUTLETS WITH FINISH ELEMENTS.
- E. EXECUTE CUTTING AND PATCHING TO INTEGRATE ELEMENTS OF WORK, UNCOVER ILL-TIMED, DEFECTIVE AND NON-CONFORMING WORK, PROVIDE OPENINGS FOR PENETRATIONS OF EXISTING SURFACES AND PROVIDE SAMPLES FOR TESTING. SEAL PENETRATIONS THROUGH FLOORS, WALLS AND CEILINGS.

01005-7: FIELD ENGINEERING

- A. CONTRACTOR SHALL PROVIDE FIELD ENGINEERING SERVICES REQUIRED TO ESTABLISH GRADES, LINES AND LEVELS BY USE OF RECOGNIZED ENGINEERING SURVEY PRACTICES.
- B. CONTRACTOR SHALL ESTABLISH AND VERIFY ALL REQUIRED BENCH MARKS, GRADES, LINES AND LEVELS AND DIMENSIONS SHOWN ON THE DRAWINGS PRIOR TO COMMENCEMENT OF WORK. INCONSISTENCIES SHALL BE REPORTED TO THE ARCHITECT PRIOR TO START OF WORK.
- C. CONTRACTOR SHALL NOT DEVIATE FROM ESTABLISHED GRADES AND LINES, EXCEPT BY WRITTEN APPROVAL OF THE ARCHITECT OR IF OBVIOUS ERROR EXISTS IN DESIGNATED GRADES AND LINES.
- D. CONTRACTOR SHALL BE RESPONSIBLE FOR STAKING OUT THE BUILDING ADDITION ON THE SITE, AS WELL AS THE ENTIRE LAYOUT OF ALL SITE IMPROVEMENTS, UTILITIES, GRADING, LANDSCAPING AND SIMILAR ITEMS AS REQUIRED TO COMPLETE THE WORK.

01005-8: EXISTING UTILITIES

A. CONTRACTOR SHALL BE RESPONSIBLE FOR INJURY TO ANY UTILITY PIPING, ELECTRICAL WIRING AND CONDUITS, BUILDINGS AND OTHER STRUCTURES THAT MAY BE MET WITHIN THE PROSECUTION OF THE WORK. CONTRACTOR SHALL BE LIABLE FOR ANY DAMAGES TO ITEMS RESULTING FROM WORK OF THIS CONTRACTOR.

01005-9: CONTRACTOR QUALITY ASSURANCE/CONTROL OF INSTALLATION

- A. MONITOR QUALITY CONTROL OVER SUPPLIERS, MANUFACTURERS, PRODUCTS, SERVICES, SITE CONDITIONS AND WORKMANSHIP.
- B. COMPLY FULLY WITH MANUFACTURERS' INSTRUCTIONS INCLUDING EACH STEP IN SEQUENCE.
- C. SHOULD MANUFACTURERS' INSTRUCTIONS CONFLICT WITH CONTRACT DOCUMENTS, REQUEST CLARIFICATION FROM ARCHITECT BEFORE PROCEEDING.
- D. COMPLY WITH SPECIFIED STANDARDS AS A MINIMUM QUALITY FOR THE WORK EXCEPT WHEN MORE STRINGENT TOLERANCES, CODES OR SPECIFIED REQUIREMENTS INDICATE HIGHER STANDARDS OR MORE PRECISE WORKMANSHIP.
- E. PERFORM WORK BY PERSONS QUALIFIED TO PRODUCE WORKMANSHIP OF SPECIFIED QUALITY.
- F. SECURE PRODUCTS IN PLACE WITH POSITIVE ANCHORAGE DEVICES DESIGNED AND SIZED TO WITHSTAND STRESSES, VIBRATION, PHYSICAL DISTORTION OR DISFIGUREMENT.

01005-10: DELIVERY, HANDLING AND STORAGE OF MATERIALS

- A. PRODUCTS: MEANS NEW MATERIAL, MACHINERY, COMPONENTS, EQUIPMENT, FIXTURES AND SYSTEMS FORMING THE WORK. DOES NOT INCLUDE MACHINERY AND EQUIPMENT USED FOR PREPARATION, FABRICATION, CONVEYING AND ERECTION OF THE WORK. PRODUCTS MAY ALSO INCLUDE EXISTING MATERIALS OR COMPONENTS REQUIRED FOR REUSE.
- B. TRANSPORTATION AND HANDLING
 - . TRANSPORT AND HANDLE PRODUCTS IN ACCORDANCE WITH MANUFACTURERS' INSTRUCTIONS.
- 2. PROMPTLY INSPECT SHIPMENTS TO ASSURE THAT PRODUCTS COMPLY WITH REQUIREMENTS, QUANTITIES ARE CORRECT AND PRODUCTS ARE UNDAMAGED.
- 3. PROVIDE EQUIPMENT AND PERSONNEL TO HANDLE PRODUCTS BY METHODS TO PREVENT SOILING, DISFIGUREMENT OR DAMAGE.
- C. STORAGE AND PROTECTION
- I. STORE AND PROTECT PRODUCTS IN ACCORDANCE WITH MANUFACTURER'S INSTRUCTIONS, WITH SEALS AND LABELS INTACT AND LEGIBLE. STORE SENSITIVE PRODUCTS IN WEATHER-TIGHT, CLIMATE CONTROLLED ENCLOSURES.
- 2. ARRANGE STORAGE OF PRODUCTS TO PERMIT ACCESS FOR INSPECTION. PERIODICALLY INSPECT TO ASSURE PRODUCTS ARE UNDAMAGED AND ARE MAINTAINED UNDER SPECIFIED CONDITIONS.

01005-11: PROTECTION OF INSTALLED WORK

A. PROTECT INSTALLED WORK AND PROVIDE SPECIAL PROTECTION AS REQUIRED.

- B. PROVIDE TEMPORARY AND REMOVABLE PROTECTION FOR INSTALLED PRODUCTS. CONTROL ACTIVITY IN IMMEDIATE WORK AREA TO MINIMIZE
- C. PROVIDE PROTECTIVE COVERINGS AT WALLS, PROJECTIONS, JAMBS, SILLS

AND SOFFITS OF OPENINGS.

D. PROTECT FINISHED FLOORS AND OTHER SURFACES FROM TRAFFIC, DIRT,

WEAR, DAMAGE OR MOVEMENT OF HEAVY OBJECTS BY PROTECTING WITH DURABLE SHEET MATERIALS.

- A. THE CONTRACTOR MUST SUBMIT TO THE ARCHITECT FOR REVIEW AND APPROVAL, SHOP DRAWINGS, PRODUCT DATA AND SAMPLES REQUIRED BY THE SUBMITTAL LIST OR AS DIRECTED BY THE ARCHITECT.
- B. SUBMIT TO THE ARCHITECT AS REQUIRED TO MAINTAIN PROJECT. ARCHITECT WILL RETAIN ONE COPY.

01005-13: SHOP DRAWING SUBMITTALS

01005-12: SUBMITTALS - GENERAL

- A. PRESENT IN A CLEAR AND THOROUGH MANNER. TITLE EACH DRAWING WITH PROJECT NAME AND NUMBER.
- B. IDENTIFY FIELD DIMENSIONS, SHOW RELATION TO ADJACENT OR CRITICAL FEATURES OR WORK OR PRODUCTS.
- C. NUMBER AND TYPE OF COPIES AS FOLLOWS:
- SUBMIT THE NUMBER OF COPIES WHICH THE CONTRACTOR REQUIRES, PLUS ONE COPY WHICH WILL BE RETAINED BY ARCHITECT.
- D. CONTRACTOR REVIEW
- I. REVIEW SUBMITTALS PRIOR TO TRANSMITTAL DETERMINE AND VERIFY FIELD MEASUREMENTS, FIELD CONSTRUCTION CRITERIA, MANUFACTURER'S CATALOG NUMBERS AND CONFORMANCE WITH REQUIREMENTS OF CONTRACT DOCUMENTS.
- 2. SIGN OR INITIAL EACH SHEET OF SHOP DRAWINGS AND PRODUCT DATA, AND EACH SAMPLE LABEL TO CERTIFY COMPLIANCE WITH REQUIREMENTS OF CONTRACT DOCUMENTS. NOTIFY ARCHITECT, IN WRITING, AT TIME OF SUBMITTAL, OF ANY DEVIATIONS FROM REQUIREMENTS OF CONTRACT DOCUMENTS. FAILURE TO DO SO WILL BE REASON FOR REJECTION FOR SUBMITTAL OR WORK IN PLACE.
- DO NOT FABRICATE PRODUCTS TO BEGIN WORK WHICH REQUIRE SUBMITTALS WITH ARCHITECT APPROVAL.
- 4. REVISE AND RESUBMIT SUBMITTAL AS REQUIRED; IDENTIFY ALL CHANGES MADE SINCE PREVIOUS SUBMITTAL. FAILURE TO DO SO WILL BE REASON TO REJECT SUBMITTAL.

01005-14: PRODUCT DATA SUBMITTALS

- A. SUBMIT THE NUMBER OF COPIES WHICH THE CONTRACTOR REQUIRES PLUS ONE COPY WHICH WILL BE RETAINED BY THE ARCHITECT AND ONE COPY TO THE BUILDING DEPT.
- B. MARK EACH COPY OF DATA TO IDENTIFY PERTINENT PRODUCTS. SHOW REFERENCE STANDARDS, PERFORMANCE CHARACTERISTICS AND CAPACITIES, WIRING AND PIPING DIAGRAMS AND CONTROLS; COMPONENT PARTS; FINISHES; DIMENSIONS AND REQUIRED CLEARANCES.
- C. MODIFY MANUFACTURER'S STANDARD SCHEMATIC DRAWINGS AND DIAGRAMS TO SUPPLEMENT STANDARD INFORMATION AND TO PROVIDE INFORMATION SPECIFICALLY APPLICABLE TO THE WORK. DELETE INFORMATION NOT APPLICABLE.
- D. SUPPLEMENT MANUFACTURERS' STANDARD DATA TO PROVIDE INFORMATION UNIQUE TO THIS PROJECT.

01005-15: SUBSTITUTIONS

- A. SUBSTITUTIONS ARE NOT ALLOWED, EXCEPT AS FOLLOWS:
 - SUBSTITUTE PRODUCTS SHALL NOT BE ORDERED OR INSTALLED WITHOUT PRIOR WRITTEN ACCEPTANCE.
- 2. ARCHITECT AND/OR OWNER HAS SOLE RIGHT OF DETERMINATION OF ACCEPTABILITY OF SUBSTITUTIONS.
- 3. A CONTRACTOR OR SUBCONTRACTOR WHO CARRIES THE COST OF A SUBSTITUTE IN IT'S BID WITHOUT PRIOR REVIEW BY THE ARCHITECT, DOES SO AT IT'S OWN RISK. THE OWNER IS NO WAY OBLIGATED TO REVIEW NOR ALLOW THAT A SPECULATIVE SUBSTITUTION BE FURNISHED.
- B. REQUESTS FOR SUBSTITUTIONS: SUBMIT SEPARATE REQUEST FOR EACH SUBSTITUTION. DOCUMENT EACH REQUEST WITH COMPLETE DATA SUBSTANTIATING COMPLIANCE OF PROPOSED SUBSTITUTION WITH REQUIREMENTS OF CONTRACT DOCUMENTS.
- C. CONTRACTOR REPRESENTATION
- I. REQUEST FOR SUBSTITUTION CONSTITUTES A REPRESENTATION THAT CONTRACTOR HAS INVESTIGATED PROPOSED PRODUCT AND HAS DETERMINED THAT IT IS EQUAL TO OR SUPERIOR IN ALL RESPECTS TO SPECIFIED PRODUCT OR THAT THE COST REDUCTION OFFERED IS AMPLE JUSTIFICATION FOR ACCEPTING THE OFFERED SUBSTITUTION.
- 2. CONTRACTOR WAIVES CLAIMS FOR ADDITIONAL COSTS RELATED TO

01005-16: PROJECT CLOSEOUT

SUBSTANTIALLY COMPLETE.

I. CERTIFICATE OF OCCUPANCY.

A. THE CONTRACTOR SHALL NOTIFY THE ARCHITECT WHEN THE WORK IS

SUBSTITUTION WHICH MAY LATER BECOME APPARENT.

- B. WITHIN A REASONABLE TIME AFTER RECEIPT OF SUCH NOTICE, THE ARCHITECT WILL MAKE AN INSPECTION TO DETERMINE THE STATUS OF COMPLETION.
- C. SHOULD THE ARCHITECT DETERMINE THAT THE WORK IS NOT SUBSTANTIALLY COMPLETE, ARCHITECT WILL PROMPTLY NOTIFY THE CONTRACTOR, GIVING THE REASONS THEREFORE. CONTRACTOR SHALL REMEDY THE DEFICIENCIES IN THE WORK AND NOTIFY THE ARCHITECT AND REQUEST REINSPECTION OF THE WORK.
- D. WHEN THE ARCHITECT CONCURS THAT THE WORK IS SUBSTANTIALLY COMPLETE, HE/SHE WILL PREPARE A CERTIFICATE OF SUBSTANTIAL COMPLETIONS, ACCOMPANIED BY A LIST OF ITEMS TO BE COMPLETED OR CORRECTED.
- E. SUBMITTALS REQUIRED FOR PROJECT CLOSEOUT SHALL INCLUDE:
- IN ADDITION TO THE WARRANTY AND GUARANTEE REQUIREMENTS OF THE GENERAL CONDITIONS, PROVIDE ALL OTHER GUARANTEES, BONDS, AFFIDAVITS AND CERTIFICATES REQUIRED THROUGHOUT THE SPECIFICATIONS.
- 3. CONTRACTOR'S AFFIDAVIT OF PAYMENT OF DEBTS AND CLAIMS.
- 4. CONTRACTOR'S AFFIDAVIT OF RELEASE OF LIENS.

END OF SECTION



AHARONIAN
& ASSOCIATES INC.
ARCHITECTS

310 George Washington Highway
Suite 100

Smithfield, Rhode Island
0 2 9 1 7

T 4 0 1 - 2 3 2 - 5 0 1 0
F 4 0 1 - 2 3 2 - 5 0 8 0

DISCLAIMER

WWW.ARCH-ENG.COM

OWNERSHIP AND USE OF DOCUMENTS, DRAWINGS AND SPECIFICATIONS ARE INSTRUMENTS OF PROFESSIONAL SERVICE AND SHALL REMAIN THE PROPERTY OF THE ARCHITECT. THESE DOCUMENTS ARE NOT TO BE USED, IN WHOLE OR IN PART, FOR ANY OTHER PROJECTS OR PURPOSES OR BY ANY OTHER PARTIES THAN THOSE PROPERLY AUTHORIZED BY CONTRACT WITHOUT THE EXPRESS WRITTEN AUTHORIZATION OF THE ARCHITECT.

NUMBER	REMARKS	DATE

REVISIONS

FOR CONSTRUCTION

PROJECT TITLE

PC# 307396

IMAGE: NEXTGEN WARM

531 ISLINGTON STREET PORTSMOUTH, NH 0380

Rockingham County

DRAWING TITLE

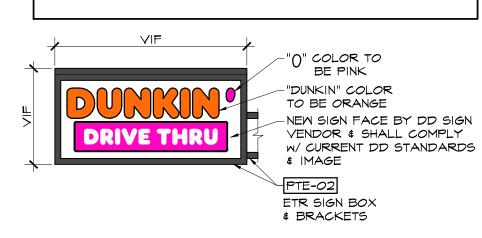
ADMINISTRATIVE REQUIREMENTS SCHEDULE OF RESPONSIBILITY, EGRESS & OCCUPANCY DIAGRAMS

DATE	PROJ NO	
NOV 19, 2021		21057
DRAWN BY	CHECKED BY	
ZRA		AH

DRAWING NUMBER

AU. I

- I) FACE TO BE FORMED CLEAR POLYCARBONATE, DECORATED SECOND SURFACE VINYL.
- 2) VINYL COLORS TO BE: DD ORANGE 3M #3630-3123; DD MAGENTA 3M #3630-1379.
- 3) ILLUMINATION: EXISTING INTERNALLY ILLUMINATED. SIGN VENDOR TO VERIFY IF LIGHTING IS LED & REPLACE W/ LEDS AS REQUIRED.
- 4) SEE NATIONAL ACCOUNTS FOR ORDERING INFORMATION.
- 5) SEE A7.2 & A7.3 FOR FINISH INFORMATION.

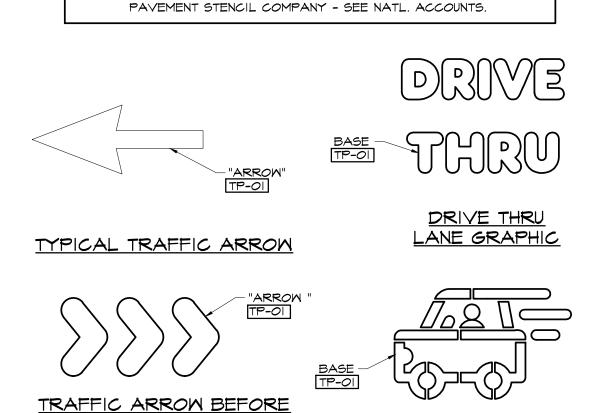


BLADE SIGN DETAIL

SCALE: 1/4" = 1'-0"

SITE GRAPHIC & STRIPING NOTES

- PROPERLY PREP THE ASPHALT BEING PAINTED VIA PRESSURE WASH BEFORE PAINTING ALL DIRECTIONAL GRAPHICS.
- 2) COORDINATE WITH FRANCHISEE ON FINAL LOCATIONS OF ALL GRAPHICS & DIRECTIONALS.
- 3) SEE FINISH SCHEDULES FOR TRAFFIC STRIPING INFORMATION.
- 4) PAINT TEMPLATE FOR SITE GRAPHIC AVAILABLE THROUGH

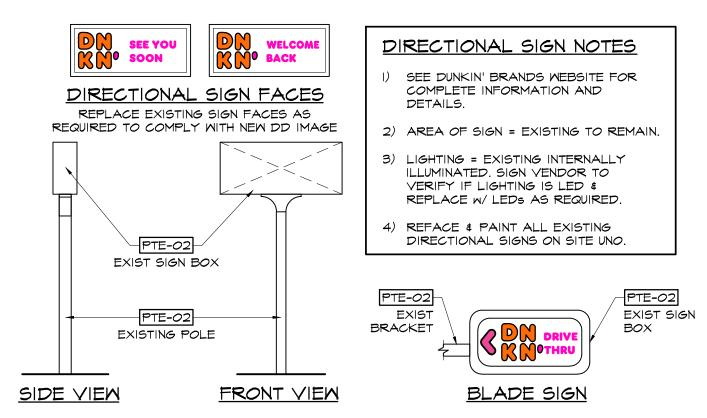




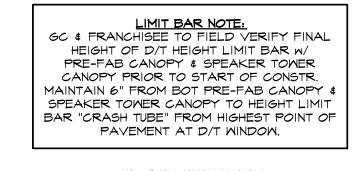
DRIVE THRU LANE

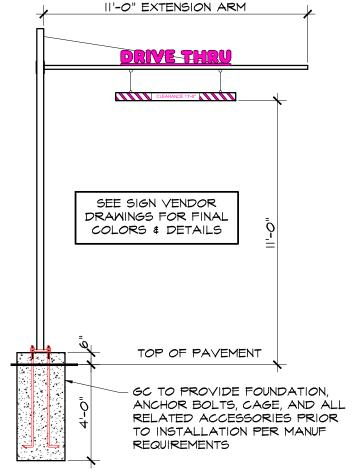
DRIVE THRU START

LANE GRAPHIC

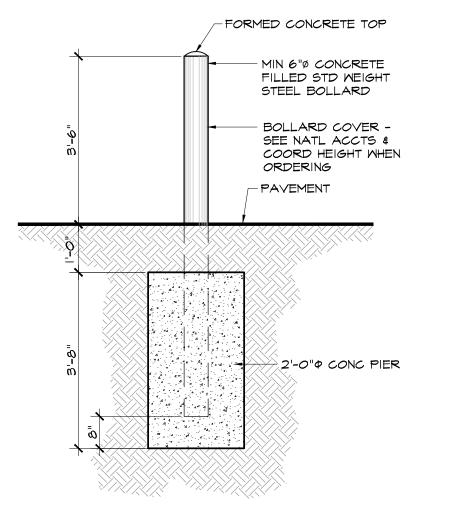


Y DIRECTIONAL SIGN DETAILS SCALE: 1/2" = 1'-0"

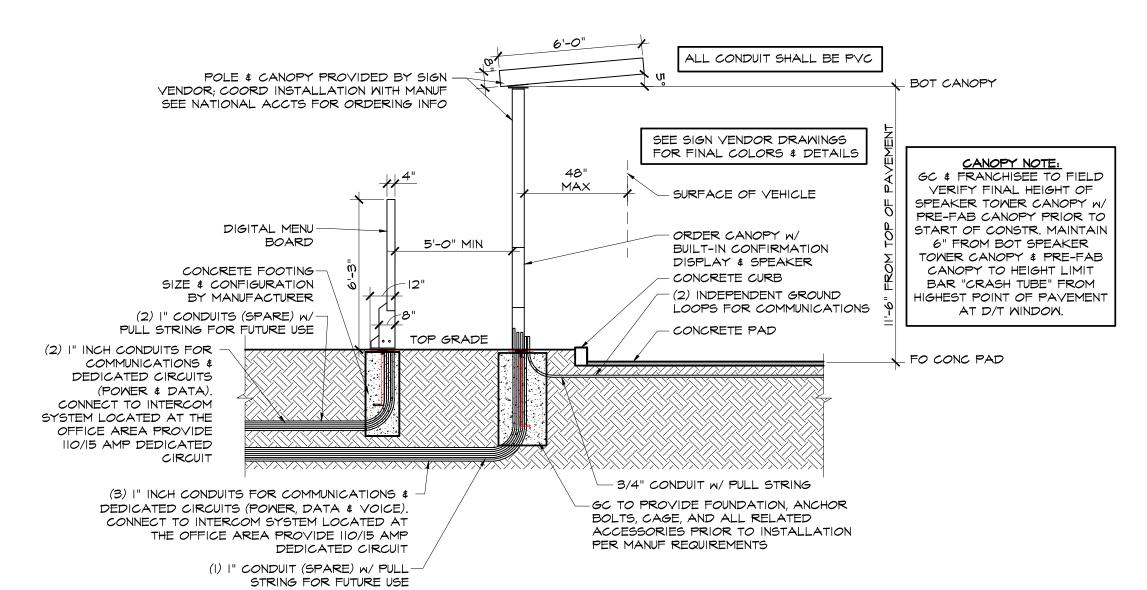




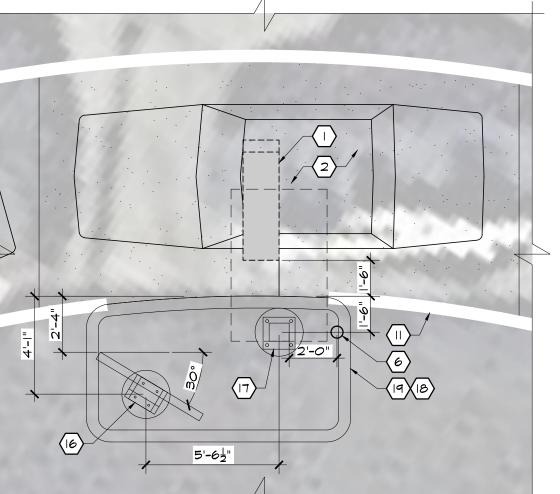








MENU BOARD & SPEAKER TOWER DETAIL NOT TO SCALE



MENU BOARD LOCATION SCALE: 1/4" = 1'-0"

SITE NOTES

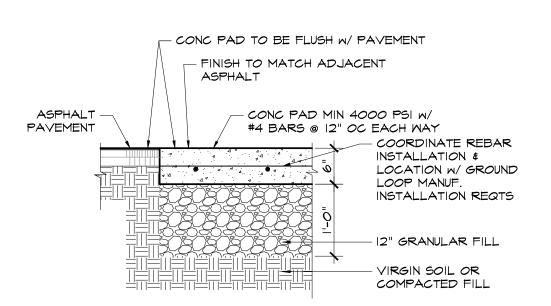
- CLEAN & PREP ALL SURFACES AS REQD PER PAINT MANUF SPECIFICATIONS PRIOR TO PAINTING. VERIFY CONDITION OF EXISTING MATERIALS - REPAIR / REPLACE MATERIALS TO MATCH EXISTING AS REQD. APPLY PAINT IN STRICT ACCORDANCE WITH PAINT MANUF SPECIFICATIONS.
- 2) SITE & SIGN DETAILS SHOWN ARE SCHEMATIC ONLY. COORDINATE LOCATIONS IN FIELD WITH FRANCHISEE.
- 3) CUT/PATCH/REPAIR EXISTING PAVEMENT AS REQUIRED. COORDINATE WITH FRANCHISEE FOR EXTENT OF WORK.
- 4) SEALCOAT & RESTRIPE EXISTING PARKING LOT. SEE 7/AO.2 FOR STRIPING DETAILS.
- 5) POMERMASH EXISTING SIDEMALKS, CURBS & CONC PADS. CLEAN, MEED & REMULCH ANY EXISTING LANDSCAPING.
- 6) PROVIDE NEXTGEN BOLLARD COVERS ON ALL ETR BOLLARDS ON SITE. COORD W/ NATIONAL ACCOUNTS FOR ORDERING. GC TO ENSURE ALL ETR BOLLARDS ARE PROPERLY SET & CONSULT WITH FRANCHISEE IF ADDITIONAL WORK IS REQUIRED.

SITE / BUILDING SIGN SCHEDULE

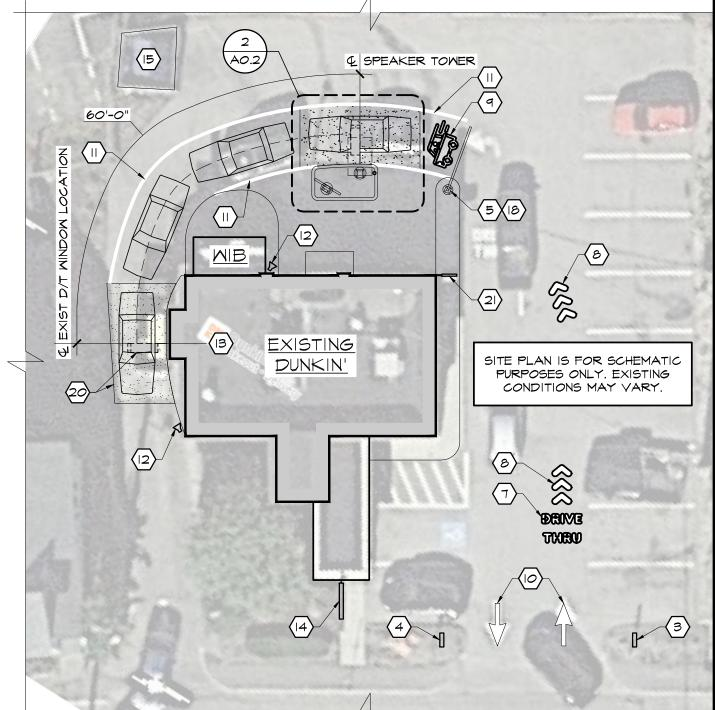
\sim	LOCATION	OVERALL DIMENSIONS	LETTERS	AREA
1	X BLADE SIGN	VERIFY IN FIELD	VIF	VIF
2	SITE (DIRECTIONAL)	VERIFY IN FIELD	VIF	VIF
I	X BUILDING (DIRECTIONAL)	VERIFY IN FIELD	VIF	VIF
1	X BUILDING (DIRECTIONAL)	VERIFY IN FIELD	VIF	VIF

KEYED PLAN NOTES

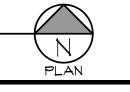
- 18"X54" GROUND LOOP W/ I" PVC CONDUIT, HOME RUN CONDUIT TO DRIVE THRU TIMER MONITOR ADJACENT TO DRIVE THRU WINDOW. REFER TO SITE PLAN, DETAILS & ELECT DRAWINGS FOR CONDUIT SIZE REQUIREMENTS. MULTIPLE GROUND LOOP WIRING MUST BE IN SEPARATE CONDUITS TO AVOID INTERFERENCE.
- 20'x10'x6" THICK CONC PAD W/ REINFORCING.
 TOP OF SLAB SHALL BE FLUSH WITH ADJACENT PAVEMENT. CONTOUR CONC PAD TO MATCH THE ADJACENT CONC CURBING AS REQ'D.
- SEE 4/AO.2. SIGN VENDOR TO PROVIDE "WELCOME BACK" FACE ON ETR DIRECTIONAL SIGN. SEE 8/AO.2.
- SIGN VENDOR TO PROVIDE "SEE YOU SOON" FACE ON ETR DIRECTIONAL SIGN. SEE 8/AO.2.
- (5) DRIVE THRU HEIGHT LIMIT BAR. SEE 6/AO.2.
- (6) CONCRETE FILLED STEEL BOLLARD. SEE 5/AO.2.
- (7) "DRIVE THRU LANE GRAPHIC". SEE 7/AO.2.
- (8) "TRAFFIC ARROW BEFORE D/T LANE" [TP-01]. SEE 7/A0.2.
- (9) "DRIVE THRU START LANE GRAPHIC". SEE 7/AO.2.
- (10) "TYPICAL TRAFFIC ARROW" [TP-01]. SEE 7/A0.2.
- (II) LINE STRIPING [TP-OI].
- D/T STACK & MENU BOARD CAMERA MTD TO BUILDING. COORD FINAL LOCATION W/ OWNER.
- (13) ETR DRIVE THRU MINDOM LOCATION.
- SIGN VENDOR TO PROVIDE NEW FACE ON ETR BLADE SIGN SIGN. SEE 9/A0.2.
- PROVIDE NEW VINYL SLATS FOR ETR CHAIN LINK FENCE AROUND ETR DUMPSTER. COLOR TO BE GRAY.
- (16) DIGITAL MENU BOARD SEE 3/AO.2.
- ORDER CANOPY W/ BUILT-IN CONFIRMATION DISPLAY \$ SPEAKER. SEE 3/AO.2.
- PATCH / REPAIR ALL SITE AS REQ'D TO MATCH EXIST IN ALL AREAS OF DEMOLITION. COORD W/ DI.I.
- (19) NEW CURBING TO ACCOMMODATE NEW DT MENU BOARD LOCATION.
- (20) ETR CONCRETE PAD & GROUND LOOP.
- SIGN VENDOR TO PROVIDE "DRIVE THRU" FACE ON ETR DIRECTIONAL SIGN. SEE 8/AO.2.



SECTION @ CONC PAD SCALE: 3/4" = 1'-0"



SCHEMATIC SITE PLAN SCALE: 1/16" = 1'-0"



AHARONIAN & ASSOCIATES INC. ARCHITECTS

310 George Washington Highway Suite 100 Smithfield, Rhode Island 0 2 9 1 7

T 401-232-5010 F 401-232-5080 WWW.ARCH-ENG.COM

DISCLAIMER

OWNERSHIP AND USE OF DOCUMENTS, DRAWINGS AND SPECIFICATIONS ARE INSTRUMENTS OF PROFESSIONAL SERVICE AND SHALL REMAIN THE PROPERTY OF THE ARCHITECT. THESE DOCUMENTS ARE NOT TO BE USED, IN WHOLE OR IN PART, FOR ANY OTHER PROJECTS OR PURPOSES OR BY ANY OTHER PARTIES THAN THOSE PROPERLY AUTHORIZED BY CONTRACT WITHOUT THE EXPRESS WRITTEN AUTHORIZATION OF THE ARCHITECT

REMARKS

DATE

FOR CONSTRUCTION

REVISIONS

NUMBER

PC# 307396

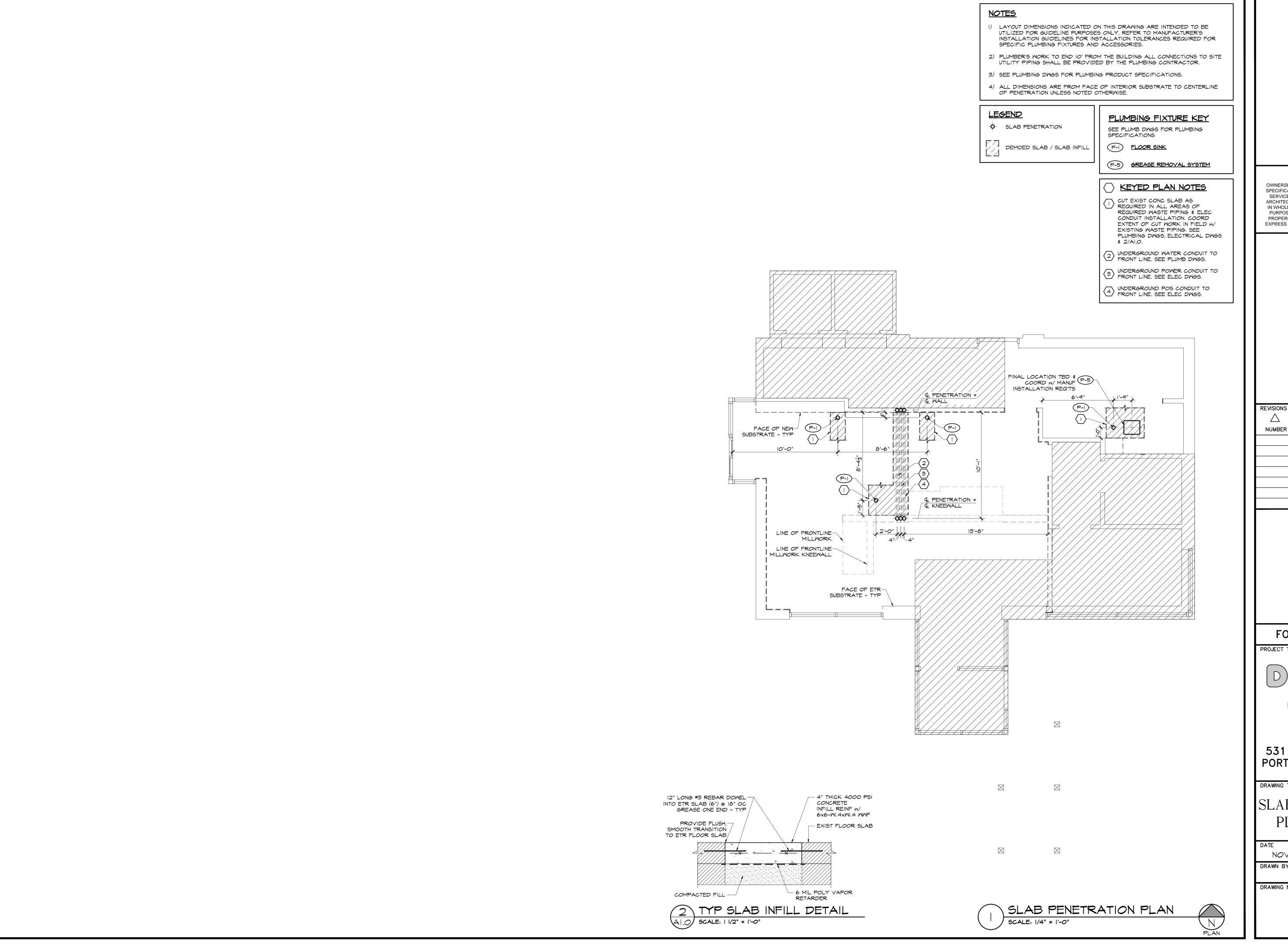
IMAGE: NEXTGEN WARM


PALETTE

531 ISLINGTON STREET PORTSMOUTH, NH 0380 Rockingham County

DRAWING TITLE SCHEMATIC SITE PLAN, SCHEDULE & DETAILS

PROJ NO NOV 19, 2021 2105 CHECKED BY ZRA DRAWING NUMBER





310 George Washington Highway Suite 100

WWW.ARCH-ENG.COM

Smithfield, Rhode Island 0 2 9 1 7 T 4 0 1 - 2 3 2 - 5 0 1 0 F 4 0 1 - 2 3 2 - 5 0 8 0

DISCLAIMER

OWNERSHIP AND USE OF DOCUMENTS, DRAWINGS AND SPECIFICATIONS ARE INSTRUMENTS OF PROFESSIONAL SERVICE AND SHALL REMAIN THE PROPERTY OF THE ARCHITECT. THESE DOCUMENTS ARE NOT TO BE USED, IN WHOLE OR IN PART, FOR ANY OTHER PROJECTS OR PURPOSES OR BY ANY OTHER PARTIES THAN THOSE PROPERLY AUTHORIZED BY CONTRACT WITHOUT THE EXPRESS WRITTEN AUTHORIZATION OF THE ARCHITECT.

NUMBER REMARKS DATE

FOR CONSTRUCTION

PC# 307396 IMAGE: NEXTGEN WARM PALETTE

531 ISLINGTON STREET PORTSMOUTH, NH 03801 Rockingham County

DRAWING TITLE

SLAB PENETRATION PLAN & DETAIL

ZRA		Ап
7RA		λЦ
DRAWN BY	CHECKED BY	
NOV 19, 2021		21057
DATE	PROJ NO	

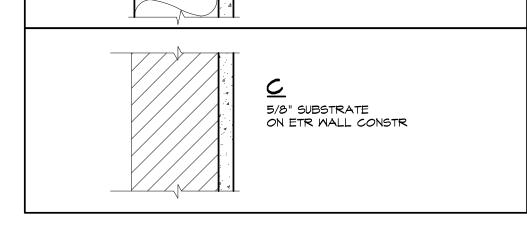
DOOR SCHEDULE FRAME HDW REMARKS MARK/LOCATION ODOOR No. ROOM (FROM / TO) TYPE | WIDTH | HEIGHT | THICK | MAT | FINISH | HEAD DTL | JAMB DTL | TYPE | MAT | FINISH | SET 100 EXISTING ALCOVE / OFFICE DI | 3'-0" | 6'-8" | 13/4" | MOOD | PT-01 (W) | 5/A1.1 5/AI.I FI HM PT-01(W) 0-1 UNDERCUT DOOR 3/4" AFF 100 PARTITION TYPES DOOR & FRAME NOTES / SPECS INTERIOR WALL INSULATION & FIRE BLOCKING HM FRAMES - STEELCRAFT OR APPROVED EQUAL. * ALL INTERIOR PARTITIONS ARE TO BE INSULATED USING UNFACED BATT INSULATION. REFER TO PARTITION TYPE KEYS THROUGHOUT PLANS. - INTERIOR FRAME: 16 GAUGE SHOP PRIMED, REINFORCED TO RECEIVE SCREWS FOR HARDWARE. * UNFACED BATT INSULATION ALSO ACTS AS FIRE BLOCKING WITHIN THE STUD WALLS; SECURE INSULATION WITHIN STUD SPACING. 2) INTERIOR WOOD DOORS: COMMERCIAL GRADE HEAVY DUTY WITH FIVE-PLY CONSTRUCTION, PARTICLEBOARD CORE, TYPE II GLUE BOND, SHOP PRIME MDF, * BATT INSULATION SHALL FILL THE ENTIRE DEPTH OF WALL CAVITY. PACK 4) THE CONTRACTOR SHALL BE RESPONSIBLE FOR BRACING PAINT GRADE VENEER. SIDE EDGES TO BE I-I/8", TOP AND BOTTOM EDGES TO BE TIGHTLY AROUND PIPING OR CONDUIT WITHIN WALL CAVITY. 2-1/2" MILL OPTION SPECIES; PREPARE FOR FIELD FINISH. * EXTEND INSULATION 12" ABOVE CEILING LINE. 3) SEE A7.0 - A7.4 FOR MASTER FINISH SCHEDULES & NATIONAL ACCOUNTS. HARDWARE SETS ALL HARDWARE SHALL BE ADA COMPLIANT WALL SUBSTRATES ARE AS FOLLOWS: WHETHER OR NOT SPECIFIED HEREIN EXIST SERVICE AREA, OFFICE & EXIST BACK ROOM: <u>SET *O-*I</u> 2 HINGES 5/8" DUROCK CEMENT BOARD FROM FLOOR TO 4'-0" AF \$ HAGER 1279 US26D 5/8" OSB FROM 4'-0" AF & ABOVE I SPRING HINGE HAGER 1250 US26D (5/8" DUROCK CEMENT BOARD BEHIND TILE AREAS) HAGER 3480 MTN US26D LOCK SET LETTER SLOT IVES 620 PA28 EXIST SALES AREA: SLEEVE IVES 621 5/8" GYP BOARD - SEE GEN. NOTE #9 I FLOOR STOP HAGER 24IF US26D (5/8" DUROCK CEMENT BOARD BEHIND TILE AREAS) SEE KI.I & KI.2. I LOUVERED VENT |'-6" × |'-6" I SET SILENCERS HAGER 307D ALL MOOD IN CONTACT W/ CONCRETE SHALL BE PRESERVATIVE MILLWORK SUPPLIER SHALL PROVIDE ACCESS FOR UTILITIES & CLEANING AT ALL FRONT LINE PRESSURE TREATED. CONTRACTOR'S OPTION: GC MAY USE 3-5/8"x20GA METAL STUDS IN LIEU OF 2×4 WOOD STUDS. HARDWARE NOTES POWER OPERATOR: HORTON AUTOMATICS; EASYACCESS SERIES 7100; STD HEADER CASE; AUTOMATIC OPERATION W/ SERIES CI315-2 (4-1/2") SQUARE PUSH PLATE, SS SMITCH AT 4 1/2" STOREFRONT SYS & WALLS. ENGRAVING - INTERNAL SYM FOR ACCESSIBILITY & "PRESS TO 5/8" SUBSTRATE EACH SIDE OPEN"; 120V, I PH, 15 AMPS FOR SGL DOORS & DBL DOORS; 313-ri HANDICAP ACCESSIBLE COUNTERS SHALL BE MAX 34" AF. 2×4 STUDS @ 16" OC CLEAR ANODIZED CLASS I COATING; INSTALL IN STRICT SOUND ATTENUATION BATT INSUL ACCORDANCE W/ MANUFACTURER'S INSTRUCTIONS. PROVIDE CLEAR ANODIZED ALUM EDGE TRIM (SCHLUTER "JOLLY") FOR FULL HEIGHT OF WALL SECURE TO STRUCT ABOVE AS READ FOR PROPER SUPPORT 2 DOOR 4 DOOR = LETTER BOX & VENT 6 PROVIDE 2"x2" STAINLESS STEEL CORNER GUARD - FULL HEIGHT OF WALL UP TO CEILING. PROVIDE IMPACT SPECIALTIES CORNER GUARD (MP-CI) FOR 6'-0" AF @ EXTERIOR CORNER. 5/8" SUBSTRATE

DOOR TYPES

SCALE: 1/4" = 1'-0"

FRAME TYPES

SCALE: 1/4" = 1'-0"

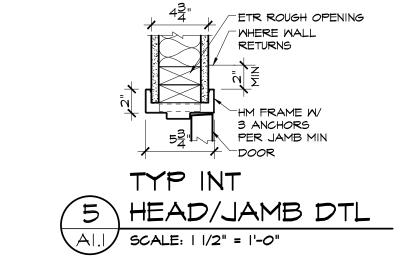


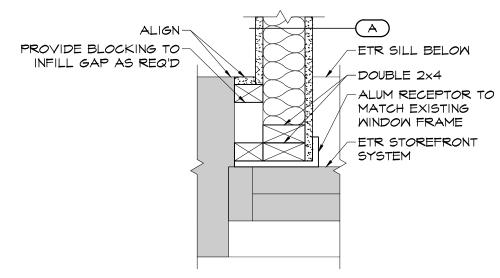
2×4 STUDS @ 16" OC

SOUND ATTENUATION BATT INSUL

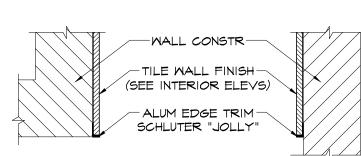
SECURE TO STRUCT ABOVE AS

READ FOR PROPER SUPPORT









<u>@ CORNER</u>

3 TILE EDGE TRIM DTL SCALE: | |/2" = |'-0"

<u>@ WALL</u>

GENERAL NOTES

- THE CONTRACTOR SHALL OBTAIN ALL PERMITS AND INSPECTIONS NECESSARY TO INSURE ISSUANCE OF AN OCCUPANCY CERTIFICATE UPON COMPLETION OF THE
-) THE CONTRACTOR SHALL MAINTAIN ALL INSURANCE REQ'D BY THE OWNER AND/OR GOVERNMENTAL AUTHORITIES AND SHALL PROVIDE PROOF OF SUCH
- INSURANCE AS REQUIRED.) ALL WORK SHALL BE IN STRICT ACCORDANCE WITH ALL APPLICABLE CODES, CITY OF PORTSMOUTH, NEW
- HAMPSHIRE REQUIREMENTS AND AS PUT FORTH IN THESE CONSTRUCTION DOCUMENTS. WHERE CONFLICTS OCCUR, THE MOST STRINGENT REQUIREMENTS SHALL BE MET.
- ALL WORK DURING CONSTRUCTION.

DETAILS FOR DIMENSIONS.

KEYED PLAN NOTES

6) ALL EXTERIOR DIMENSIONS SHOWN ARE TO THE FACE OF FRAMING. ALL INTERIOR DIMENSIONS SHOWN ARE TO THE FACE OF SUBSTRATE.

, MILLWORK & EQUIPMENT PROVIDED BY OTHERS.

VERIFY LOCATIONS & FUNCTION OF EXISTING

ARE INOPERABLE, PROVIDE TYPE ABC FIRE

QUANTITY WITH LOCAL FIRE DEPT.

WHERE TILE ENDS. SEE 3/AI.I.

EXTINGUISHER, MOUNTED AT 4'-O" AF FROM TOP

BY GC; COORDINATE ALL FINAL LOCATIONS &

@ EXTERNAL TILE CORNERS & ALL LOCATIONS

INSTALL AS REQ'D PER MANUF SPECIFICATIONS.

PROVIDE BLOCKING IN WALL/CEILING AT VDU MOUNTING LOCATIONS - SEE ELEC DWGS - TYP.

PLAN TUBE" MOUNTED ON WALL. COORD FINAL LOCATION IN FIELD W/ FRANCHISEE, SEE 2/ALL

PROVIDE ADA COMPLIANT ALUMINUM

" ACCOUNTS FOR INFORMATION.

REMOVED TABLE BASES.

DEMOLITION AS REQ'D.

REQUIRED.

LOCATION IN FIELD W/ FRANCHISEE. SEE 2/AI.I.

VERIFY EXIST THRESHOLD IS ADA COMPLIANT.

THRESHOLD WITH DOOR BOTTOM SWEEP IF

PROVIDE NEXTGEN DOOR PULL - SEE NATIONAL

PATCH EXIST CONC SLAB AS REQUIRED IN ALL

AREAS OF DEMOLITION. SEE AI.O, PI.I & EI.I.

PATCH ETR CONCRETE SLAB TO MATCH \$

ALIGN W/ EXIST ADJACENT @ ALL AREAS OF

PATCH INTERIOR FINISHES TO MATCH & ALIGN W/ EXISTING ADJACENT IN ALL AREAS OF

(I5) WALL CONSTRUCTION TO MATCH & ALIGN W/ EXISTING ADJACENT.

PROVIDE DD WINDOW GRAPHICS @ INTERIOR FACE OF GLAZING, GC TO PROVIDE FROM DGS

RETAIL. COORD SELECTION OF GRAPHIC W/

WALL SUBSTRATE TRANSITION - SEE "PARTITION TYPES".

(18) GC TO RETROFIT POWER OPERATOR & PUSH
PLATE FOR ADA AUTOMATIC DOOR OPERATOR

BOTH INTERIOR & EXTERIOR VESTIBULE DOORS TO OPERATE SIMULTANEOUSLY WHEN ONE

BUTTON IS ACTIVATED. ONLY ONE 3'-O" LEAF

PER PAIR OF DOORS TO BE CONNECTED BY

@ EXIST DOORS - SEE A2.I & EI.I.

ADA PUSH BUTTON.

1/4" DIAMETER THRU BOLT -W/ TOGGLE (TYP OF 2)

PAN HEAD SCREWS TO

SECURE STRAP EA SIDE

TRIM SCREWED TO 2X4

BOTTOM CAP

PLAN TUBE DETAILS

SCALE: |" = |'-0"

METAL STRAP (TYP OF 2) 1/2" DIAMETER HOLE IN ~

3/4"X2" POPLAR PLYWOOD -

- 7) THE CONTRACTOR SHALL VERIFY ALL DIMENSIONS AND ELEVATIONS BEFORE COMMENCING CONSTRUCTION AND REPORT ANY DISCREPANCIES TO THE ARCHITECT BEFORE
- 8) THE CONTRACTOR SHALL ANCHOR WALL MOUNTED EQUIPMENT AND ACCESSORIES TO EXISTING WALLS AS READ FOR PROPER SUPPORT. PROVIDE BLOCKING AS REQ'D.
- 9) LEVEL OF GYP BD FINISH PER MATERIAL: UNDER WALL COVERING: 4 UNDER PAINT: 5
- 10) NOTHING IN THE SPECIFICATIONS OR DRAWINGS SHALL BE CONSTRUED TO ALLOW WORK NOT IN ACCORDANCE WITH THE 'CODE' REQUIREMENTS. WHEN REQUIREMENTS SHOWN OR SPECIFIED ARE LESS THAN THOSE DICTATED IN THE CODE, THE CONTRACTOR SHALL FURNISH AND/OR INSTALL THE LARGER SIZE OR HIGHER STANDARD WITHOUT EXTRA



& ASSOCIATES INC. ARCHITECTS

310 George Washington Highway Suite 100 Smithfield, Rhode Island 0 2 9 1 7 T 401-232-5010 F 401-232-5080

DISCLAIMER

WWW.ARCH-ENG.COM

OWNERSHIP AND USE OF DOCUMENTS, DRAWINGS AND SPECIFICATIONS ARE INSTRUMENTS OF PROFESSIONAL SERVICE AND SHALL REMAIN THE PROPERTY OF THE ARCHITECT. THESE DOCUMENTS ARE NOT TO BE USED. IN WHOLE OR IN PART, FOR ANY OTHER PROJECTS OR PURPOSES OR BY ANY OTHER PARTIES THAN THOSE PROPERLY AUTHORIZED BY CONTRACT WITHOUT THE EXPRESS WRITTEN AUTHORIZATION OF THE ARCHITECT

REVISIONS NUMBER REMARKS DATE

FOR CONSTRUCTION

PROJECT TITLE

PC# 307396

531 ISLINGTON STREET

IMAGE: NEXTGEN WARM

PALETTE

Rockingham County DRAWING TITLE FLOOR PLAN, DOOR SCHEDULE &

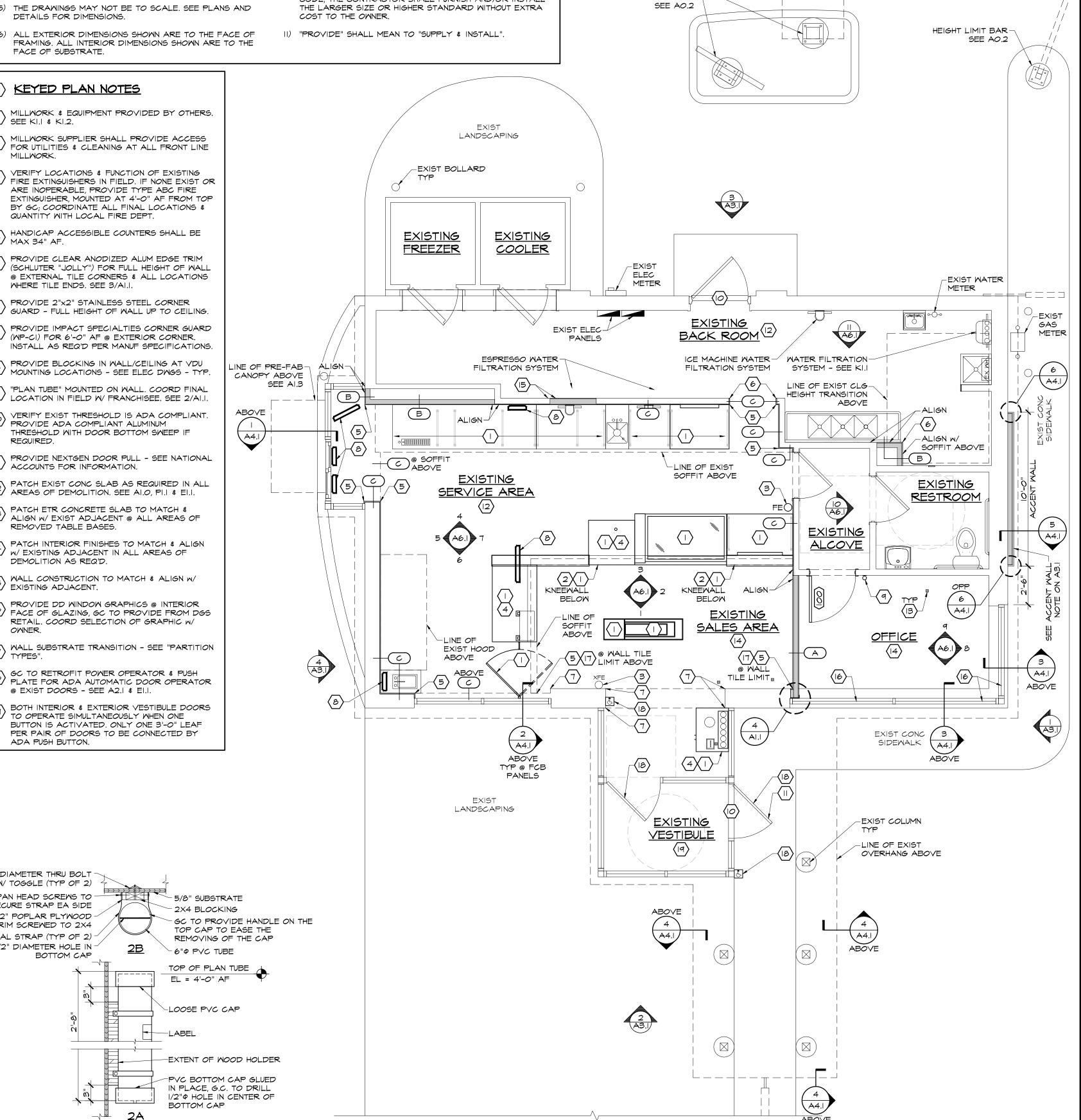
PORTSMOUTH, NH 0380°

DETAILS PROJ NO NOV 19, 2021 2105 CHECKED BY

DRAWING NUMBER

N

PLAN

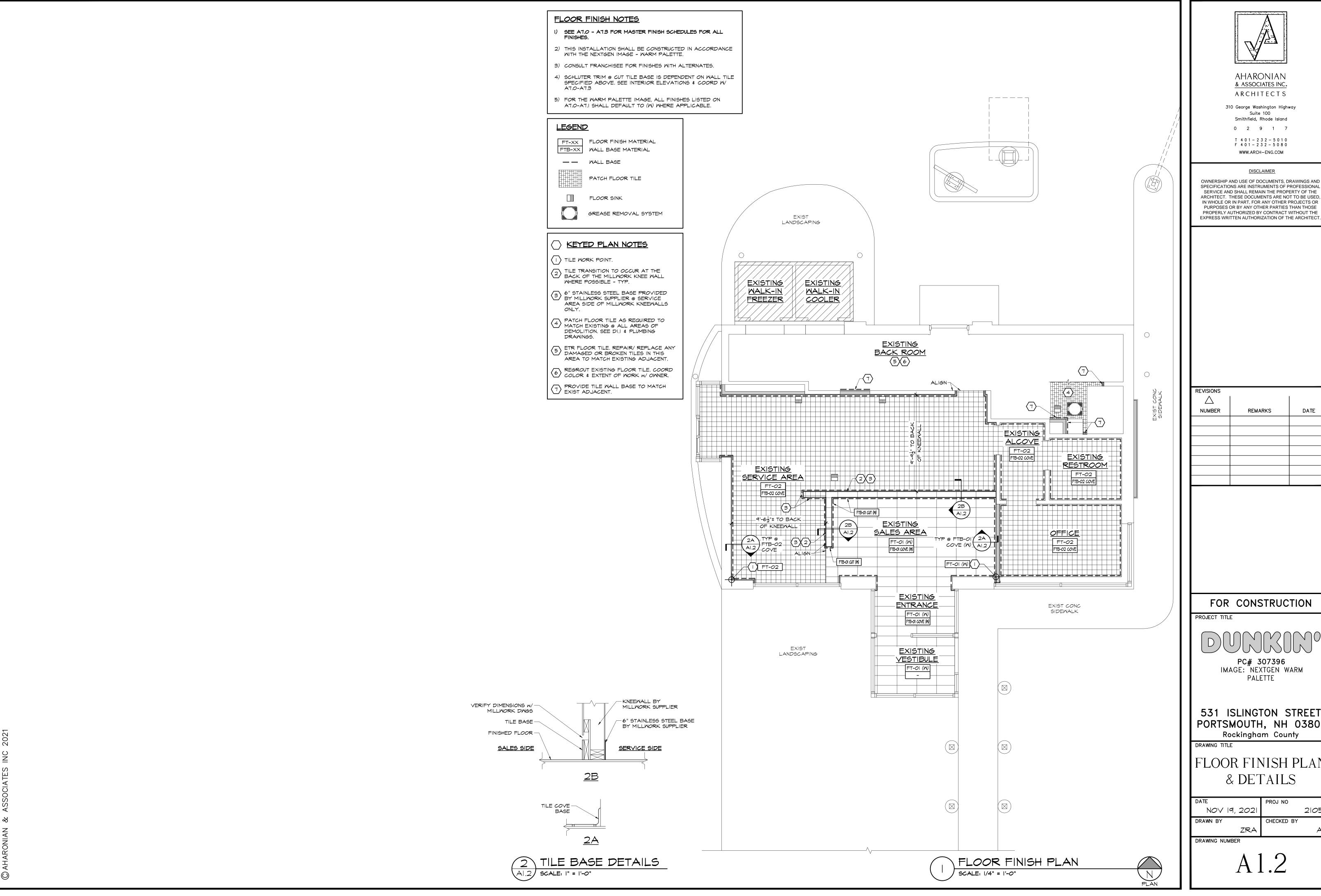


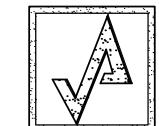
FLOOR PLAN

SCALE: 1/4" = 1'-0"

D/T MENU BOARD \$-

SPEAKER TOWER





310 George Washington Highway Suite 100

0 2 9 1 7 T 4 0 1 - 2 3 2 - 5 0 1 0 F 4 0 1 - 2 3 2 - 5 0 8 0

DISCLAIMER

OWNERSHIP AND USE OF DOCUMENTS, DRAWINGS AND SPECIFICATIONS ARE INSTRUMENTS OF PROFESSIONAL SERVICE AND SHALL REMAIN THE PROPERTY OF THE ARCHITECT. THESE DOCUMENTS ARE NOT TO BE USED, IN WHOLE OR IN PART, FOR ANY OTHER PROJECTS OR PURPOSES OR BY ANY OTHER PARTIES THAN THOSE PROPERLY AUTHORIZED BY CONTRACT WITHOUT THE

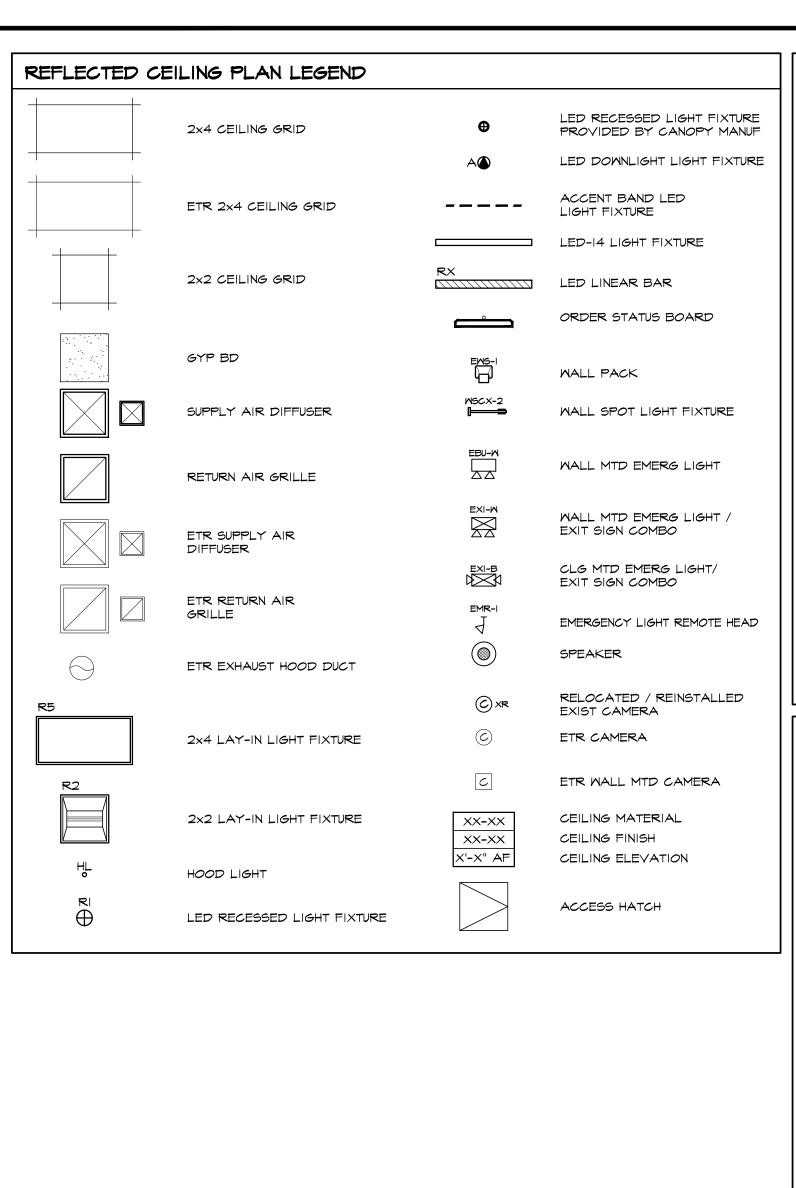
REMARKS DATE

FOR CONSTRUCTION

531 ISLINGTON STREET PORTSMOUTH, NH 03801

FLOOR FINISH PLAN & DETAILS

PROJ NO 2105 CHECKED BY



<u>lighting notes</u>

MORKMANLIKE MANNER.

- THE ELECTRICAL CONTRACTOR SHALL BE FAMILIAR WITH ALL OTHER DIVISIONS AND SECTIONS OF THIS CONTRACT.
- 2) WORK UNDER THIS CONTRACT SHALL CONFORM TO THE NATIONAL ELECTRIC
- CODE, OSHA, NFPA, STATE AND LOCAL CODES. 3) ALL WIRING SHALL BE CONCEALED WITHIN THE WALL AND CEILING SPACES. ALL

WIRING AND HOME RUNS BACK TO PANEL SHALL BE INSTALLED IN A NEAT AND

- 4) ALL LIGHTING FIXTURES SHALL BE PROPERLY SECURED TO THE BUILDING
- 5) PROVIDE ALL FIXTURES COMPLETE WITH LAMPS. REFER TO NATIONAL ACCOUNT SOURCE FOR LAMP SPECIFICATIONS.
- 6) ALL INCANDESCENT LAMPS SHALL BE RATED 130 VOLTS.
- 7) ALL BALLASTS SHALL BE HIGH POWER FACTOR.

14) SEE EO.I FOR GENERAL ELECTRICAL NOTES.

- 8) PROVIDE HOLD DOWN CLIPS FOR EACH CORNER OF LAY-IN LIGHT FIXTURES.
- 9) PROVIDE ALL REQUIRED MOUNTING OR HANGING HARDWARE. 10) MAINTAIN EXISTING SMITCHING PATTERN FOR LIGHT FIXTURES IN EXISTING
- SPACES. ANY NEW SWITCHES TO BE MOUNTED AT 48" AF UNLESS NOTED OTHERWISE.
- COORDINATE INSTALLATION IN FIELD WITH ARCHITECT AND ENGINEER. COORDINATE AIMING OF ADJUSTABLE FIXTURES IN FIELD WITH LIGHTING
- 12) ALL CEILING-MOUNTED EQUIPMENT SHALL BE CONNECTED BACK TO EXISTING SYSTEMS. THESE ITEMS SHOWN ON PLAN ARE FOR REFERENCE ONLY.
- 13) LED LAMPS SHALL BE 3500K COLOR TEMP, RATED 120V TYP. LAMPS SHALL BE MANUFACTURED BY SYLVANIA, WESTINGHOUSE, GENERAL ELECTRIC OR APPROVED EQUAL & SHALL BE PURCHASED THROUGH NATIONAL ACCOUNT REP.

15) RE-USE EXISTING CIRCUITS WHEREVER POSSIBLE FOR ALL NEW LIGHTING AT EXISTING BUILDING. KEYED PLAN NOTES (| CEILING HEIGHT TRANSITION INDICATED BY $\langle 2 \rangle$ CEILING GRID WORK POINT. MENU BOARDS HORIZONTALLY MOUNTED ON FACE OF SOFFIT. SEE A6.1, K1.1 & K1.2.

- $\langle 4 \rangle$ WALL ART / GRAPHIC PANELS SEE A6.1, KI.1 & KI.2. PROVIDE 24"x24" ACCESS HATCH IN SOFFIT CENTERED ON DIGITAL MENU BOARDS. PAINT TO MATCH ADJACENT SOFFIT.
- ETR CAN LIGHT INSTALL LED LAMP TYP. IF FIXTURE CAN'T RETROFIT TO LED, REPLACE W/ 'RI' FIXTURE.
- ETR CAN LIGHT INSTALL LED LAMP TYP. IF FIXTURE CAN'T
- igsim retrofit to LED, replace in Kind W/ exterior LED fixture.
- (8) PATCH GYPSUM BOARD CEILING TO MATCH EXISTING ADJACENT. INSTALL FIXTURE IN SAME LOCATION AS EXIST & CONNECT BACK TO EXIST ELEC AS REQ'D.
- INSTALL SUSPENDED CEILING SYSTEM @ SAME HEIGHT AS REMOVED.
- INSTALL SUSPENDED CEILING SYSTEM IN CENTER OF ROOM AS
- GC TO SUPPLY & INSTALL CEILING HUNG MOUNT FOR ORDER STATUS BOARD. COORD W/ MANUF REQT'S.
- SUPPLY DIFFUSERS & RETURN GRILLES BY OWNER. COORD ALL HVAC WORK W/ OWNER'S HVAC TECHNICIAN. COLOR: "BLACK" IN ALL AREAS RECEIVING CT-02 OR PT-02(W); "WHITE" IN ALL AREAS RECEIVING CT-03, PT-03(W) OR ETR.
- REPAIR / REPLACE ALL DAMAGED CEILING TILES & CEILING GRID AS REQ'D. PAINT CEILING GRID "WHITE". CONSULT W/ FRANCHISEE FOR EXTENT OF WORK PRIOR TO START OF CONSTRUCTION.
- VERIFY IN FIELD IF LIGHT FIXTURE(S) ARE LED AND/OR CONNECTED TO OCCUPANCY SENSOR. IF NOT COORD W/ FRANCHISEE & WALK-IN BOX MANUF. FOR REPLACEMENT IN SAME LOCATIONS. RE-CIRCUIT WIRING TO OCCUPANCY SENSOR AS REQ'D.
- PROVIDE SPEAKER (TO BE COMPATIBLE W/ EXIST SYSTEM) & CONNECT BACK TO EXIST MUSIC SYSTEM RECEIVER. COLOR: BLACK IN ALL AREAS RECEIVING CT-02 OR PT-02(W).
- GC TO VERIFY FINAL SIZE AND LOCATION OF ACCENT WALL GRAPHIC BELOW, AND REPORT ANY DISCREPANCIES TO
- ARCHITECT PRIOR TO LIGHT FIXTURE INSTALLATION. (18) MODIFY EXHAUST HOOD AS REQ'D FOR HOOD LIGHT INSTALLATION
- GC TO VERIFY CONDITION OF EXTERIOR VINYL SOFFIT PANELS & CONSULT W/ OWNER REGARDING REPAIR / REPLACEMENT OF ANY DAMAGED PANELS.
- GC TO VERIFY IF EXTERIOR LIGHT FIXTURE IS LED. IF NOT, RETROFIT ETR LIGHT FIXTURE TO RECEIVE LED LAMP. IF FIXTURE CANNOT UTILIZE LED LAMPS OR NOT BE RETROFITTED, FIXTURE TO BE REPLACED W/ "LED-T5" FIXTURE.
- PAINT ETR SUPPLY DIFFUSER/RETURN GRILLE "WHITE" TO MATCH PT-03 (W).
- $\langle 22 \rangle$ LIGHT FIXTURE(S) TO BE WIRED TO NEW OCCUPANCY SENSOR.

SECURE TO EXIST

ROOF STRUCTURE

2×4 STUDS DIAG BRACING @ 32"0C

ABOVE

SEE 2/AI.3

5/8" GYPSUM BOARD

ON EA SIDE OF 2×4 STUDS @ 16" OC

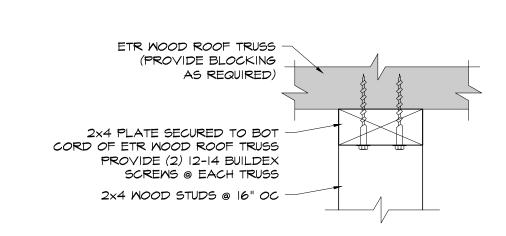
(2) 2×4 PLATE

CORNER BEAD

SALES AREA

CUSTOM ALUMINUM

LIGHT BAR ENCLOSURE



TYP - SOFFIT CONNECTION DETAIL SCALE: 3" = 1'-0"

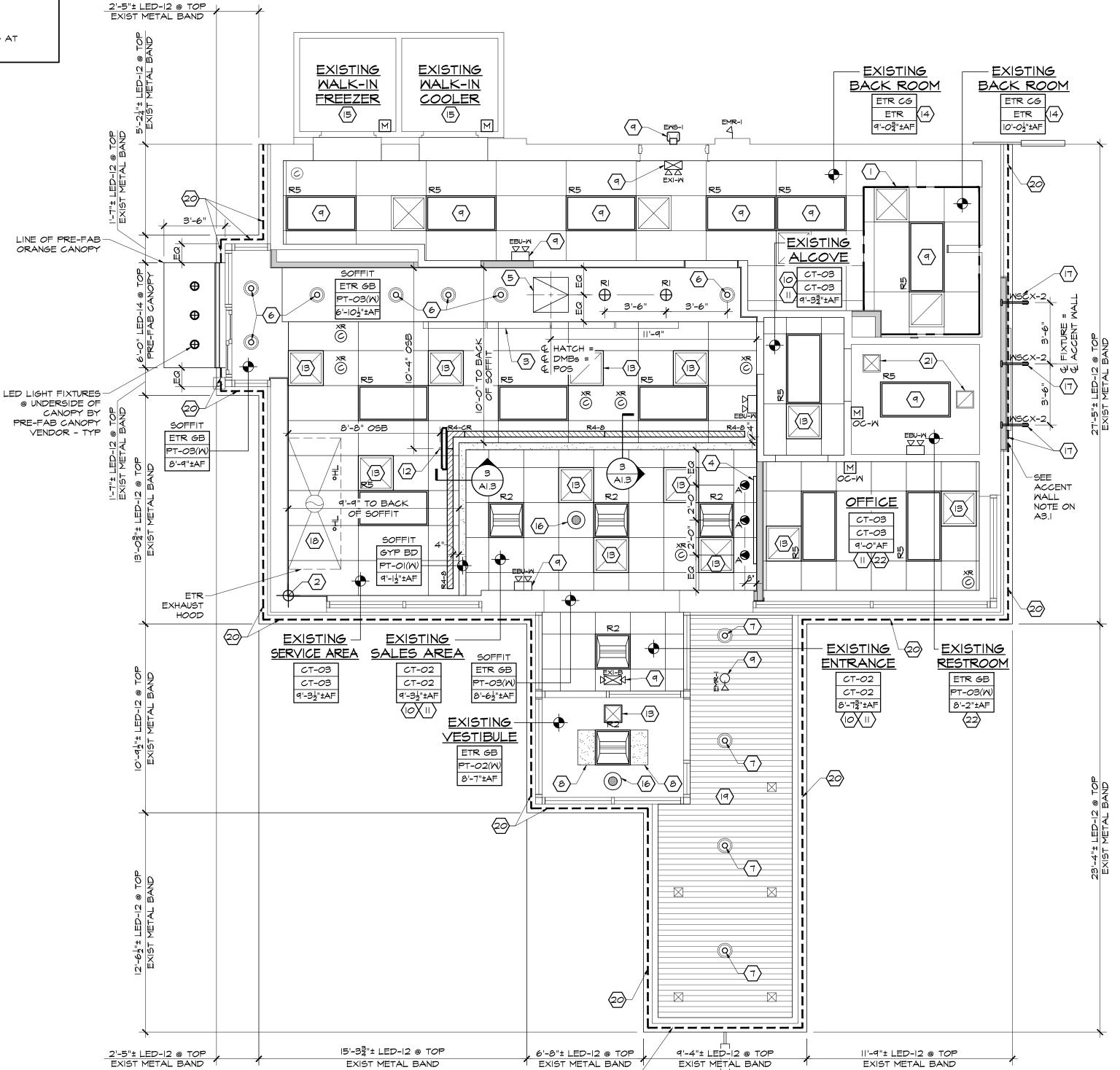
MUSIC SYSTEM NOTES

- MUSIC SYSTEM IS REQUIRED IN ALL STORES. MODIFY EXIST SYSTEM AS REQ'D TO ADD SPEAKERS WHERE NEEDED. CEILING SPEAKERS TO BE FLUSH MOUNTED @ GYP BOARD CEILING & ACT CEILING, PROVIDE SPEAKERS FINISHED TO MATCH MOUNTING SURFACE. ALL EXTERIOR SPEAKERS TO BE BLACK, WATERPROOF
- PROVIDE A MINIMUM OF ONE SPEAKER IN THE SALES AREA & ONE IN THE VESTIBULE.
- 3) PROVIDE SPEAKER AT EXTERIOR OF BUILDING ADJACENT TO
- 4) IF POSSIBLE, MODIFY EXIST SYSTEM TO PROVIDE SEPARATE VOLUME CONTROLS FOR EACH AREA (VESTIBULE, SALES
- 5) EXIST HARDWARE LOCATED IN OFFICE VIF.

CEILING FINISH NOTES

- ANY EXISTING SMOKE DETECTORS, SECURITY CAMERAS \$ ALL RELATED EQUIPMENT THAT ARE REMOVED DURING CONSTRUCTION SHALL BE RE-INSTALLED IN SAME/SIMILAR LOCATIONS TO COMPLY WITH APPLICABLE CODES. IF A FIXTURE IS DEEMED UNACCEPTABLE FOR REUSE, A NEW FIXTURE SHALL BE PROVIDED TO MATCH EXISTING.
- 2) CONSULT FRANCHISEE FOR FINISHES WITH ALTERNATES.
- 3) SEE A7.0-A7.3 FOR MASTER FINISH SCHEDULES.

LIGHT	LIGHT FIXTURE SCHEDULE ALL LED LIGHT FIXTURES ARE SUPPLIED BY GC UNLESS NOTED OTHERWISE				
CODE	DESCRIPTION	MANUF	PRODUCT #		
Α	MALL-MASH FIXTURE	CONTECH	RL205A3-35K-I2-D/ CTR2002CLR-P		
EBU-M	ULTRA COMPACT LED EMERGENCY UNIT, WHITE	EXITRONIX	EBU-W-LED-51/52 (WHITE)		
EMR-I	EXTERIOR LED REMOTE LIGHT HEAD, GRAY	EXITRONIX	TYPE EMR EXITRONIX MLEDI-G-WP (GRAY) USED ABOVE OR ADJACENT TO EXIT DOORS		
EMS-I	WALL PACK, GRAY	MAC	WP-LED227-30-AGH-GRAY		
EXI-M	COMBO LED EXIT SIGN W/ LIGHT HEADS, WHITE	EXITRONIX	VLED-U-MH-EL90 (MHITE)		
EXI-B	COMBO LED EXIT SIGN W/ LIGHT HEADS, BLACK	EXITRONIX	VLED-U-BL-EL90 (BLACK)		
HL	SURFACE JELLY JAR W/ LED SCREWIN 9W LED LAMP	CREE	E-MTIAIOI-G/TCP LED9AI9D4OK		
LED-I2	EXTERIOR LIGHT FIXTURE	SOLID STATE LUMINARIES SOLUTIONS OF LIGHTING	SSL-LSSL-5165-400 LUMENS		
LED-14	EXTERIOR LIGHT FIXTURE	LED POWER	HB308-48"-4 K- 5D-AC		
LED-T5	EXTERIOR LIGHT FIXTURE (IF REQ'D)	SPECIALTY LIGHTING GROUP	AT-T5-XX-XX-35K		
RI	RECESSED LED LIGHT FIXTURE	CREE	RC6-CR6T-1600L-35K (WHITE)		
R2	2X2 RECESSED LIGHT FIXTURE	CREE	CR22-32L-35K-9-HD		
R4-8	LED LINEAR BAR	PINNACLE ARCHITECTURAL LIGHTING	EX3D-A-N-835VHO-8'-S/ACI2OST MOUNTED ABOVE FRONT LINE PROVIDE BLANK ENDS & CORNER PIECES AS REQ'D		
R4-CR	2" x 2" CORNER	PINNACLE ARCHITECTURAL LIGHTING	EX3D CH-835VHO-AC/S-U-OLI-I-O-CC-PMSI65 ORANGE ILLUMINATED CORNER		
R5	2X4 LED RECESSED LIGHT FIXTURE	LSI	SFP24-LED-50-UE-DIM-35-U (2X4), USED IN BACK OF HOUSE		
MSCX-2	EXTERIOR SPOT LIGHT FIXTURE	HI-LITE MFG INC.	H-HDMR-16/18-1-119/ MR16ADIC293010T-10-SI USED @ EXTERIOR ACCENT WALL		





AHARONIAN & ASSOCIATES INC. ARCHITECTS

310 George Washington Highway Suite 100 Smithfield, Rhode Island 0 2 9 1 7 T 401-232-5010 F 401-232-5080

WWW.ARCH-ENG.COM

DISCLAIMER

OWNERSHIP AND USE OF DOCUMENTS, DRAWINGS AND SPECIFICATIONS ARE INSTRUMENTS OF PROFESSIONAL SERVICE AND SHALL REMAIN THE PROPERTY OF THE ARCHITECT. THESE DOCUMENTS ARE NOT TO BE USED, IN WHOLE OR IN PART, FOR ANY OTHER PROJECTS OR PURPOSES OR BY ANY OTHER PARTIES THAN THOSE PROPERLY AUTHORIZED BY CONTRACT WITHOUT THE EXPRESS WRITTEN AUTHORIZATION OF THE ARCHITECT.

REVISIONS NUMBER REMARKS DATE

FOR CONSTRUCTION

PC# 307396

IMAGE: NEXTGEN WARM

PALETTE

531 ISLINGTON STREET PORTSMOUTH, NH 03801

Rockingham County

DRAWING TITLE REFLECTED CEILING PLAN, SCHEDULE & **DETAILS**

PROJ NO NOV 19, 2021 2105 CHECKED BY

DRAWING NUMBER

PLAN

REFLECTED CEILING PLAN

SCALE: 1/4" = 1'-0"



CEILING GRID -

CUT CEILING TILES AS REQ'D

SECURE LIGHT BAR TO STRUCTURE-

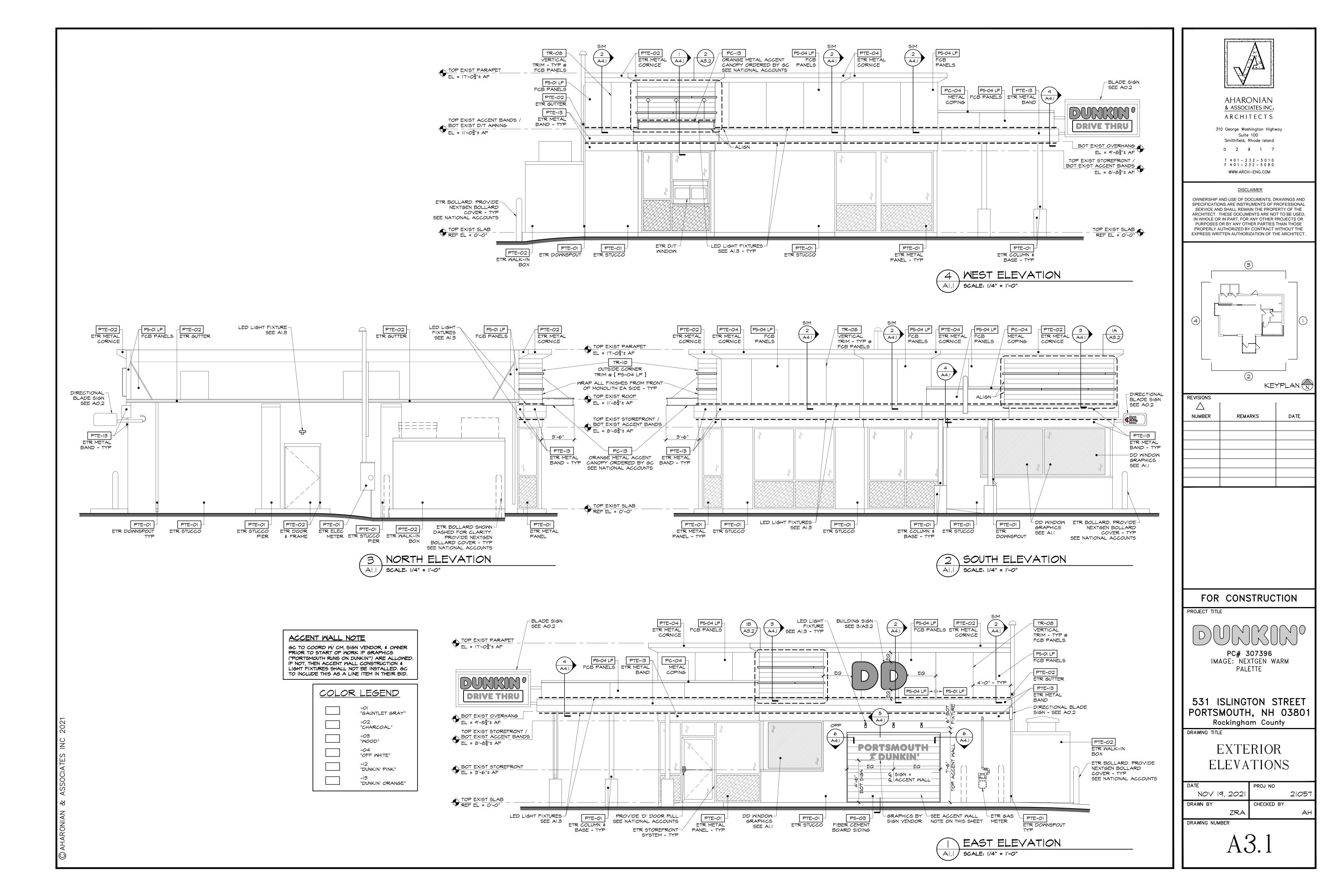
ABOVE PER MANUF REQ'TS & PROVIDE


@ CONNECTION POINTS

SERVICE AREA

BLOCKING AS REQ'D

SUSP CEILING SYS EL = 9'-3 1/2"± AF





ALL EXTERIOR CONDITIONS: TREMCO SPECTREM I; GENERAL PURPOSE, HIGH-PERFORMANCE, ULTRA-LOW MODULUS, ONE-PART, MOISTURE CURING, NON-STAINING, CONSTRUCTION GRADE. +100%/-50% JOINT MOVEMENT CAPABILITY IN EXTENSION AND COMPRESSION.

ALL INTERIOR CONDITIONS EXCEPT "WET" AREAS: TREMCO TREMFLEX 834 SILICONIZED ACRYLIC LATEX SEALANT; GENERAL PURPOSE, INTERIOR, ONE-PART, PAINTABLE, PURE ACRYLIC LATEX SEALANT. +/-

ALL INTERIOR "WET" LOCATIONS (TOILET ROOMS, KITCHEN, JANITOR'S CLOSET, ETC): TREMCO TREMSIL 200; ONE-PART, ACETOXY SILICONE EXTERIOR SURFACES: SEALANT. WHITE & CLEAR COLOR AVAIL, CONTAINING FUNGICIDE.

ALL PAINT MATERIALS SHALL BE THE FIRST LINE PRODUCTS OF SHERWIN WILLIAMS OR BENJAMIN MOORE; SEE PAINT SPECS. SECONDARY PRODUCTS NOT SPECIFIED BY NAME AND REQUIRED FOR THE JOB, SUCH AS SHELLAC, THINNERS, PUTTY, ETC, SHALL BE THE "BEST GRADE" OR "FIRST LINE" PRODUCTS OF A REPUTABLE

PAINT - CONT

INTERIOR SURFACES:

STEEL - PRIMED: PRIME COAT: ACRYLIC LATEX IST FINISH COAT: ACRYLIC LATEX 2ND FINISH COAT: ACRYLIC LATEX GYP BD WALLS & CLGS:PRIME COAT: ACRYLIC LATEX IST FINISH COAT: ACRYLIC LATEX 2ND FINISH COAT: ACRYLIC LATEX

STEEL - SHOP PRIMED: PRIME COAT: ACRYLIC LATEX IST FINISH COAT: ALKYD ENAMEL 2ND FINISH COAT: ALKYD ENAMEL

STEEL - GALVANIZED: PRIME COAT: ZINC RICH PRIMER IST FINISH COAT: ALKYD ENAMEL 2ND FINISH COAT: ALKYD ENAMEL PRIME COAT: ACRYLIC LATEX ALUMINUM TRIM:

IST FINISH COAT: ALKYD ENAMEL 2ND FINISH COAT: ALKYD ENAMEL

FCB SIDING & TRIM: PRIME COAT: ACRYLIC LATEX IST FINISH COAT: ACRYLIC LATEX 2ND FINISH COAT: ACRYLIC LATEX

JAMES HARDIE FCB PANEL SYSTEMS ARE VENTILATED FACADES (RAIN SCREENS) & SHALL BE INSTALLED PER THE MANUFACTURERS REQUIREMENTS.

COLOR LEGEND

-02

*-0*3 "MOOD"

-04

"GAUNTLET GRAY"

"CHARCOAL"

"OFF WHITE"

"DUNKIN' PINK"

"DUNKIN' ORANGE"

- 2) GC TO ENSURE THE FCB PANEL SYSTEMS ARE INSTALLED AS REQUIRED TO GUARANTEE THE MANUFACTURERS WARRANTY \$ EXPECTED PERFORMANCE.
- 3) ALL CUT EDGES OF FIBER CEMENT BOARD PANELS AND SIDING THAT ARE NOT CONCEALED WITHIN A TRIM SHALL BE SEALED PER MANUFACTURERS REQUIREMENTS & PAINTED TO MATCH THE

EXTERIOR ELEVATION NOTES

-) CLEAN & PREP ALL SURFACES AS REQ'D PER PAINT MANUF SPECIFICATIONS PRIOR TO PAINTING. VERIFY CONDITION OF EXISTING MATERIALS - REPAIR / REPLACE MATERIALS TO MATCH EXISTING AS REQ'D. APPLY PAINT IN STRICT ACCORDANCE WITH PAINT MANUF SPECIFICATIONS.
- 2) REMOVE ALL SURFACE MTD ITEMS @ EXIST EXTERIOR WALL AS REQ'D TO APPLY SCHEDULED FINISHES. SALVAGE ALL ITEMS FOR REINSTALLATION IN SAME LOCATIONS UNO.

BUILDING SIGN NOTES

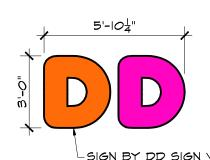
- FACE TO BE FORMED CLEAR POLYCARBONATE, DECORATED SECOND SURFACE VINYL.
- 2) VINYL COLORS TO BE: DD ORANGE 3M #3630-3123; DD MAGENTA 3M #3630-1379.
- 3) ILLUMINATION: INTERNAL ILLUMINATION WHITE NICHIA LEDS.
- 4) SEE NATIONAL ACCOUNTS FOR ORDERING INFORMATION.

BUILDING SIGN SCHEDULE

QTY	LOCATION	OVERALL DIMENSIONS	LETTERS	AREA
I	BUILDING, EAST	5'-10 1/4"L × 3'-0"H × 5"D	36" H	17.6 SF

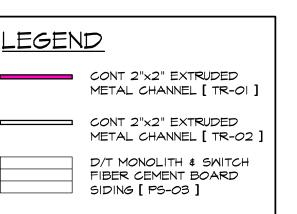
<u>GC NOTE</u>

GC TO INVESTIGATE IF ACCESS HATCH CAN BE INSTALLED BEHIND PARAPET. IF SO, PROVIDE, ACCESS HATCH: NYSTROM 16 GAUGE STEEL ARCHITECTURAL ACCESS DOOR W/ I" EXPOSED FLANGE, CONCEALED SPRING BUTTON HINGE, KEY OPERATED CAM LATCH, GALVANNEALED FINISH. REF NTL24x24BGL. IF ACCESS HATCH CAN NOT BE INSTALLED, COORD W/ SIGN VENDOR ON ALTERNATE ACCESS OPTIONS.

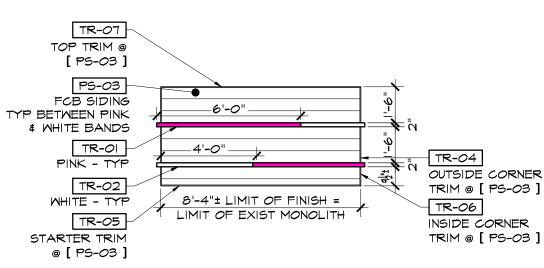


-SIGN BY DD SIGN VENDOR \$ SHALL COMPLY W/ CURRENT DD STANDARDS & IMAGE

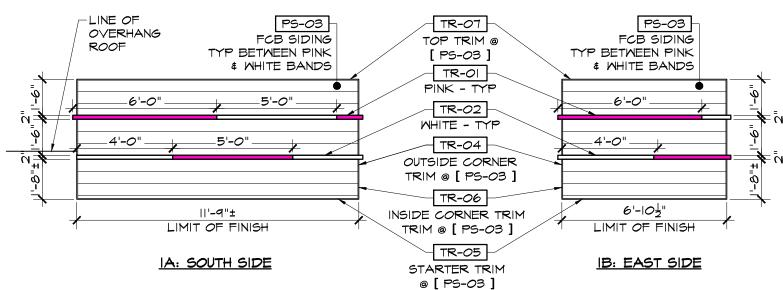
3 SIGN ELEVATION SCALE: 1/4" = 1'-0"




PINK & WHITE COLOR BANDS PROVIDED BY GC - ORDER THRU TAMLYN OR HORACIOS - SEE NATIONAL ACCOUNTS



2 D/T MONOLITH DETAIL (A3.1) **SCALE**: 1/4" = 1'-0"



FRONT MONOLITH DETAIL A3.1 SCALE: 1/4" = 1'-0"



AHARONIAN & ASSOCIATES INC. ARCHITECTS

310 George Washington Highway Suite 100 Smithfield, Rhode Island 0 2 9 1 7

T 401-232-5010 F 401-232-5080 WWW.ARCH-ENG.COM

DISCLAIMER

OWNERSHIP AND USE OF DOCUMENTS, DRAWINGS AND SPECIFICATIONS ARE INSTRUMENTS OF PROFESSIONAL SERVICE AND SHALL REMAIN THE PROPERTY OF THE ARCHITECT. THESE DOCUMENTS ARE NOT TO BE USED, IN WHOLE OR IN PART, FOR ANY OTHER PROJECTS OR PURPOSES OR BY ANY OTHER PARTIES THAN THOSE PROPERLY AUTHORIZED BY CONTRACT WITHOUT THE EXPRESS WRITTEN AUTHORIZATION OF THE ARCHITECT.

REVISIONS NUMBER REMARKS DATE

FOR CONSTRUCTION

PC# 307396

PALETTE

IMAGE: "NEXTGEN WARM

531 ISLINGTON STREET PORTSMOUTH, NH 0380

Rockingham County DRAWING TITLE

EXTERIOR DETAILS

PROJ NO NOV 19, 2021 2105 CHECKED BY ZRA DRAWING NUMBER

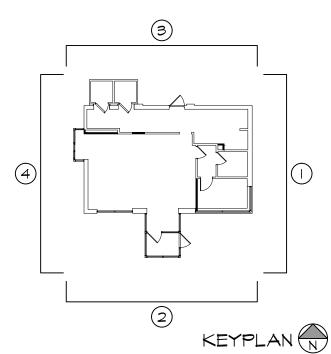




310 George Washington Highway Suite 100

0 2 9 1 7 T 4 0 1 - 2 3 2 - 5 0 1 0 F 4 0 1 - 2 3 2 - 5 0 8 0

OWNERSHIP AND USE OF DOCUMENTS, DRAWINGS AND SPECIFICATIONS ARE INSTRUMENTS OF PROFESSIONAL SERVICE AND SHALL REMAIN THE PROPERTY OF THE ARCHITECT. THESE DOCUMENTS ARE NOT TO BE USED, IN WHOLE OR IN PART, FOR ANY OTHER PROJECTS OR PURPOSES OR BY ANY OTHER PARTIES THAN THOSE PROPERLY AUTHORIZED BY CONTRACT WITHOUT THE



		IPLAN (N)
REVISIONS		
\triangle		
NUMBER	REMARKS	DATE

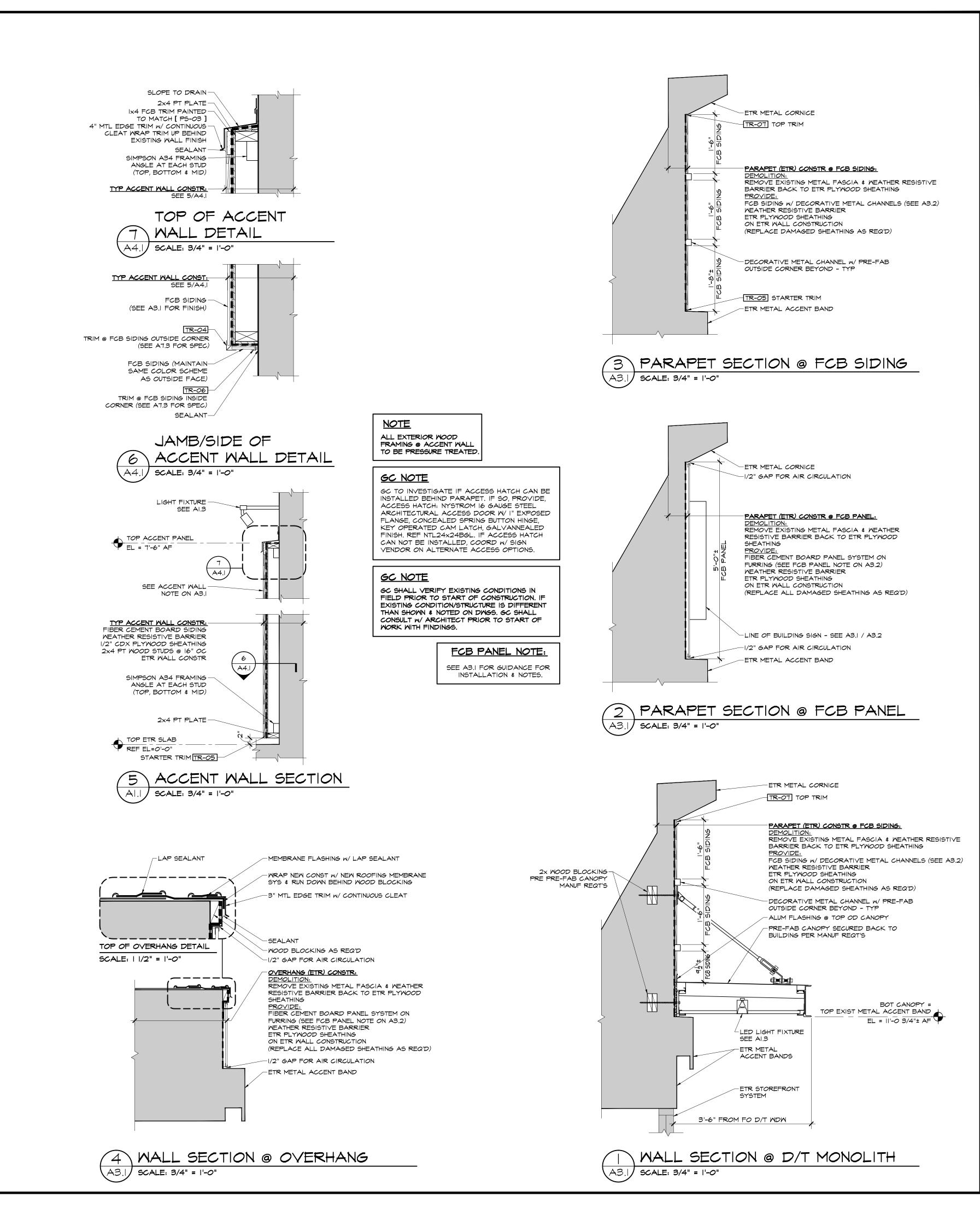
FOR CONSTRUCTION

531 ISLINGTON STREET PORTSMOUTH, NH 03801

COLORED EXTERIOR ELEVATIONS

ZRA		AH
DRAWN BY	CHECKED BY	
NOV 19, 2021		21057
DATE	PROJ NO	

A3.3





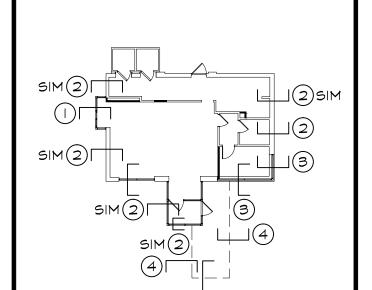
310 George Washington Highway
Suite 100
Smithfield, Rhode Island
0 2 9 1 7

T 4 0 1 - 2 3 2 - 5 0 1 0
F 4 0 1 - 2 3 2 - 5 0 8 0

DISCLAIMER

WWW.ARCH-ENG.COM

OWNERSHIP AND USE OF DOCUMENTS, DRAWINGS AND SPECIFICATIONS ARE INSTRUMENTS OF PROFESSIONAL SERVICE AND SHALL REMAIN THE PROPERTY OF THE ARCHITECT. THESE DOCUMENTS ARE NOT TO BE USED, IN WHOLE OR IN PART, FOR ANY OTHER PROJECTS OR PURPOSES OR BY ANY OTHER PARTIES THAN THOSE PROPERLY AUTHORIZED BY CONTRACT WITHOUT THE EXPRESS WRITTEN AUTHORIZATION OF THE ARCHITECT.



4 KEYPLAN (N

		•••
REVISIONS		
\triangle		
NUMBER	REMARKS	DATE

FOR CONSTRUCTION

PROJECT TITLE

PC# 307396

PALETTE

IMAGE: "NEXTGEN WARM

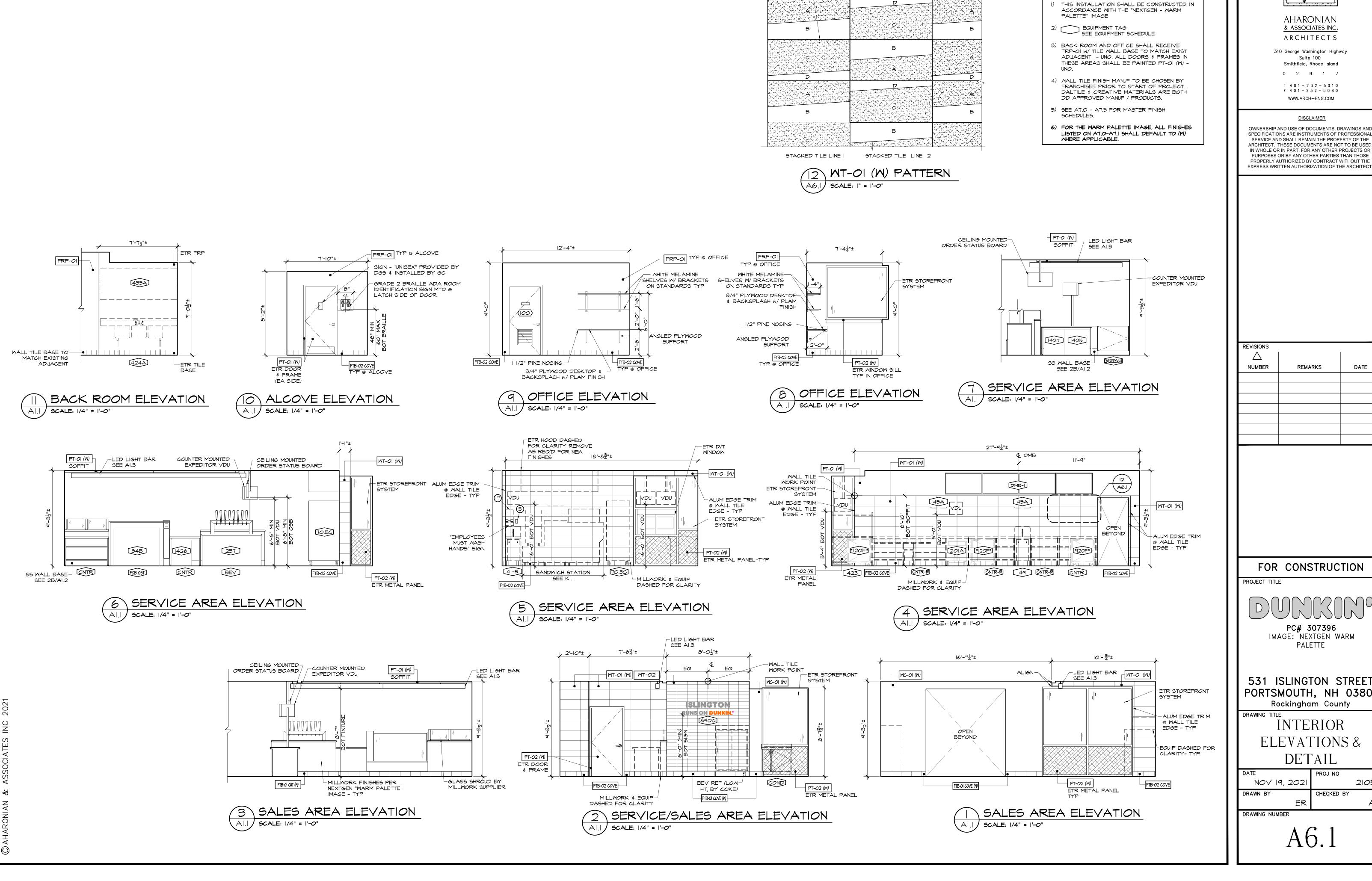
531 ISLINGTON STREET PORTSMOUTH, NH 03801

DRAWING TITLE

WALL SECTIONS & DETAILS

DATE	DDO L NO	
DATE	PROJ NO	
NOV 19, 2021		21057
DRAWN BY	CHECKED BY	
ZRA		AH
DRAWING NUMBER		

A 4 1



LINE OF TILE -



MALL FINISH NOTES

OWNERSHIP AND USE OF DOCUMENTS, DRAWINGS AND SPECIFICATIONS ARE INSTRUMENTS OF PROFESSIONAL SERVICE AND SHALL REMAIN THE PROPERTY OF THE ARCHITECT. THESE DOCUMENTS ARE NOT TO BE USED, IN WHOLE OR IN PART, FOR ANY OTHER PROJECTS OR PURPOSES OR BY ANY OTHER PARTIES THAN THOSE PROPERLY AUTHORIZED BY CONTRACT WITHOUT THE

DATE

FOR CONSTRUCTION

IMAGE: "NEXTGEN WARM

531 ISLINGTON STREET PORTSMOUTH, NH 0380


INTERIOR ELEVATIONS &

PROJ NO 2105 CHECKED BY

CHEDULE UP	DATED 2020/05/0	06 PER "PROTOTYPE UP	PDATES" DATED	2020/04/27		
				DAL TILE PALET	1	
	G-01 (C)	MATERIAL GROUT	MANUFACTURER MAPEI	PRODUCT# ULTRSCOLOR PLUS FA #27 - SILVER	DESCRIPTION / REMARKS CUSTOMER AREA GROUT- SEE FINISH SCHEDULE FLOOR	VENDOR CONTACTS
			LATRICRETE	#35 - MOCHA	CUSTOMER AREA GROUT- SEE FINISH SCHEDULE FLOOR TILE (FT) COMMENTS FOR LOCATION	ALL INQUIRIES MUST MENTION THE NATIONAL ACCOUNT
	<u>G-01 (W)</u>	GROUT	CUSTOM TILE PRODUCTS	#540 - TRUFFLE	CUSTOMER AREA GROUT- SEE FINISH SCHEDULE FLOOR TILE (FT) COMMENTS FOR LOCATION	WITH DUNKIN BRANDS PHONE: 877-556-5728 EMAIL:NATIONAL.ACCOUNTS@DALTILE.COM DBI REP: PAULA TOSTI
	<u>G-02</u>	GROUT	MAPEI	ULTRSCOLOR PLUS FA #47 - CHARCOAL	BACK OF HOUSE GROUT- SEE FINISH SCHEDULE FLOOR TILE (FT) COMMENTS FOR LOCATION	978.835.7793 EMAIL: PAULA.TOSTI@DALTILE.COM
	G-03	GROUT	MAPEI	ULTRSCOLOR PLUS FA #38 - AVALANCHE	BACK LINE GROUT- SEE FINISH SCHEDULE WALL TILE (WT) COMMENTS FOR LOCATION	
	<u>G-04</u>	GROUT	MAPEI	ULTRSCOLOR PLUS FA #10 - BLACK	BRICK TILE GROUT- SEE FINISH SCHEDULE FLOOR TILE (FT) OR WALL TILE (WT)	
	<u>G-05</u>	GROUT	MAPEI	ULTRSCOLOR PLUS FA #09 - GRAY	COMMENTS FOR LOCATION RESTROOM GROUT- SEE FINISH SCHEDULE WALL TILE (WT) COMMENTS FOR LOCATION	
	0.88	NOT USED			THE (WT) COMMENTS FOR ESCATION	
	FT-01 (C)	PORCELAINTILE	DAL TILE	DB PORTFOLIO POR – 12X24 FLOOR PF05 "ASH GREY STD"	COOL PALETTE - 12"X24" FRONT OF HOUSE (PUBLIC AREAS) AND RESTROOM AREA TILE -	
	FT-01(W)	PORCELAINTILE	DAL TILE	#PF0512241PK AFFINITY TILE - BIEGE AF02 12" X 24" / MATTE	USE W/ GROUT G-01 (C) WARM PALETTE- 12"X24" FRONT OF HOUSE (PUBLIC AREAS) AND RESTROOM AREA TILE -	
	FT-01(E)	PORCELAINTILE	DAL TILE	FINISH REMODEL KEEPING	USE W/ GROUT G-04 2015 IMAGE TILE (TAN COLOR) MAYBE AVAILIABLE (COLOR MATCH	
	FT-01-ALT(C)	NOT USED	100 TO THE TOTAL THE TOTAL TO T	EXISTING FLOOR TILE	REQUIRED) FROM DAL TILE N500 "PUNKIN LATTE"	
	FT-01-ALT (W)	NOT USED				
	FT-02	QUARRY TILE	DAL TILE	DB TEXTURES - 6X6X1/2 FLOOR CE 0T03 "ASHEN GRAY STD"	COOL AND WARM PALETTE - 6"X6"; BACKLINE/SERVICE AREA & B.O.H. AREAS -	
	FT-02 (E)	QUARRY TILE	DAL TILE	#0T03661P REMODEL KEEPING EXISTING FLOOR TILE	USE W/ GROUT G-02	
Щ	F108-(0)	NOT USED				
ALTILE	FT-03(W)	PORCELAINTILE	DAL TILE	SADDLE BROOKTILE - FARMHOUSE SD14 6" X 46" MATTE FINISH	WARM PALETTE - 6" X 36" TILE SEATING AREA ACCENT FLOOR TILE. USE W/ GROUT G-04 COOL PALETTE - CUT 12"X24" FLOOR TILE W/ BRUSHED	
TILE - D	FTB-01 CUT (C)	PORCELAINTILE	DAL TILE	DB PORTFOLIO POR – 12X24 FLOOR PF05 "ASH GREY STD" # PF0512241PK	NICKEL SCHLUTER STRIP CAP JOLLY - ANIGB COLOR MATCH WALL TILE ALUMINUM TRIM MATTE WHITE TSDA DARK ANTHRACITE	
_	FTB-01 CUT (W)	PORCELAINTILE	DAL TILE	PORTFOLIO 12X24 FLOOR PF-03 "FANGO	TSSG STONE GREY WARM PALETTE - CUT 12"X24" FLOOR TILE W/ BRUSHED NICKEL SCHLUTER STRIP CAP JOLLY - ANIGB COLOR MATCH WALL TILE ALUMINUM TRIM MATTE WHITE TSDA DARK ANTHRACITE TSSG STONE GREY	
	FTB-01 ALT CUT (W)	NOT USED			USE W/ GROUT G-04 COOL PALETTE - CUT 12"X12" FLOOR TILE W/ BRUSHED NICKEL SCHLUTER STRIP CAP JOLLY - ANIGB COLOR MATCH WALL TILE ALUMINUM TRIM MATTE WHITE TSDA DARK ANTHRACITE TSSG STONE GREY	
		1101100_0		DB PORTFOLIO PORC - 6X12 COVE BASE HM05	COOL PALETTE - 6"X12" COVED BASE TILE (OPTIONAL	
	FTB-01 COVE (C)	PORCELAINTILE PORCELAINTILE	DAL TILE DAL TILE	"ASH GREY STD" #PF05P36C9TB1P2 PORTFOLIO COVE BASE	UPGRADE FOR FRONT OF HOUSE PUBLIC AREAS AND RESTROOMS) WARM PALETTE -	
	FTB-02 COVE	QUARRY TILE WALL BASE	DAL TILE	PF-03 "FANGO" DB TEXTURES Q3565U 0T03 "ASHEN GRAY STD" # 0T03Q3565U1P	USE W/ GROUT G-04 COOL AND WARM PALETTE - 5"X 6" COVE BASE- SEE NATIONAL ACCOUNTS FOR INSIDE/OUTSIDE CORNER PRODUCT NUMBERS # 0T03Q3565U1P - COVE BASE # 0T03QCL3565U1P - LEFT CORNER # 0T03QCR3565U1P - RIGHT CORNER # 0T03QB3565U1P - INSIDER CORNER USE W/ GRO	
	FTB-03-GUT(C)	NOT USED		SADDLE BROOK TILE -	WARM PALETTE - USE W/ 6" X 36" TILE	
	FTB-03 CUT(W)	PORCELAINTILE	DAL TILE	FARMHOUSE SD14 6" X 36" MATTE FINISH	WALL BASE @ SEATING AREA ACCENT FLOOR TILE. USE W/ GROUT G-04	
	FTB-03 AL ∓ CUT (C)	NOT USED				
	FTB-03-90VE(C)	NOT USED			WATER TAX TOTAL	
	FTB-03 COVE(W)	PORCELAINTILE	DAL TILE	SADDLE BROOK TILE - FARMHOUSE SD14 6" X 36" MATTE FINISH	WARM PALETTE - USE W/ 6" X 36" COVE TILE WALL BASE @ SEATING AREA ACCENT FLOOR TILE. USE W/ GROUT	
Щ	WT-01 (C)	PORCELAINTILE	DAL TILE	DB DUNKIN SWITCH ACCENT 12" x 24" (backline wall) # N812DD12241P2	G-04 COOL PALETTE - NSTALL PER PATTERN SHOWN IN DETAIL # 5/A9.0 BACKLINE WALL TIILE - 12X24 BACKLINE WALL TIILE - USE W/ GROUT G-03 ALUMINUM PROFILE: SCHLUTER, JOLLY, MBW MATTE WHITE HEIGHT 10 mm (3/8") A100MRW	
	WT-01 (W)	PORCELAIN TILE	DAL TILE	DB DUNKIN SWITCH WARM ACCENT 12" x 24" (backline wall) # N515SA0212224P2	WARM PALETTE OR REMODEL USE ONLY - WHEN KEEPING EXITING 2015 IMAGE FLOOR TILE (TAN COLOR) INSTALL PER PATTERN SHOWN IN DETAIL # 5/A9.0 BACKLINE WALL TILE - USE W/ GROUT G-03 ALUMINUM PROFILE: SCHLUTER, JOLLY, MBW MATTE WHITE HEIGHT 10	
- DALTII	<u>WT-02</u>	PORCELAINTILE	DAL TILE	DB PORTFOLIO POR – 6X24 FLOOR PF09 "CHARCOAL" #PF096241PK	mm (3/8") A100MBW COOL AND WARM PALETTE - BRICK STYLE 6" X 24" OR "4 X 12" SP. ORDER CUT TO SIZE (WT-2) - USE W/ GROUT G-04 ALUMINUM PROFILE: SCHLUTER, JOLLY, TSDA DARK ANTHRACITE HEIGHT 8 mm (5/16") A80TSDA	
Ĭ Ĭ	<u>WT-03</u>	PORCELAINTILE	DAL TILE	DB FIELD - 6"X18" WHITE (RESTROOMS) # N5166181P2	COOL AND WARM PALETTE - RESTROOMS INSTALL IN A STACK BOND PATTERN 6"X18" - USE W/ GROUT G-5 ALUMINUM PROFILE: SCHLUTER, JOLLY, MBW MATTE WHITE HEIGHT 8 mm (5/16") A80MBW	
	WT-04 (C)	PORCELAINTILE	DAL TILE	DB BLOCK PARTY 6" X 6" - 2TILE ACCENT (RESTROOMS) # N515BP01661P4	COOL PALETTE - INSTALL PER PATTERN SHOWN IN DETAIL # 3/A9.0 RESTROOM ACCENT 6" X6" - USE W/ GROUT G-5 ALUMNUM PROFILE: SCHLUTER, JOLLY, TSSG STONE GREY 8 mm (5/16") A80TSSG WARM PALETTE OR	
	WT-04 (W)	PORCELAIN TILE	DAL TILE	DB BLOCK PARTY 6" X 6" - 2TILE ACCENT (RESTROOMS) #N515BP02661P4	REMODEL USE ONLY WHEN KEEPING EXISTING 2015 IMAGE FLOOR TILE (TAN COLOR) INSTALL PER PATTERN SHOWN IN DETAIL # 3/A9.0 - BACKLINE WALL TILE - RESTROOM ACCENT INSTALL IN A RANDOM PATTERN 6" X 6" - USE W/ GROUT G-5 ALUMINUM PROFILE: SCHLUTER, JOLLY, TSSG STONE GREY 8 mm (5/16") A80TSSG	

SCHEDULE UPDATED 2020/05/06 PER "PROTOTYPE UPDATES" DATED 2020/04/27

DULE UPDATED 2020/05/06 PER "PROTOTYPE UPDATES" DATED 2020/04/27 CREATIVE MATERIALS PALETTE									
	CODE	MATERIAL	MANUFACTURER	PRODUCT#	DESCRIPTION / REMARKS	VENDOR CONTACTS			
	G-01 (C)	GROUT	MAPEI	ULTRSCOLOR PLUS FA	CUSTOMER AREA GROUT- SEE FINISH SCHEDULE				
	231,27		LATRICRETE	#27 - SILVER #35 - MOCHA	FLOOR TILE (FC) COMMENTS FOR LOCATION CUSTOMER AREA GROUT- SEE FINISH SCHEDULE FLOOR TILE (FC) COMMENTS FOR	CONTACT INFORMATION PHONE: 800.207.2967 EXT. 3865 (DUNK) FAX: 518-452-9153			
	<u>G-01 (W)</u>	GROUT	CUSTOM TILE	# 540 - TRUFFLE	LOCATION CUSTOMER AREA GROUT- SEE FINISH SCHEDULE	EMAIL: DUNKINTILE@CREATIVEMATERIALSCORP.COM			
	<u>G-02</u>	GROUT	PRODUCTS	ULTRSCOLOR PLUS FA #47 - CHARCOAL	FLOOR TILE (FC) COMMENTS FOR LOCATION BACK OF HOUSE GROUT- SEE FINISH SCHEDULE FLOOR TILE (FC) COMMENTS FOR				
	<u>G-03</u>	GROUT	MAPEI	ULTRSCOLOR PLUS FA #38 - AVALANCHE	BACK LINE GROUT- SEE FINISH SCHEDULE WALL TILE (WT) COMMENTS FOR LOCATION				
	<u>G-04</u>	GROUT	MAPEI	ULTRSCOLOR PLUS FA #10 - BLACK	BRICK TILE GROUT- SEE FINISH SCHEDULE FLOOR TILE (FT) OR WALL TILE (WT)				
	<u>G-05</u>	GROUT	MAPEI	ULTRSCOLOR PLUS FA #09 - GRAY	COMMENTS FOR LOCATION RESTROOM GROUT- SEE FINISH SCHEDULE WALL				
	3-86	NOT USED			TILE (WT) COMMENTS FOR LOCATION				
	FT-01 (C)	PORCELAIN TILE	CREATIVE MATERIALS	LAVA LIGHT GRAY	COOL PALETTE - 12"X24" FRONT OF HOUSE (PUBLIC AREAS) AND RESTROOM AREA TILE - USE W/ GROUT G-01 (C)				
	FT-01(W)	PORCELAIN TILE	CREATIVE MATERIALS	"LAVA SAND" 12X24 NATURAL MATTE FINISH	WARM PALETTE - 12"X24" FRONT OF HOUSE (PUBLIC AREAS) AND RESTROOM AREA TILE - USE W/ GROUT G-04				
	FT-01 (E)	PORCELAIN TILE	CREATIVE MATERIALS	REMODEL KEEPING EXISTING FLOOR TILE	2015 IMAGE TILE (TAN COLOR) MAY BE AVAILABLE (COLOR MATCH REQUIRED) FROM DAL TILE N500 "PUNKIN LATTE"				
	FT-01-ALT(C)	NOT USED			12 X 12 - NOT USED				
	FT-01 ALT(W)	NOT USED							
	FT-02	QUARRY TILE	CREATIVE MATERIALS	PURITAN GRAY	COOL AND WARM PALETTE - 6"X6"; BACKLINE/SERVICE AREA & B.O.H. AREAS - USE W/ GROUT G-02				
	FT-02 (E)	QUARRY TILE	CREATIVE MATERIALS	REMODEL KEEPING EXISTING FLOOR TILE					
ú	F1:08(C)	NOT USED							
IVIA I EKIALS	FT-03 (W)	PORCELAIN TILE	CREATIVE MATERIALS	MOTIVATE - WALNUT 6" X 36" MATTE FINISH	WARM PALETTE - 6" X 36" TILE SEATING AREA ACCENT FLOOR TILE.				
Ľ U					USE W/ GROUT G-04 COOL PALETTE - CUT 12"X24" FLOOR TILE W/ BRUSHED				
4	ETP OF CUT (C)	DODOSI AIN THE	ODEATIVE MATERIAL C	LAVA LIGHT CDAY	NICKEL SCHLUTER STRIP CAP JOLLY -				
	FTB-01 CUT (C)	PORCELAIN TILE	CREATIVE MATERIALS	LAVA LIGHT GRAY	COLOR MATCH WALL TILE ALUMINUM TRIM MATTE WHITE TSDA DARK ANTHRACITE TSSG STONE GREY				
CREATIVE	FTB-01 &UT (W)	NOT USED							
ц	FTB-01 ALT CUT (C)	NOT USED							
_	FTB-01 ALT CUT (W)	NOT USED							
	FTB-01 COVE (C)	PORCELAIN TILE	CREATIVE MATERIALS	LAVA LIGHT GRAY	COOL PALETTE - 6"X12" COVED BASE TILE (OPTIONAL UPGRADE) USE W/ GROUT G-01 (C)				
	FTB-01 COVE (W)	PORCELAIN TILE	CREATIVE MATERIALS	"LAVA NUT" 12X24 NATURAL	WARM PALETTE - USE W/ GROUT G-04				
	FTB-02 COVE	QUARRY TILE WALL BASE	CREATIVE MATERIALS	PURITAN GRAY	COOL AND WARM PALETTE - 5"X 6" COVE BASE- SEE NATIONAL ACCOUNTS FOR INSIDE/OUTSIDE CORNER PRODUCT NUMBERS - COVE BASE - LEFT CORNER- RIGHT CORNER - INSIDER CORNER				
	FTB-03-8UT(C)	NOT USED			USE W/ GROUT G-02				
	FTB-03 CUT (W)	PORCELAIN TILE	CREATIVE MATERIALS	MOTIVATE - WALNUT 6" X 36" MATTE FINISH	WARM PALETTE - USE W/ 6" X 36" TILE WALL BASE TILE @ SEATING AREA ACCENT FLOOR TILE. USE W/ GROUT				
	FTB D\$ALT (C)	NOT USED			G-04				
	FTB-03-ALT (W)	NOT USED							
	FTB-03-80VE(C)	NOT USED			WARM DALETTE				
	FTB-03 COVE(W)	PORCELAIN TILE	CREATIVE MATERIALS	MOTIVATE - WALNUT 6" X 36" MATTE FINISH	WARM PALETTE - USE W/ 6" X 36" TILE WALL BASE TILE @ SEATING AREA ACCENT FLOOR TILE. USE W/ GROUT G-04				
	<u>WT-01 (C)</u>	PORCELAIN TILE	CREATIVE MATERIALS	STRATA WHITE 12" x 24" - SERVICE LINE TILE #63443	COOL PALETTE - INSTALL PER PATTERN SHOWN IN DETAIL # 5/A9.0 BACKLINE WALL TIILE - 12X24 BACKLINE WALL TIILE - USE W/ GROUT G- 03 ALUMINUM PROFILE: SCHLUTER, JOLLY, MBW MATTE WHITE HEIGHT 10 mm (3/8") A100MBW				
	<u>WT-01 (W)</u>	PORCELAIN TILE	CREATIVE MATERIALS	STRATA BEIGE 12" x 24" - SERVICE LINE TILE #64589	WARM PALETTE OR REMODEL USE ONLY WHEN KEEPING EXISTING 2015 IMAGE FLOOR TILE (TAN COLOR) INSTALL PER PATTERN SHOWN IN DETAIL # 5/A9.0 BACKLINE WALL TIILE - USE W/ GROUT G- 03 ALUMINUM PROFILE: SCHLUTER, JOLLY, TSI IVORY HEIGHT 8 mm (5/16")				
E MATERIALS	<u>WT-02</u>	PORCELAIN TILE	CREATIVE MATERIALS	BRICKWORLD SOHO BLACK - DINING AREA TILE	A80TSI COOL AND WARM PALETTE - BRICK STYLE 3" X 12" USE W/ GROUT G-04 ALUMINUM PROFILE: SCHLUTER, JOLLY, TSDA DARK ANTHRACITE HEIGHT 8 mm (5/16") A80TSDA				
	WT-03	PORCELAIN TILE	CREATIVE MATERIALS	HOLIDAY WHITE 64725 8" X 16"	COOL AND WARM PALETTE - RESTROOMS INSTALL IN A STACK BOND PATTERN 8"X16" - USE W/ GROUT G-05 ALUMINUM PROFILE: SCHLUTER, JOLLY, MBW MATTE WHITE HEIGHT 8 mm (5/16") A80MBW COOL PALETTE - INSTALL PER				
CREATIVE	<u>WT-04 (C)</u>	PORCELAIN TILE	CREATIVE MATERIALS	STRATA TAUPE 64738 8" X 8"	PATTERN SHOWN IN DETAIL # 3/A9.0 - RESTROOM 8"X8" - USE W/ GROUT G- 05 ALUMINUM PROFILE: SCHLUTER, JOLLY, TSSG STONE GREY 8 mm (5/16") A80TSSG				
TILE - C	<u>WT-04 (W)</u>	PORCELAIN TILE	CREATIVE MATERIALS		WARM PALETTE OR FOR REMODEL USE ONLY WHEN KEEPING EXISTING 2015 IMAGE FLOOR TILE (TAN COLOR):				



AHARONIAN
& ASSOCIATES INC.
ARCHITECTS

310 George Washington Highway
Suite 100
Smithfield, Rhode Island
0 2 9 1 7

T 4 0 1 - 2 3 2 - 5 0 1 0
F 4 0 1 - 2 3 2 - 5 0 8 0
WWW.ARCH—ENG.COM

DISCLAIMER

OWNERSHIP AND USE OF DOCUMENTS, DRAWINGS AND SPECIFICATIONS ARE INSTRUMENTS OF PROFESSIONAL SERVICE AND SHALL REMAIN THE PROPERTY OF THE ARCHITECT. THESE DOCUMENTS ARE NOT TO BE USED, IN WHOLE OR IN PART, FOR ANY OTHER PROJECTS OR PURPOSES OR BY ANY OTHER PARTIES THAN THOSE PROPERLY AUTHORIZED BY CONTRACT WITHOUT THE EXPRESS WRITTEN AUTHORIZATION OF THE ARCHITECT.

NUMBER	REMARKS	DATE

FOR CONSTRUCTION

PROJECT TIT



531 ISLINGTON STREET PORTSMOUTH, NH 03801

DRAWING TITLE

MASTER FINISH SCHEDULES

DATE	PROJ NO	
NOV 19, 2021		21057
DRAWN BY	CHECKED BY	
ZRA		AH
DRAWING NUMBER		

۸ 7

A7.0

GENERAL NOTES

- I) NEW & REMODEL STORES HAVE THE OPTION OF A COOL OR WARM PALETTE FOR INTERIOR FINISHES
- 2) CODE SUFFIX (C) = COOL PALETTE FINISHES 3) CODE SUFFIX (W) = WARM PALETTE OR REMODEL FINISHES WHEN KEEPING 2015 IMAGE FLOOR TILE
- 4) CODE SUFFIX (E) = EXISTING
- 5) FINISHES WITHOUT SUFFIX ARE UNIVERSAL TO THE COOL & WARM PALETTE 6) REMODEL STORES KEEPING EXISTING 2015 IMAGE FLOOR TILE (TAN COLOR) SHALL ONLY USE THE WARM PALETTE

SCHEDULE UPDATED 2020/05/06 PER "PROTOTYPE UPDATES" DATED 2020/04/27

331123322 31	CEILING FINISH							
		<u> </u>		STANDARD AND AND AND AND AND AND AND AND AND AN	1			
	CODE	MATERIAL	MANUFACTURER	PRODUCT#	DESCRIPTION / REMARKS	VENDOR CONTACTS		
	<u>CT-01</u>	ACOUSTIC CEILING TILE	ARMSTRONG	WHITE FACTORY FINISH #1732 WH (2' X 2')	WHITE, FINE FISSURED TILE WITH WHITE GRID [ARMSTRONG/#7300 WH/ SIZE: 5/16"]	PLEASE CONTACT ARMSTRONG @ 1-800-442-4212.		
	<u>CT-02</u>	CEILING TILE AND GRID SYSTEM	ARMSTRONG	BLACK FACTORY FINISH 1728 BL (2' X 2')	BLACK, FINE FISSURED-TILE AND BLACK GRID NOTE: STANDARD CLG. TILE IN PUBLIC AREAS (SALES & SEATING AREA)- FOR NEW &	CLEARLY STATE THAT YOUR ARE A MEMBER OF DUNKIN' BRANDS, INC. STRATEGIC ACCOUNT UPON PURCHASING MATERIAL TO RECEIVE NATIONAL PRICING.		
	<u>CT-03</u>	VINYL FACED CLG TILE	ARMSTRONG	#870 (2' X 4') / #868 (2' X2')	WHITE TILE AND GRID			
Ī	<u>VP-01</u>	VINYL SOFFIT PANELS	MASTIC	VENTURA: FULLY VENTED COLOR: WHITE (HIDDEN VENT)				
FINISH	GYP BD	GYPSUM BOARD	ARMSTRONG					
	SUSP GB	SUSPENDED GYPSUM BOARD	ARMSTRONG					
N O	<u>CG-X</u>	CEILING GRID MATCH EXISTING	MATCH EXISTING	MATCH EXISTING				
CEILING	CT-X	CEILING TILE MATCH EXISTING	MATCH EXISTING	MATCH EXISTING				
O	<u>VP-X</u>	VINYL SOFFIT PANELS MATCH EXISTING	MATCH EXISTING	MATCH EXISTING				
	ETR CG	EXISTING TO REMAIN CEILING GRID						
	ETR CT	EXISTING TO REMAIN CEILING TILE						
	ETR GB	EXISTING TO REMAIN GYPSUM BOARD						
	ETR-VP	EXISTING TO REMAIN VINYL SOFFIT PANELS			WHITE TILE AND GRID			

SCHEDULE UPDATED 2020/10/06 PER FINISH UPDATES DATED 2020/08/30

		MILLWORK INTERIOR SOLID SURFACE							
	CODE	MATERIAL	MANUFACTURER	PRODUCT#	DESCRIPTION / REMARKS	VENDOR CONTACTS			
RIOR	SS-01(C)	SOLID SURFACE	LG HI-MACS	CUSTOM COLOR: CANTON FINISH: POLISHED	COOL PALETTE (HANDOFF,BAKERY AND TAPS)	PROVIDED BY MILLWORK VENDOR			
INTE	SS-01 (W)	SOLID SURFACE			WARM PALETTE (HANDOFF,BAKERY AND TAPS)				
LWORK OLID SI	SS-02	QUARTZ SURFACES	CAESAR STONE	COLOR: 4120 (2CM) RAVEN FINISH: POLISHED EDGE PROFILE: REFERENCE MILLWORK DETAILS					
l ⊒ s	\$\$5000 (400)	NOT USED							
Σ	59-83	NOT USED							

SCHEDULE UPDATED 2020/05/06 PER "PROTOTYPE UPDATES" DATED 2020/04/27

	MILLWORK LAMINATES							
	CODE	MATERIAL	MANUFACTURER	PRODUCT#	DESCRIPTION / REMARKS	VENDOR CONTACTS		
	PL-01 (C)	LAMINATE	FORMICA	5887-58 "MILLENNIUM OAK" MATTE FINISH				
	PL-04(W)	NOT USED						
	PL-02	LAMINATE	FORMICA	837-58 GRAPHITE MATTE FINISH				
			WILSONART	4830K-18 SATIN STAINLESS				
	PL-03	LAMINATE	FORMICA	ALTERNATE: M2022-99 BRUSHED ALUMINUM DECO METAL FINISH				
	PL-04 (C)	LAMINATE	WILSONART	1500 "GRAY" MATTE FINISH				
RK ES	PL-04 (W)	LAMINATE	WILSONART	D427-60 "LINEN" MATTE FINISH	WARM PALETTE OR REMODEL USE ONLY - WHEN KEEPING EXISTING 2015 IMAGE FLOOR TILE (TAN COLOR).			
<u>N</u>	PL-05	LAMINATE	FORMICA	459-58 BRITE WHITE MATTE FINISH				
]	PL-06 (C)	LAMINATE	WILSONART	4783 "WHITE TIGRIS"	MILLWORK TABLE TOPS			
MILLWORK	PL-06 (W)	LAMINATE	WILSONART	4841 "DESERT ZEPHYR"	WARM PALETTE OR REMODEL USE ONLY - WHEN KEEPING EXISTING 2015 IMAGE FLOOR TILE (TAN COLOR). MILLWORK TABLE TOPS			
	PL-07	LAMINATE	FORMICA	BLACK LAMINATE				
	PL-08	NOT USED						
	PL-09	LAMINATE	FORMICA	NJ103-3959-48 "COOL WHITE"	MILLWORK CABINETS & INTERIOR SHELF FINISHES			
	PL-10 (C)	LAMINATE	WILSONART	4857-60 "SHADOW ZEPHYR"	WAINSCOT			
	PL-10 (W)	LAMINATE	FORMICA	5884 "CHESTNUT WOODLINE" MATTE FINISH (SAME AS WP-PL2(W))	KNEE WALL WARM PALETTE OR REMODEL USE ONLY - WHEN KEEPING EXISTING 2015 IMAGE FLOOR			
	P2+41	NOT USED						

SCHEDULE UPDATED 2021/07/06

	VINYL WALL COVERING					
	CODE	MATERIAL	MANUFACTURER	PRODUCT#	DESCRIPTION / REMARKS	VENDOR CONTACTS
	WC-01 (C)		DL COUCH	DLC-122 "MINERAL" VERSA ARIES PATTERN 20 OZ TYPE II W/AQUASAFE	ARCHITECT/G.C. TO CONFIRM	CLEARLY STATE THAT YOUR ARE A MEMBER OF DUNKIN' BRANDS, INC. STRATEGIC ACCOUNT UPON PURCHASING MATERIAL TO RECEIVE NATIONAL PRICING. KAITLYN FEASTER - ACCOUNT MANAGER 800.366.6839 X326 CUSTOMERSERVICE@MOMTEX.COM
		TYPE II VINYL WALL COVERING	WOLF GORDON	DUNKIN RIVULET 54" WIDE GOH 31818546 COLOR NEXTGEN NEUTRAL COOL PALETTE	FRANCHISEE PREFERENCE ON MANUFACTURER	CLEARLY STATE THAT YOUR ARE A MEMBER OF DUNKIN' BRANDS, INC. STRATEGIC ACCOUNT UPON PURCHASING MATERIAL TO RECEIVE NATIONAL PRICING. FAX ORDER FORM TO :718.706.5912 OR ALFREDO.ORTIZ@WOLFGORDON.COM
	WC 04 (W)	TYPE II VINYL WALL COVERING	DL COUCH	SKETCH TEX - TEA WASH (T2-TX-20)	ARCHITECT/G.C. TO CONFIRM	CLEARLY STATE THAT YOUR ARE A MEMBER OF DUNKIN' BRANDS, INC. STRATEGIC ACCOUNT UPON PURCHASING MATERIAL TO RECEIVE NATIONAL PRICING. KAITLYN FEASTER - ACCOUNT MANAGER 800.366.6839 X326 CUSTOMERSERVICE@MOMTEX.COM
	WC-01 (W)	TYPE II VINYL WALL COVERING	WOLF GORDON	DUNKIN RIVULET 54" WIDE GOH 31802393	FRANCHISEE PREFERENCE ON MANUFACTURER	CLEARLY STATE THAT YOUR ARE A MEMBER OF DUNKIN' BRANDS, INC. STRATEGIC ACCOUNT UPON PURCHASING MATERIAL TO RECEIVE NATIONAL PRICING. FAX ORDER FORM TO :718.706.5912 OR ALFREDO.ORTIZ@WOLFGORDON.COM
		TV05 III	DL COUCH	VERSAGAURD HALCYN TYP3 127860 "WINDWARD"	ARCHITECT/G.C. TO CONFIRM	CLEARLY STATE THAT YOUR ARE A MEMBER OF DUNKIN' BRANDS, INC. STRATEGIC ACCOUNT UPON PURCHASING MATERIAL TO RECEIVE NATIONAL PRICING. KAITLYN FEASTER - ACCOUNT MANAGER 800.366.6839 X326 CUSTOMERSERVICE@MOMTEX.COM
	<u>WC-02(C)</u>	TYPE III (VINYL WALL PROTECTION)	WOLF GORDON	RAMPART 52"WIDE WG 12691266	ARCHITECT/G.C. TO CONFIRM FRANCHISEE PREFERENCE ON MANUFACTURER	CLEARLY STATE THAT YOUR ARE A MEMBER OF DUNKIN' BRANDS, INC. STRATEGIC ACCOUNT UPON PURCHASING MATERIAL TO RECEIVE NATIONAL PRICING. FAX ORDER FORM TO :718.706.5912 OR ALFREDO.ORTIZ@WOLFGORDON.COM
VALL	WC-02 (W)	TYPE III (VINYL WALL PROTECTION)	DL COUCH	VERSAGAURD PANAMA LINEN - SUGAR CANE (TYPE III)	ARCHITECT/G.C. TO CONFIRM FRANCHISEE PREFERENCE ON MANUFACTURER	CLEARLY STATE THAT YOUR ARE A MEMBER OF DUNKIN' BRANDS, INC. STRATEGIC ACCOUNT UPON PURCHASING MATERIAL TO RECEIVE NATIONAL PRICING. KAITLYN FEASTER - ACCOUNT MANAGER 800.366.6839 X326 CUSTOMERSERVICE@MOMTEX.COM
VINYL WAI			WOLF GORDON	RAMPART 52" WIDE GOH 31802395		CLEARLY STATE THAT YOUR ARE A MEMBER OF DUNKIN' BRANDS, INC. STRATEGIC ACCOUNT UPON PURCHASING MATERIAL TO RECEIVE NATIONAL PRICING. FAX ORDER FORM TO :718.706.5912 OR ALFREDO.ORTIZ@WOLFGORDON.COM
	WC-03 (C).	ADVANCED WALL PROTECTION	DL COUCH	DLC-26519C WOOD WALL P3TEC (NATURELLE) (48" WIDE 15 YARD BOLT)	WOOD WALL -MUST BE INSTALLED RAILROADED. ALRTERANTE FOR WD-01	CLEARLY STATE THAT YOUR ARE A MEMBER OF DUNKIN' BRANDS, INC. STRATEGIC ACCOUNT UPON PURCHASING MATERIAL TO RECEIVE NATIONAL PRICING. KAITLYN FEASTER - ACCOUNT MANAGER 800.366.6839 X326 CUSTOMERSERVICE@MOMTEX.COM
		NOT USED	WOLF GORDON	SEE DL COUCH WC-03 (C)		CLEARLY STATE THAT YOUR ARE A MEMBER OF DUNKIN' BRANDS, INC. STRATEGIC ACCOUNT UPON PURCHASING MATERIAL TO RECEIVE NATIONAL PRICING. FAX ORDER FORM TO :718.706.5912 OR ALFREDO.ORTIZ@WOLFGORDON.COM
	WC-03 (W)	NOT USED	DL COUCH			CLEARLY STATE THAT YOUR ARE A MEMBER OF DUNKIN' BRANDS, INC. STRATEGIC ACCOUNT UPON PURCHASING MATERIAL TO RECEIVE NATIONAL PRICING. KAITLYN FEASTER - ACCOUNT MANAGER 800.366.6839 X326 CUSTOMERSERVICE@MOMTEX.COM
		NOT USED	WOLF GORDON			CLEARLY STATE THAT YOUR ARE A MEMBER OF DUNKIN' BRANDS, INC. STRATEGIC ACCOUNT UPON PURCHASING MATERIAL TO RECEIVE NATIONAL PRICING. FAX ORDER FORM TO :718.706.5912 OR ALFREDO.ORTIZ@WOLFGORDON.COM
	WC-04	TYPE III WALL COVERING	DL COUCH	ASTORIA A197-582 "CHAINMAIL" TYPE III WALL PROTECTION	CHARCOAL WALL	CLEARLY STATE THAT YOUR ARE A MEMBER OF DUNKIN' BRANDS, INC. STRATEGIC ACCOUNT UPON PURCHASING MATERIAL TO RECEIVE NATIONAL PRICING. KAITLYN FEASTER - ACCOUNT MANAGER 800.366.6839 X326 CUSTOMERSERVICE@MOMTEX.COM
		TYPE III (WALL PROTECTION)	WOLF GORDON	RAMPART 52" WIDE CHARCOAL GOH 31818583 TYPE III WALL PROTECTION,	ALRTERANTE FOR WT-02	CLEARLY STATE THAT YOUR ARE A MEMBER OF DUNKIN' BRANDS, INC. STRATEGIC ACCOUNT UPON PURCHASING MATERIAL TO RECEIVE NATIONAL PRICING. FAX ORDER FORM TO :718.706.5912 OR ALFREDO.ORTIZ@WOLFGORDON.COM

SCHEDULE UPDATED 2020/10/06 PER FINISH UPDATES DATED 2020/08/30

	WALL PROTECTION					
	CODE	MATERIAL	MANUFACTURER	PRODUCT #	DESCRIPTION / REMARKS	VENDOR CONTACTS
	WP≥L≮(C)	NOT USED				
	WP#L4(W)	NOT USED				
	WP-PL2(C)	LAMINATE	WILSONART		PLAM WALL PANELS 48" x 96" (MILLWORK FABRICATED ITEM)	
N	WP-PL2(W)	LAMINATE	FORMICA	5884 "CHESTNUT WOODLINE" MATTE FINISH (SAME AS PL-10(W))	WARM PALETTE OR REMODEL USE ONLY - PLAM WALL PANELS 48" x 96" (MILLWORK FABRICATED ITEM)	
WALL	WP-CR1		IMPACT SPECIALTIES		SARATOGA CHAIR RAIL 3" H x 114"L x 1/2" THK; VA200 "BRUSHED NICKEL" CORNER GUARD	CLEARLY STATE THAT YOUR ARE A MEMBER OF DUNKIN' BRANDS, INC. STRATEGIC ACCOUNT UPOI PURCHASING MATERIAL TO RECEIVE NATIONAL PRICING FOR ASSISTANCE, PLEASE CONTACT CUSTOMER SERVICE AT PHONE: 888-424-6287
V PRO	WP-CR2 (C)	SOLID SURFACE	LG HI-MACS	CUSTOM COLOR: CANTON (SEE AS SS-01(C)) FINISH: POLISHED EDGE PROFILE: REFERENCE MILLWORK DETAIL ALUMINUM PROFILE: SCHLUTER, JOLLY	SOLID SURFACE CHAIR RAIL	
	WP-CR2 (W)	SOLID SURFACES	LG HI-MACS	CUSTOM COLOR: G122 BAMBOO LEAF (SEE AS SS-01 (W))	SOLID SURFACE CHAIR RAIL	
WALL	WP-C1		IMPACT SPECIALTIES	COLOR: "BRUSHED NICKEL" VA-200 CORNER 72" X 11/2" X 1 1/2"	CHAIR RAIL CORNER PIECE	CLEARLY STATE THAT YOUR ARE A MEMBER OF DUNKIN' BRANDS, INC. STRATEGIC ACCOUNT UPOI PURCHASING MATERIAL TO RECEIVE NATIONAL PRICING FOR ASSISTANCE, PLEASE CONTACT CUSTOMER SERVICE AT PHONE: 888-424-6287
WALL	NOTAGED					
₫	NODWSED					



AHARONIAN & ASSOCIATES INC. ARCHITECTS

310 George Washington Highway Suite 100 Smithfield, Rhode Island 0 2 9 1 7 T 4 0 1 - 2 3 2 - 5 0 1 0 F 4 0 1 - 2 3 2 - 5 0 8 0 WWW.ARCH-ENG.COM

DISCLAIMER

OWNERSHIP AND USE OF DOCUMENTS, DRAWINGS AND SPECIFICATIONS ARE INSTRUMENTS OF PROFESSIONAL SERVICE AND SHALL REMAIN THE PROPERTY OF THE ARCHITECT. THESE DOCUMENTS ARE NOT TO BE USED, IN WHOLE OR IN PART, FOR ANY OTHER PROJECTS OR PURPOSES OR BY ANY OTHER PARTIES THAN THOSE PROPERLY AUTHORIZED BY CONTRACT WITHOUT THE EXPRESS WRITTEN AUTHORIZATION OF THE ARCHITECT.

REVISIONS		
\triangle		
NUMBER	REMARKS	DATE

FOR CONSTRUCTION



531 ISLINGTON STREET PORTSMOUTH, NH 03801

Rockingham County DRAWING TITLE

> MASTER FINISH SCHEDULES

DATE	PROJ NO	
NOV 19, 2021		21057
DRAWN BY	CHECKED BY	
ZRA		AH
DDAWING NUMBER		

SCHEDULE UPDATED 2020/05/06 PER "PROTOTYPE UPDATES" DATED 2020/04/27

	EXTERIOR EIFS								
	CODE	MATERIAL	MANUFACTURER	PRODUCT#	DESCRIPTION/REMARKS	VENDOR CONTACTS			
	<u>EIFS-01</u>	EIFS	DRYVIT	MAIN GRAY COLOR	DRYVIT #DUDO 29 2745 ST: MATCH SW 7019 "GAUNTLET GRAY"; LIMESTONE FINISH"				
	EIFS-02	EIFS	DRYVIT	CHARCOAL PATTERN	"CHARCOAL" EIFS; DRYVIT #DUDO 312736S: MATCH SW 7069 IRON ORE; SANDPEBBLE FINE	ROBERT DAZEL C: 734-276-0404			
	EIFS-02 BR	EIFS	DRYVIT	CHARCOAL BRICK PATTERN	"BRICK" EFIS; DRYVIT NEWBRICK; MODULAR WIRE CUT; GATE HOUSE; IRON SPOT AND FLASHED	BOB.DAZEL@DRYVIT.COM			
	E)F-03	NOT USED		WOOD PATTERN	SEE WOODTONES PS-03				
EXTERIOR EIFS	EIFS-04	EIFS	DRYVIT	OFF WHITE PATTERN	"WHITE" EIFS; DRYVIT #DUDO 23 2736S ST: MATCH SW 7063 NEBULOUS WHITE; SANDPEBBLE FINE				
reri(EIFS	<u>EIFS-05</u>	NOT USED							
쁜ᇳ	E1F8-06	NOT USED							
×	E1F8-07	NOT USED							
Ш	E1F8-08	NOT USED							
	EIF8-09	NOT USED		WALK -IN BOX	SEE EXTERIOR PAINT PTE-09				
	E1F8-10	NOT USED		SECONDARY MID-TONE FINISH					
	EDF8-11	NOT USED		LINEN WHITE	SEE SPEC FOR METAL PAINT PC-10				
	<u>EIFS-12</u>	EIFS	DRYVIT	PINK BAND	COLOR: PINK – DUDO 33 1413 S NOTE: STRATOTONE COLORANT				
	<u>EIFS-13</u>	EIFS	DRYVIT	ORANGE BAND	ORANGE – DUDO 34 1413 S NOTE: STRATOTONE COLORANT				
	EIF8-14	NOT USED							

SCHEDULE UPDATED 2020/08/06 PER FINISH UPDATES DATED 2020/08/30

SCHE	CHEDULE UPDATED 2020/08/06 PER FINISH UPDATES DATED 2020/08/30								
			EXTER	OR FIBER-CEMENT EXTERIOR	R SIDINGAND PANELS				
	CODE	MATERIAL	MANUFACTURER	PRODUCT#	DESCRIPTION / REMARKS	VENDOR CONTACTS			
	<u>PS-01</u>	FIBER CEMENT PANEL	JAMES HARDIE	MAIN GRAY COLOR	COLOR:"AGED PEWTER" SURFACE: HARDIE SIDING DIMENSION: 81/4" X 12' X 5/16" THK WITH 7" SIDING EXPOSURE; FINISH: SMOOTH				
	<u>PS-01 LP</u>	FIBER CEMENT PANEL	JAMES HARDIE	MAIN GRAY COLOR	COLOR:"AGED PEWTER" SURFACE: REVEAL PANEL DIMENSION: (48" x 96" PANE)	JEFF HARVEY			
ANELS	<u>PS-02</u>	FIBER CEMENT SIDING	JAMES HARDIE	CHARCOAL FINISH	COLOR."IRON GRAY - VOLCANO GRAY " SURFACE: HARDIE SIDING DIMENSION: 71/4" X 12' X 5/16" THK WITH 6" SIDDING EXPOSURE	774-287-6278 JEFFERY.HARVEY@JAMESHARDIE.COM			
α	<u>PS-02 LP</u>	FIBER CEMENT PANEL	JAMES HARDIE	CHARCOAL FINISH	COLOR:"IRON GRAY - VOLCANO GRAY" SURFACE: REVEAL PANEL DIMENSION: (48"X96"PANEL).				
FERIOR FIBER SIDING AND P	PS-03	FIBER CEMENT SIDING	WOODTONE	WOOD FINISH RUSTIC SERIES WOODTONE	COLOR."HONEY GLAZE" WOOD PATTERN SURFACE: WOOD PATTERN PLANK DIMENSION: 7 1/4" X 12' X 5/16" THK WITH 6" SIDDING EXPOSURE NOTE: NAILS TO MATCH WOOD FINISH	FOR WOODTONE PRODUCTS: PAUL ADOLPHE P. 800.663.9844 X1124 PAUL@WOODTONE.COM TIM FOLSTER MANAGER STRATEGIC ACCOUNTS P. 800.663.9844 X1122 TIMf@WOODTONE.COM			
무인	PS-04	SEE BELOW							
	<u>PS-04 LP</u>	FIBER CEMENT PANEL	JAMES HARDIE	OFF WHITE FINISH LARGE FORMAT PANEL	COLOR:"ARCTIC WHITE" SURFACE: REVEAL PANEL DIMENSION: (48"X96"PANEL).				
EX	<u>PS-05</u>	NOT USED							
B	<u>PS-05 LP</u>	NOT USED							
	25-85	NOT USED							
	P8-87	NOT USED							
	P8 48	NOT USED							


	PS-04	FIBER CEMENT SIDING & TRIM	JAMES HARDIE	OFF WHITE CEDARMILL FINISH	COLOR:"ARCTIC WHITE" SURFACE: HARDIE SIDING DIMENSIONS: 7 1/4" X 12' X 5/16" THK WITH 6" SIDDING EXPOSURE	
				OFF WHITE SMOOTH FINISH	COLOR:"ARCTIC WHITE" SURFACE: HARDIE TRIM DIMENSIONS: 3 1/2" X 12' X 3/4" THK WITH 3 1/2" EXPOSURE	

SCHEDULE UPDATED 2020/05/06 PER "PROTOTYPE UPDATES" DATED 2020/04/27

		EXTERIOR FIBER-CEMENT CLADDING SYSTEMS							
	CODE	MA TERIAL	MANUFACTURER	PRODUCT#	DESCRIPTION / REMARKS	VENDOR CONTACTS			
ENT S	<u>PP-01</u>	FIBER-CEMENT CLADDING	NICHIHA	MAIN GRAY COLOR TUFFBLOCK "PEWTER"	COLOR: "PEWTER" FINISH: STANDARD DIMENSION: 17 7/8"H x 71 9/16"L x 5/8"TH TRIM: NICHIHA MTCK-01 METAL TRIM CORNER KEY 1 1/2" X 1/2" COLOR: CLEAR ANNODIZED	Scott Landi Account Order Manager: P: 678.296.9537 Email:dunkindonuts@nichiha.com			
R-CEM YSTEM	<u>PP-02</u>	FIBER-CEMENT CLADDING	NICHIHA	CHARCOAL FINISH TUFFBLOCK "STEEL" EPF644F	COLOR:"STEEL" SURFACE:STANDARD Dimension: 17 7/8"H x119 5/16"L x 5/8"TH TRIM: NICHIHA REPF644FM COLOR: TUFF BLOCK "STEEL" DIMENSION: 1'-6" F83X 3'-1/2" RETURNS	Matt Stephenson Project Manager C: 770-789-8228 Email:mstephenson@nichiha.com			
Шís	PP-03	NOT USED		WOOD FINISH	SEE FIBER CEMENT LAP SIDING FINISH PS-03				
R FIB	<u>PP-04</u>	FIBER-CEMENT CLADDING	NICHIHA	OFF WHITE FINISH ILLUMINATION SERIES- ED680-G09 AWP 1818 SMOOTH	COLOR: "ELDER WHITE" TEXTURE / SURFACE: DIMENSION: 17 7/8"H x 71 9/16"L x 5/8"TH TRIM: NICHIHA RED420-G09				
RIO	<u>PP-05</u>	NOT USED							
EXTE	PP-86	NOT USED							
l 🛈	PP-07	NOT USED							
	PP-68	NOT USED							

SCHEDULE UPDATED 2020/05/06 PER "PROTOTYPE UPDATES" DATED 2020/04/27

		<u> </u>		EXTERIOR METAL PAINTED		
	CODE	MATERIAL	MANUFACTURER	PRODUCT#	DESCRIPTION / REMARKS	VENDOR CONTACTS
	PC-01	PAINTED COATING	SHERWIN WILLIAMS	MAIN GRAY COLOR	SW 7019 "GAUNTLET GRAY"	PLACE ORDER WITH LOCAL SHERWIN WILLIAMS STORE
		PAINTED COATING	POWDER COAT	MAIN GRAY COLOR	SW 7019 "GAUNTLET GRAY"	FOR A STORE NEAR YOU CALL: 800-474-379 MARK T. WEINER NATIONAL ACCOUNT EXECUTIVE
		PAINTED COATING	MATTHEWS PAINT	CHARCOAL FINISH	COLOR: MP10269 DARK SLATE FINISH LVS SATIN V2.0	93 CHUR CH ST BARRINGTON RI 02806 M: 617-438-1408 O: 401-245-5176
	PC-02	PAINTED COATING	SHERWIN WILLIAMS	CHARCOAL FINISH	SW 7069 "IRON ORE"	EMAIL: MARKT.WEINER@SHERWIN.COM
		PAINTED COATING	POWDER COAT	CHARCOAL FINISH	SW 7069 "IRON ORE"	
NGS	PC-03	NOT USED				
COATINGS		NOT USED				
		PAINTED COATING	MATTHEWS PAINT	OFF WHITE FINISH	COLOR MATCH PMS COOL GREY 1C MAP ULTRA LOW V.O.C.	
PAINTED	PC-04	PAINTED COATING	SHERWIN WILLIAMS	OFF WHITE FINISH	SW 7063 "NEBULOUS WHITE"	
AIN		PAINTED COATING	POWDER COAT	OFF WHITE FINISH	SW 7063 "NEBULOUS WHITE"	
	PC-05	NOT USED				
META		NOT USED				
0 R	PC-06	NOT USED	N/A			
EXTERIOR		NOT USED	N/A			
Щ П	PC-07	PAINTED COATING	SHERWIN WILLIAMS	OFF WHITE FINISH	SW 7063 "NEBULOUS WHITE"	
		PAINTED COATING	POWDER COAT	OFF WHITE FINISH	SW 7063 "NEBULOUS WHITE"	
	PC-08	PAINTED COATING	SHERWIN WILLIAMS	CHARCOAL FINISH	SW 7069 "IRON ORE"	
		PAINTED COATING	POWDER COAT	CHARCOAL FINISH	SW 7069 "IRON ORE"	
	PC-09 -	PAINTED COATING	SHERWIN WILLIAMS	WALK-IN	SW 7064 "PASSIVE"	
		PAINTED COATING	POWDER COAT	WALK-IN	SW 7064 "PASSIVE"	
(O		PAINTED COATING	SHERWIN WILLIAMS	MID-TONE FINISH#2	SW 6255 "MORNING FOG"	
Ű Z	PC:10	PAINTED COATING	POWDER COAT	MID-TONE FINISH#2	SW 6255 "MORNING FOG"	
OATINGS		PAINTED COATING		LINEN WHITE	COLOR MATCH WILSONART PLAM "LINEN" MAP ULTRA LOW V.O.C.	
O		PAINTED COATING	POWDER COAT	LINEN WHITE	COLOR MATCH WILSONART PLAM "LINEN" MAP ULTRA LOW V.O.C.	
PAINTED		PAINTED COATING	MATTHEWS PAINT	DD PINK FINISH	COLORMATCH PMS 219 C COLOR: MP79206 R161426 FINISH: LVS SATIN V1.0 OVER MP55898 WHITE BASECOAT	
	PC-12	PAINTED COATING	SHERWIN WILLIAMS	DD PINK FINISH	COLOR MATCH PM S 219 C	
AL		PAINTED COATING	POWDER COAT	DD PINK FINISH	COLOR MATCH PMS 219 C	
METAL		PAINTED COATING	MATTHEWS PAINT	DD ORANGE FINISH	COLOR MATCH PMS 165C COLOR: MP797700 R161426 FINISH: LVS SATIN V1.0 OVER MP55898 WHITE	
EXTERIOR	PC-13	PAINTED COATING	SHERWIN WILLIAMS	DD ORANGE FINISH COLOR # 5059990	BASECOAT Blended At: Sherwin Williams Product Finishes, Lowell MA Product: LV3 - Genesis Low VOC Satin GT1039 Orange Toner 785.97g / .19gal GT1511 Low VOC Gloss Clear 529.21g / .12gal GT1043 Autumn Orange 194.04g / .05gal GT1011 Artic White 137.20g / .02gal GR1088	
		PAINTED COATING	POWDER COAT	DD ORANGE FINISH	COLOR MATCH PM \$ 165C	



AHARONIAN
& ASSOCIATES INC.
ARCHITECTS

310 George Washington Highway
Suite 100
Smithfield, Rhode Island
0 2 9 1 7

T 4 0 1 - 2 3 2 - 5 0 1 0
F 4 0 1 - 2 3 2 - 5 0 8 0

DISCLAIMER

WWW.ARCH-ENG.COM

OWNERSHIP AND USE OF DOCUMENTS, DRAWINGS AND SPECIFICATIONS ARE INSTRUMENTS OF PROFESSIONAL SERVICE AND SHALL REMAIN THE PROPERTY OF THE ARCHITECT. THESE DOCUMENTS ARE NOT TO BE USED, IN WHOLE OR IN PART, FOR ANY OTHER PROJECTS OR PURPOSES OR BY ANY OTHER PARTIES THAN THOSE PROPERLY AUTHORIZED BY CONTRACT WITHOUT THE EXPRESS WRITTEN AUTHORIZATION OF THE ARCHITECT.

EVISIONS \(\)		
NUMBER	REMARKS	DATE

FOR CONSTRUCTION

PROJECT TI



PC# 307396 IMAGE: NEXTGEN WARM PALETTE

531 ISLINGTON STREET PORTSMOUTH, NH 03801
Rockingham County

DRAWING TITLE

MASTER FINISH SCHEDULES

DATE	PROJ NO	
NOV 19, 2021		21057
DRAWN BY	CHECKED BY	
ZRA		AH
DRAWING NUMBER		

·

A7.2

SCHEDULE UPDATED 2020/05/06 PER "PROTOTYPE UPDATES" DATED 2020/04/27

	WOOD LAMINATE							
	CODE	MATERIAL	MANUFACTURER	PRODUCT#	DESCRIPTION / REMARKS	VENDOR CONTACTS		
D ATE	WD-01	WOOD LAMINATE			OPTIONAL UPGRADE FOR COOL PALETTE ONLY			
	000-02	NOT USED						
WO	Wpa-q3	NOT USED						

SCHEDULE UPDATED 2020/05/06 PER "PROTOTYPE UPDATES" DATED 2020/04/27

	INTERIOR WALL PAINT							
	CODE	MATERIAL	MANUFACTURER	PRODUCT#	DESCRIPTION / REMARKS	VENDOR CONTACTS		
F	PT-01 (C)	PAINT	SHERWIN WILLIAMS	LIGHT GREY SW 7671 "ON THE ROCKS"	SHEEN: "SATIN-/-EGGSHELL" - WALL / SOFFIT PAINT WHERE			
	PT-01 (W)	PAINT	SHERWIN WILLIAMS	SW 9088 "UTAUPEIA"	WALL / SOFFIT PAINT WHERE INDICATED	PLACE ORDER WITH LOCAL		
P A	PT-02 (C)	PAINT	SHERWIN WILLIAMS	CHARCOAL SW 7069 "IRON ORE"	SHEEN: FLAT FOR CEILING / SOFFIT; SEMIGLOSS FOR DOORS AND FRAMES	SHERWIN WILLIAMS STORE FOR A STORE NEAR YOU CALL: 800-474-3794		
R	PT-02 (W)	PAINT	SHERWIN WILLIAMS	SW 6005 "FOLKSTONE"	SHEEN: FLAT FOR CEILING / SOFFIT; SEMIGLOSS FOR DOORS AND FRAMES	MARK T. WEINER NATIONAL ACCOUNT EXECUTIVE		
	PT-03 (C)	PAINT	SHERWIN WILLIAMS	OFF WHITE SW 6252 "ICE CUBE"	SHEEN: FLAT FOR CEILING; SEMIGLOSS FOR DOORS AND FRAMES	93 CHURCH ST BARRINGTON RI 02806 M: 617-438-1408		
世	PT-03 (W)	PAINT	SHERWIN WILLIAMS	SW 9109 "NATURAL LINEN"	SHEEN: FLAT FOR CEILING; SEMIGLOSS FOR DOORS AND FRAMES	O: 401-245-5176 EMAIL: MARK.T.WEINER@SHERWIN.COM		
Ż	2∓-04	NOT USED						
_	<u>PT-05</u>	NOT USED						

SCHEDULE UPDATED 2020/05/06 PER "PROTOTYPE UPDATES" DATED 2020/04/21

				TRAFFIC STRIPING	PAINT	
	CODE	MATERIAL	MANUFACTURER	PRODUCT#	DESCRIPTION	VENDOR CONTACTS
Z	TP-01	PAINT	SHERWIN WILLIAMS	PRO PARK	"WHITE": B97WD2434	
PA	TP-02	PAINT	SHERWIN WILLIAMS	PRO PARK	"BLUE": B97LD2022	PLACE ORDER WITH LOCAL SHERWIN WILLIAMS STORE FOR A STORE NEAR YOU CALL: 800-474-3794
RIPING	<u>TP-03</u>	PAINT	SHERWIN WILLIAMS	PRO PARK	"YELLOW": B97YD2467	MARK T. WEINER NATIONAL ACCOUNT EXECUTIVE 93 CHURCH ST BARRINGTON RI 02806
ST	<u>TP-04</u>	PAINT	SHERWIN WILLIAMS	PRO PARK	"ORANGE": CUSTOM MIX B97YD2467 CCE*COLORANT 0Z 32 64 128 W1-WHITE - 6 1 R4-NEW RED 4 53 1 Y3-DEEP GOLD - 06 - 1	M: 617-438-1408 O: 401-245-5176 EMAIL: MARK.T.WEINER@SHERWIN.COM
AFFIC	<u>TP-05</u>	PAINT	SHERWIN WILLIAMS	PRO PARK	"PINK": CUSTOM MIX B97RD2012 CEE* COLORANT 0Z 32 64 128 W1-WHITE 6 L1-BLUE 6	
T.	1246	NOT USED				

SCHEDULE UPDATED 2020/05/06 PER "PROTOTYPE UPDATES" DATED 2020/04/27

			II.	NTERIOR FIBERGLASS REINF	ORCED PANEL	
	CODE	MATERIAL	MANUFACTURER	PRODUCT#	DESCRIPTION / REMARKS	VENDOR CONTACTS
ANEL	FRP-01	FIBERGLASS REINFORCED PANELS	CRANE COMPOSITES		BOH/KITCHEN AREAS NOT IN PUBLIC VIEW	CRANE - KEMLITE COMPOSITES VENDOR CONTACT: JEFF TOLLE P: 1-800-435-0080 OR 1-815-467-8600 OR 1-815-274-9125 (DIRECT) C: 330-260-7627 SALES@CRANECOMPOSITES.COM
SPA	FRP-01 ALT	FIBERGLASS REINFORCED PANELS	MARLITE	COLOR: P151 "LIGHT GRAY" TEXTURE: EMBOSSED (PEBBLE FINISH)	BOH/KITCHEN AREAS NOT IN PUBLIC VIEW	
RP AS	FRP:0%ALT	NOT USED				
F RGL/	FRP-03 (C)	FIBERGLASS REINFORCED PANELS	CRANE COMPOSITES	14' X X PARI # 113 I ICPS	COOL PALETTE - APPROVED FOR BACK LINE WALL IN NEW AND REMODEL RESTAURANTS.	CRANE - KEMLITE COMPOSITES VENDOR CONTACT: JEFF TOLLE P: 1-800-435-0080 OR 1-815-467-8600 OR
<u>B</u> E	FRP-03 (W)	FIBERGLASS REINFORCED PANELS	CRANE COMPOSITES	COLOR: 113DWP 4' X 8' PART # 113 DWP8 OR 4' X 10' PART # 113 DWP10	WARM PALETTE - APPROVED FOR BACK LINE WALL IN NEW AND REMODEL RESTAURANTS.	1-815-274-9125 (DIRECT) C: 330-260-7627 SALES@CRANECOMPOSITES.COM
ш	FRE-88-ALT	NOT USED				

SCHEDULE UPDATED 2020/05/06 PER "PROTOTYPE UPDATES" DATED 2020/04/27

				THIN BRICK		
	CODE	MATERIAL	MANUFACTURER	PRODUCT#	DESCRIPTION / REMARKS	VENDOR CONTACTS
	BR-01	NOT USED				
THIN	BR-02	THIN BRICK	ENDICOTT BRICK		ENDICOTT BRICK (CREATIVE MATERIALS PRODUCT) "MANGANESE IRON SPOT" 2.25X7.685 SMOOTH MAPEI ULTRAFLEX LFT #10 "BLACK" OR EIFS-06 GROUT: TYPE S MORTAR BLACK PIGMENT	CONTACT INFORMATION PHONE: 800.207.2967 EXT. 3865 (DUNK) FAX: 518-452-9153 EMAIL: DUNKINTILE@CREATIVEMATERIALSCORP.COM
	BR-63	NOT USED				

SCHEDULE UPDATED 2020/05/06 PER "PROTOTYPE UPDATES" DATED 2020/04/27

				METAL		
	CODE	MATERIAL	MANUFACTURER	PRODUCT#	DE SCRIPTION / REMARKS	VENDOR CONTACTS
TAL	MT-01	METAL		STAINLESS STEEL - #4 FINISH	FABRICATED ITEMS	
Ш ≥	DF402	NOT USED				

SCHEDULE UPDATED 2020/05/06 PER "PROTOTYPE UPDATES" DATED 2020/04/27

				ALTERNATE INTERIOR FL	NOR FLOOR FINISH			
	CODE	MA TERIAL	MANUFACTURER	PRODUCT#	DESCRIPTION / REMARKS	VENDOR CONTACTS		
ACOUSTICAL PANELS	AP-01	REVERB TILE	NEW ENGLAND SOUND PROOFING	TRADITIONAL SERIES	ACOUSTICAL CEILING TILE TO BE USED @ OPEN CEILING APPLICATION.	NEW ENGLAND SOUND PROOFING 40 NORFOLK AVENUE, EASTON, MA, 02375 PHONE: 781-710-1261		

SCHEDULE UPDATED 2020/05/06 PER "PROTOTYPE UPDATES" DATED 2020/04/27


				ALTERNATE INTERIOR FL	TE INTERIOR FLOOR FINISH				
	CODE	MATERIAL	MANUFACTURER	PRODUCT#	DESCRIPTION / REMARKS	VENDOR CONTACTS			
EPOXY FLOOR	EXP-01	EPOXY FLOOR	STONHARD EPOXY	STONSHIELD HRI MEDIUM TEXTURE COLOR: GLACIER	APPROVED FOR BEHIND POS FRONT LINE AND KITCHEN AREAS ONLY.	STONHARD EPOXY SCOTT GARSTKA 413-237-9267; sgarstka@stonhard.com			

SCHEDULE UPDATED 2020/05/06 PER "PROTOTYPE UPDATES" DATED 2020/04/21

				EXTERIOR WALL P	AINT	
	CODE	MATERIAL	MANUFACTURER	PRODUCT#	DESCRIPTION / REMARKS	VENDOR CONTACTS
	PTE-01	PAINT	SHERWIN WILLIAMS	MAIN GRAY COLOR	SW 7019 "GAUNTLET GRAY"	PLACE ORDER WITH LOCAL SHERWIN WILLIAMS STORE FOR A STORE NEAR YOU CALL: 800-474-3794
	<u>PTE-02</u>	PAINT	SHERWIN WILLIAMS	CHARCOAL FINISH	SW 7069 "IRON ORE"	MARK T. WEINER NATIONAL ACCOUNT EXECUTIVE
	PTE-03	PAINT	SHERWIN WILLIAMS	WOOD COLOR	SW 6121 "WHOLE WHEAT"	93 CHURCH ST BARRINGTON RI 02806 M: 617-438-1408
	<u>PTE-04</u>	PAINT	SHERWIN WILLIAMS	OFF WHITE FINISH	SW 7063 "NEBULOUS WHITE"	O: 401-245-5176 EMAIL: MARK.T.WEINER@SHERWIN.COM
	<u>PTE-05</u>	NOT USED				
유	P.778-406	NOT USED				
TERIO	PIRAQ	NOT USED				
EXT	P.778=08	NOT USED				
ш	PTE-09	PAINT	SHERWIN WILLIAMS OR FACTORY FINISH TO MATCH SW COLOR	WALK -IN BOX	SW 7064 "PASSIVE"	
	P778-410	PAINT	SHERWIN WILLIAMS	SECONDARY MID-TONE FINISH	SW 6255 "MORNING FOG"	
	<u>₽</u> 78841	NOT USED		LINEN WHITE	SEE SPEC FOR METAL PAINT PC-10	
	PTE-12	PAINT		DD PINK	COLOR MATCH PMS 219 C MAP ULTRA LOW V.O.C.	
	<u>PTE-13</u>	PAINT		DD ORANGE	COLOR MATCH PMS 165C MAP ULTRA LOW V.O.C.	
	<u>P</u> #E=14	NOT USED				

SCHEDULE UPDATED 2020/05/06 PER "PROTOTYPE UPDATES" DATED 2020/04/21

				EXTERIOR METAL	TRIM			
	CODE	MA TERIAL	MANUFACTURER	PRODUCT#	DESCRIPTION / REMARKS	VENDOR CONTACTS		
		METAL	TAMLYN					
	<u>TR-01</u>	METAL	HORACIO	EXTRUDED METAL CHANNEL USED AT TOWER ELEMENT	PINK ACCENT BAND SEE SF03 (PINK)	TAMLYN - XTREME TRIM IAN DANIELS 713-446-3075; idaniels@tamlyn.com		
		METAL	AGI			OR		
		METAL TAMLYN			HORACIO'S SHEET METAL MICHAEL TAVERES P: 508-985-9940; mike@horacios.com OR			
	TR-02	METAL	HORACIO	EXTRUDED METAL CHANNEL USED AT TOWER ELEMENT	OFF WHITE ACCENT BAND SEE SF04 (WHITE)	AGI RANDY KERR 800-877-3810 EXT. 3248; rkerr@agi.net		
		METAL	AGI					
_	18-03	NOT USED				TAMLYN - XTREME TRIM IAN DANIELS 713-446-3075; idaniels@tamlyn.com		
META 1	TR-04	METAL	TAMLYN	(XOCLP34) OUTSIDE CORNER TRIM. USED AT TOWER ELEMENT	TO MATCH FIBER CEMENT LAP SIDING PS-03			
~ ≦	TR-05	METAL	TAMLYN	(XS516) BOTTOM "STARTER" TRIM. USED AT TOWER ELEMENT	CLEAR ANODIZIED			
EXTERIO	TR-06	METAL	TAMLYN	(JMH34) VERTICAL TERMINATION TRIM-TYP. USED AT TOWER ELEMENT	FACTORY FINISH TO MATCH FIBER CEMENT LAP SIDING PS-03			
×	TR-07	METAL	TAMLYN	(JMH716) TOP TRIM USED AT TOWER ELEMENT	FACTORY FINISH TO MATCH FIBER CEMENT LAP SIDING PS-03			
ш	TR-08	METAL	JAMES HARDIE	JH SURROUND VERTICAL TRIM	FINISH: FACTORY CLEAR ANODIZED 16 GA TRIM AVAILABLE IN 8'-0" LENGTHS, USED WITH JAMES HARDIE REVEAL PANELS			
	TR-09	METAL	JAMES HARDIE	JH SURROUND HORIZONTAL TRIM	FINISH: FACTORY CLEAR ANODIZED 16 GA TRIM AVAILABLE IN 8'-0" LENGTHS, USED WITH JAMES HARDIE REVEAL PANELS			
	TR-10	METAL	JAMES HARDIE	JH SURROUND OUTSIDE CORNER TRIM	FINISH: FACTORY CLEAR ANODIZED 16 GA TRIM AVAILABLE IN 8'-0" LENGTHS, USED WITH JAMES HARDIE REVEAL PANELS	JEFF HARVEY 774-287-6278 JEFFERY.HARVEY@JAMESHARDIE.COM		
	TR-11	METAL	JAMES HARDIE	JH SURROUND J-CHANNEL TRIM	FINISH: FACTORY CLEAR ANODIZED 16 GA TRIM AVAILABLE IN 8'-0" LENGTHS, USED WITH JAMES HARDIE REVEAL PANELS. NOTE: CAN BE USED VERTICALLY & HORIZONTALLY @ PENETRATION OR TRANSITION W/ OTHER MATERIALS			
	IR42	NOT USED						



AHARONIAN & ASSOCIATES INC. ARCHITECTS

310 George Washington Highway
Suite 100
Smithfield, Rhode Island
0 2 9 1 7

T 4 0 1 - 2 3 2 - 5 0 1 0
F 4 0 1 - 2 3 2 - 5 0 8 0

WWW.ARCH-ENG.COM

DISCLAIMER

OWNERSHIP AND USE OF DOCUMENTS, DRAWINGS AND SPECIFICATIONS ARE INSTRUMENTS OF PROFESSIONAL SERVICE AND SHALL REMAIN THE PROPERTY OF THE ARCHITECT. THESE DOCUMENTS ARE NOT TO BE USED, IN WHOLE OR IN PART, FOR ANY OTHER PROJECTS OR PURPOSES OR BY ANY OTHER PARTIES THAN THOSE PROPERLY AUTHORIZED BY CONTRACT WITHOUT THE EXPRESS WRITTEN AUTHORIZATION OF THE ARCHITECT.

REVISIONS		1
\triangle		
NUMBER	REMARKS	DATE

FOR CONSTRUCTION

PROJECT TITLE



531 ISLINGTON STREET PORTSMOUTH, NH 03801

Rockingham County
DRAWING TITLE

MASTER FINISH SCHEDULES

DATE	PROJ NO	
NOV 19, 2021		21057
DRAWN BY	CHECKED BY	
ZRA		AH

DRAWING NUMBER

A7.3

CONTRACTOR TO IDENTIFY ONESELF AS WORKING WITH DUNKIN' BRANDS WHEN ORDERING FROM NATIONAL ACCOUNTS.

ACOUSTICAL CEILING TILES & GRIDS

(ALL REGIONS)
ARMSTRONG WORLD INDUSTRIES
VENDOR CONTACT: MAUREEN CONE
P: 703-389-2701
E: MMCONE@ARMSTRONGCEILINGS.COM
WWW.ARMSTRONG.COM/CEILINGS

ACOUSTICAL PANELS

NEW ENGLAND SOUND PROOFING
P: 781-710-1261
MMM.NEWENGLANDSOUNDPROOFING.COM

ALLEN INDUSTRIES

VENDOR CONTACT: KEITH WHITLEY

P: 919-410-1234

E: KEITH.WHITLEY@ALLENINDUSTRIES.COM

WWW.ALLENINDUSTRIES.COM

ATM SERVICES
CARDTRONICS
VENDOR CONTACT: TOM SPOONER
P: 888-890-0600 X 14240
E: TSPOONER@CARDTRONICS.COM
MWM.CARDTRONICS.COM

JARRETT SERVICES
VENDOR CONTECT: ERIC JOHNSTONE
P: I-800-935-0107 X 204
E: SALES@JARRETTFORCASH.COM
WWW.JARRETTFORCASH.COM

AMNING FABRICS AND VINYL:
ARLON:
VENDOR CONTACT: KEN HUGGINS

P: 714-985-6310
E: KHUGGINS@ARLON.COM
WWW.ARLON.COM
BOLLARD COVERS

VENDOR CONTACT:
1-800-731-1722
DENNIS KNITTEL

PHONE: (313)551-2275
DKNITTEL@IDEALSHIELD.COM

BINDU ABRAHAM
PHONE: (313)551-2283
BABRAHAM@IDEALSHIELD.COM

COKE COOLERS

MMM.IDEALSHIELD.COM

COKE
VENDOR CONTACT: CARISSA BRUCE
P: (800) 531-2238 EXT. 3716
E: CABRUCE@COCA-COLA.COM

COMING SOON BANNERS

LSM NOW

P: 1-855-576-6669

E: LSMNOM@WELDMEDIA.COM

WWW.LSMNOW.NET/LOGIN.ASPX

DRIVE THRU HEADSETS

3M

VENDOR CONTACT: BILL MUENKEL
P: 952-484-4875
E: WEMUENKEL@MMM.COM
WWW.3M.COM/FOODSERVICE

HME
VENDOR CONTACT: PATRICK KELLY
C: 858-535-6042
E: PKELLY@HME.COM
WWW.HME.COM
DRIVE THRU TIMERS

ACRELEC SCOTT MARENTAY P: 412-680-3909

HME
VENDOR CONTACT: PATRICK KELLY
C: 858-535-6042
E: PKELLY@HME.COM
WWW.HME.COM

DRIVE THRU MENU BOARDS

VENDOR CONTACT: ANA DOMINGUEZ
P: 414-529-7107
E: ADOMINGUEZ@EVERBRITE.COM
MWW.EVERBRITE.COM

VENDOR CONTACT: ELIOT COHEN
C: 201-528-2122
E: ECOHEN@VGS-INC.COM
MWW.VGS-INC.COM

HILTON DISPLAYS
VENDOR CONTACT: PRESTON SMITH
P: 865-320-6663
E: PRESTONSMITH@HILTONDISPLAYS.COM
WWW.HILTONDISPLAYS.COM

PERSONA SIGNS
VENDOR CONTACT: SUSAN KOELZER
P: 605-882-2244 X 390
E: SKOELZER@PERSONASIGNS.COM
WWW.PERSONASIGNS.COM

DRIVE THRU WINDOWS
SALES: READY@READY-ACCESS.COM

READY ACCESS
VENDOR CONTACT: KELLY MCGOLDRICK
P: 630-876-7766 EXT. II3
E: KELLY@READY-ACCESS.COM
MWM.READY-ACCESS.COM

QUIKSERV
INSIDE SALES DEPT./ORDER ENTRY
SALES@QUIKSERV.COM
BRANDI LAIRD
JESSICA WILLIAMS
OR
BRANDI LAIRD

PHONE: 713-849-5882

TECHNICAL & PARTS SUPPORT BRIAN COBLE

NATIONAL ACCOUNTS MANAGER WADE ARNOLD 11441 BRITTMORE PARK DRIVE HOUSTON, TX 77041 PHONE: 713-849-5882 FAX: 713-849-5708 DRIVE THRU STENCIL

DGS RETAIL
VENDOR CONTACT: KAREN MCCUE
E: KARENMCCUE@DGSRETAIL.COM
P: 508-337-2990
F: 508-337-5040
WWW.DGSRETAIL.COM

PAVEMENT STENCIL COMPANY
P: 800-250-5547
E: STENCILS@PAVEMENTSTENCIL.COM
WWW.PAVEMENTSTENCIL.COM

ELECTRICAL CONTROLS & SWITCHGEAR
VILLA LIGHTING
VENDOR CONTACT: DEANNA MCCLANAHAN
P: I-800-325-0963
E: DEANNA.MCCLANAHAN@VILLALIGHTING.COM

SPECIALTY LIGHTING GROUP

VENDOR CONTACT: ANUSH KAZARIAN \$ LORRAINE

GARIGLIANO

P: 508-922-0786
P: 860-767-0110 X 252
E: ANUSH.KAZARIAN@SSLIGHTING.COM
OR DUNKIN@SSLIGHTING.COM
WWW.SSLIGHTING.COM

EPOXY FLOORING STONHARD VENDOR CONTACT: SCO

MMM.DRYVIT.COM

MMM.VILLALIGHTING.COM

VENDOR CONTACT: SCOTT GARSTKA
C: 4|3-237-9267
P: 800-854-03|0 OFFICE X-5|58
F: 856-32|-75|0
E: SGARSTKA@STONHARD.COM
MWW.STONHARD.COM

EXTERIOR INSULATED FIBERGLASS SYSTEMS (EIFS)
DRYVIT SYSTEMS
ROBERT DAZAL
C: 734-276-0404
EMAIL: BOB.DAZAL@DRYVIT.COM

EXTRUDED METAL CHANNEL @ EXTERIOR

VENDOR CONTACT: RANDY KERR
P: 800-877-3810 EXT.3248
E: RKERR@AGI.NET

MMM.AGI.NET

HORACIO'S SHEET METAL
VENDOR CONTACT: MICHAEL TAVARES
P: 508-985-9940
F: 508-985-9965
E: MIKE@HORACIOS.COM

MMM.HORACIOS.COM

TAMLYN - XTREME TRIM

VENDOR CONTACT: IAN DANIELS
P: 713-446-3075
E: IDANIELS@TAMLYN.COM

FCB PANELS

<u>MMM.TAMLYN.COM</u>

NICHIHA
SCOTT LANDI
ACCOUNT ORDER MANAGER
P: 678.296.9537
E: DUNKINDONUTS@NICHIHA.COM

MATT STEPHENSON

NATIONAL COMMERCIAL ACCOUNTS MANAGER

P: 770.805.9466

E: MSTEPHENSON@NICHIHA.COM

FCB SIDING JAMES HARDIE JEFF HARVEY

P: 774-287-6278 EMAIL: JEFFERY.HARVEY@JAMESHARDIE.COM

MOODTONE
PAUL ADOLPHE
P: 800.663.9844 XII24
EMAIL: PAUL@MOODTONE.COM

FIBERGLASS REINFORCED PANELS (F.R.P.)
MARLITE

VENDOR CONTACT: JAMIE MCEDWARD
P: 800-317-1221 OR 603-924-9128
F: 330-343-4668
C: 330-260-7627
E: JMCEDWARD@MARLITE.COM
WWW.MARLITE.COM

CRANE - KEMLITE COMPOSITES
VENDOR CONTACT: JEFF TOLLE
P: 1-800-435-0080 OR 1-815-467-8600 OR
1-815-274-9125 (DIRECT)
C: 330-260-7627
E: SALES@CRANECOMPOSITES.COM
WWW.CRANECOMPOSITES.COM

HVAC ROOFTOP UNITS TRANE

VENDOR CONTACT: JONATHAN RALYS
P: 781-305-1335
F: 781-938-8912
E: JONATHAN.RALYS@TRANE.COM
WWW.TRANE.COM

CELL PHONE: 315-726-2255

CARRIER CORPORATION

MWW.CARRIER.COM

ORDER MANAGER: CAROL VAVONESE

OFFICE PHONE: 315-432-3254

EMAIL: °CAROL.J.VAVONESE@CARRIER.UTC.COM

EMAIL: °STRATEGICACCOUNTS2@CARRIER.UTC.COM

ACCOUNT GENERAL MANAGER: PAUL WITZ

CELL PHONE: 315-317-2481

EMAIL: °PAUL.WITZ@CARRIER.UTC.COM

SERVICE CONTACT: DEREK BIRDSALL

EMAIL: °DEREK.BIRDSALL@CARRIER.UTC.COM BUSINESS MANAGER: ROB ROHDE OFFICE PHONE: 315-432-3377 EMAIL: °SCOTT.GILLISPIE@CARRIER.UTC.COM RHEEM MANUFACTURING COMP.

WWW.RHEEM.COM

VENDOR CONTACT: LUKE BABEY

P: 904-271-1126

E: LUKE.BABEY@RHEEM.COM

IN STORE MUSIC
FRANCHISEES TO SOURCE LOCALLY
INTERIOR MENU BOARDS

(STATIC)
VGS
VENDOR CONTACT: ELIOT COHEN
C: 201-528-2122
E: ECOHEN@VGS-INC.COM
MMM.VGS-INC.COM

(DIGITAL)
TEXAS DIGITAL
P: 877.504.4887 OPTION 2
E: DUNKIN.TDS@NCR.COM

KITCHEN HOODS/EXHAUST SYSTEMS
CAPTIVE-AIRE SYSTEMS
DAVID CRITTENDEN
P: 813-435-3388

P: 813-435-3388 E: REG62@CAPTIVEAIRE.COM WWW.CAPTIVEAIR.COM

KITCHEN SWING DOOR

ELIASON CORPORATION

VENDOR CONTACT: JOE DUSENBERY

P: (800) 828-3655

F: (800) 828-3755

E: DOORS@ELIASONCORP.COM

LAMINATES

FORMICA
FOR LOCAL DISTRIBUTOR CALL
KAREN KENNEY
866-573-3512
E: K.KENNEY@FORMICA.COM
REP: JEAN MARIE REMICK
O: (781) 235-4165

C: (617) 217-8146 JEANMARIE.BISSON@FORMICA.COM <u>WWW.FORMICA.COM</u>

WILSONART
FOR ORDERS CALL
800-433-3222 FOR A LOCAL DISTRIBUTOR.
REPRESENTATIVE: AMY MORGENMECK
P: 917.951.6524
E: MORGENA@WILSONART.COM°

LIGHTING FIXTURES: INTERIOR & EXTERIOR

VILLA LIGHTING

VENDOR CONTACT: DEANNA MCCLANAHAN

P: 1-800-325-0963

E: DEANNA.MCCLANAHAN@VILLALIGHTING.COM

MMM.VILLALIGHTING.COM

SPECIALTY LIGHTING GROUP
VENDOR CONTACT: ANUSH KAZARIAN & LORRAINE
GARIGLIANO
P: 508-922-0786
P: 860-767-0110 X 252

P: 860-767-0110 X 252
E: ANUSH.KAZARIAN@SSLIGHTING.COM
OR DUNKIN@SSLIGHTING.COM
WWW.SSLIGHTING.COM

MILLWORK/EQUIPMENT CONSOLIDATOR
QUALSERV
VENDOR CONTACT: HEATH HAYDON
P: 479-420-0298
E: HHAYDON@QUALSERVCORP.COM
MWW.QUALSERVCORP.COM

HOCKENBERGS
VENDOR CONTACT: TOM NEMMERS
P: 913-526-9816
E: TOMN@HOCKENBERGS.COM
WWW.HOCKENBERGS.COM

CONCEPT SERVICES
VENDOR CONTACT: CHRIS PARNELL
P: 512-343-3100

E: CPARNELL@CONCEPTSERV.COM

MILLWORK FABRICATOR

HOMELAND BUILDERS
VENDOR CONTACT: BRIAN RIBEIRO
P: 508-677-0401 X 221
E: BRIANR@HOMELANDBUILDERS.COM
WMW.HOMELANDBUILDERS.COM

HORACIO'S SHEET METAL
VENDOR CONTACT: MICHAEL TAVARES
P: 508-985-9940
F: 508-985-9965
E: MIKE@HORACIOS.COM

<u>MMM.HORACIOS.COM</u>

<u>NEXTGEN "D" DOOR HANDLES:</u> TRIMCO

VENDOR CONTACT: P: 323.262.4191 X 2 E: CSR@TRIMCOHARDWARE.COM

OLD STYLE "D" DOOR HANDLES:
MICHAEL HEALY DESIGNS
VENDOR CONTACT: NATASHA DURAND
P: 1-800-995-0988
E: CUSTOMERSERVICE@MICHAELHEALY.COM

OUTSIDE FURNITURE: (LIGHT WEIGHT)
KEY OFFICE INTERIORS
ACCOUNT MANAGER: DOUGLAS BUMSTEAD
P: 857-991-1376
F: 617-439-0322

E: DUNKINORDERS@KEYOFFICEINTERIORS.COM

UMBRELLAS: EAST *CO*AST UBRELLAS VENDOR CONTACT: NICOLE MASON
P: 910-462-2500 X 1223
E: UMBRELLAS@EASTCOASTUMBRELLA.COM

TUUCI
VENDOR CONTACT: TAMMY LENHAM
P: 305-637-6881
E: TLENHAM@TUUCI.COM

FLORIDA SEATING
VENDOR CONTACT: ERROL ROSARIO
P: 727-540-9802
E: ERROL@FLORIDASEATING.COM

HJC (RAILING)
VENDOR CONTACT: DAVID LIGHTFOOT
P: 479-366-0642
E: DAVID. LIGHTFOOT@HJCINC.COM

PAINT
SHERWIN WILLIAMS
MARK T. WEINER
NATIONAL ACCOUNT EXECUTIVE
93 CHURCH STREET
BARRINGTON, RI 02806
P: 800-474-3794
O: 781-245-5176
M: 617-438-1408

P&G CLEANING AND SANITATION PROGRAM

P&G CLEANING AND SANITATION PROG PROCTOR & GAMBLE VENDOR CONTACT: CARLA EVANS P: 513-983-9599 E: EQCINCINNATI, IM@PG.COM WWW.PG.COM

EMAIL: JAMES.COOLEY@SHERWIN.COM

PIVOTING CANOPY AT DRIVE-THRU

SPEAKER & CLEARANCE BAR

UNI-STRUCTURES, INC.

VENDOR CONTACT: DANA MCDOUGAL

C: 678.974.1773

E: D.MCDOUGAL@UNISTRUCTURES.COM

DT/ ENTRANCE CANOPY & ORANGE BAND HORACIO'S SHEET METAL VENDOR CONTACT: MICHAEL TAVARES

P: 508-985-9940 F: 508-985-9965 E: MIKE@HORACIOS.COM <u>WWW.HORACIOS.COM</u>

MMM.UNISTRUCTURES.COM

ALTERNATE:
UNI-STRUCTURES, INC.
VENDOR CONTACT: DANA MCDOUGAL
C: 678.974.1773
E: D.MCDOUGAL@UNISTRUCTURES.COM
WWW.UNISTRUCTURES.COM

POS (BR)
PAR
VENDOR CONTACT: AMY GILLETTE

P: 1-800-448-6505 X 6479
E: AMYGILLETTE@PARTECH.COM
WWW.PARTECH.COM

POS (DD AND DD/BR)

RADIANT
VENDOR CONTACT: NANY COOPER
P: 770-299-6881
E: NANCY.COOPER@NCR.COM
RADIANTORDERS.HSR@NCR.COM

PRICE CONFIRMATION DISPLAY/SCANNERS
RADIANT
VENDOR CONTACT: NANY COOPER
P: 770-299-6881
E: NANCY.COOPER@NCR.COM
RADIANTORDERS.HSR@NCR.COM

RESTROOM FIXTURES AND ACCESSORIES
NEWTON DISTRIBUTORS
VENDOR CONTACT: PEDRO GRULLON
P: 877-837-7745

E: PEDRO@NEWTONDISTRIBUTING.COM
WWW.NEWTONDISTRIBUTING.COM

TOILET ROOM FIXTURES
RESTROOM REMODELS

I5 HAMMATT ST.
PO BOX 34
IPSWICH, MA 01938
PHONE: 617-500-2554
FAX: 617-845-0350
WWW.RESTROOMREMODELS.COM
SALES@RESTROOMREMODELS.COM

ROOFING:

DURO-LAST ROOFING

DBI REP : PAULA TOSTI

VENDOR CONTACT: JIM SCHRIBER
P: 800-248-0280 X 2257
E: JSCHRIBER@DURO-LAST.COM OR:
CORPORATEACCOUNTS@DURO-LAST.COM

SALES AREA, SERVICE/PREP. AREA FLOOR & WALL TILES

DAL TILE

VENDOR CONTACT: PAULA TOSTI

VENDOR CONTACT: PAULA TOSTI
P: 978-835-7793
E: PAULA.TOSTI.@DALTILE.COM

MWW.DALETILEPRODUCTS.COM

ALL INQUIRIES MUST MENTION THE NATIONAL ACCOUNT

WITH DUNKIN BRANDS

PHONE: 877-556-5728

EMAIL:NATIONAL.ACCOUNTS@DALTILE.COM

CREATIVE MATERIALS
CONTACT INFORMATION
P: 800.207.2967 EXT. 3865 (DUNK)
F: 518-452-9153
EMAIL: DUNKINTILE@CREATIVEMATERIALSCORP.COM

MMM.CREATIVEMATERIALSCORP.COM

COMCAST

DBI_COMCAST_ORDERING@COMCAST.NET

OR

ROSE VAZQUEZ

P: 508-314-7545
ROSE_VAZQUEZ@COMCAST.COM

SIGN MANUFACTURER

VENDOR CONTACT: KEITH WHITLEY

ALLEN INDUSTRIES

P: 919-410-1234

P: 207-477-2956

SECURITY PCI COMPLIANCE/ WIFI

E: KEITH.MHITLEY@ALLENINDUSTRIES.COM

MMM.ALLENINDUSTRIES.COM

DASCO

VENDOR CONTACT: SCOTT STANTON

E: SCOTT@DASCOSIGNS.COM

<u> MWW.DASCO-SIGNS.COM</u>

EVERBRITE
VENDOR CONTACT: ANA DOMINGUEZ
P: 414-529-7107
E: ADOMINGUEZ@EVERBRITE.COM

WWW.EVERBRITE.COM

HILTON DISPLAYS

VENDOR CONTACT: JIM PRENTICE

P: 865-347-2912

E: JIMPRENTICE@HILTONDISPLAYS.COM

WWW.HILTONDISPLAYS.COM

VIEMPOINT
VENDOR CONTACT: JEFF KMASS
P: (508)-393-8200
E: JEFF@VIEMPOINTSIGNS.COM
MMM.VIEMPOINTSIGNS.COM

POYANT SIGNS
VENDOR CONTACT: JASON FREDETTE
P: 508-207-1274
E: JFREDETTE@POYANTSIGNS.COM
WWW.POYANTSIGNS.COM

SUPERIOR SIGNS
VENDOR CONTACT: PATTI SKOGLUND
P: 562-256-3158
E: PATTIA@SUPERIORSIGNS.COM

PERSONA SIGNS
VENDOR CONTACT: SUSAN KOELZER
P: 605-882-2244 X 390
E: SKOELZER@PERSONASIGNS.COM

MMM.PERSONASIGNS.COM

STORE GRAPHICS

DGS RETAIL

VENDOR CONTACT: KAREN MCCUE

E: KARENMCCUE@DGSRETAIL.COM

P: 508-337-2990

F: 508-337-5040

MWW.DGSRETAIL.COM

STORE SURVEILLANCE

SECURITY SOURCE/MARCH SYSTEMS
VENDOR CONTACT: SHAWNA REEVES
P: 800-323-7612 X 109
E: SREEVES@SECURITYSOURCE.COM/

MWW.SECURITYCOURCE.COM

SOLAR SHADES
PHIFER
P: 205-345-2120

MMM.PHIFER.COM

E: INFO@PHIFER.COM

SECURITYSOURCEORDERS

@SECURITYSOURCE.COM

ROLL-A-SHADE
VENDOR CONTACT: RIC BERG
P: 952-245-5077 X II3
E: RIC@ROLLASHADE.COM
WWW.RIC@ROLLASHADE.COM

TANKLESS HOT WATER HEATERS
RINNAI
RINNAI AMERICA CORPORATION

PEACHTREE CITY, GA 30269 P: 866-383-0707 TECHNICAL SUPPORT:

103 INTERNATIONAL DRIVE

DESK: 1-888-746-6247

NATIONAL SALES MANAGER - CORPORATE ACCOUNTS WALLY RICHARDSON
DESK: 800-621-9419
CELL: 678-848-1240

EMAIL: WRICHARDSON@RINNAI.US

THUNDER GROUP

ORDER CONTACT INFORMATION:

THUNDER GROUP, INC.

EMAIL: DUNKINSALES@THUNDERGROUP.COM P: 626-935-1605 780 SOUTH NOGALES STREET CITY OF INDUSTRY, CA 91748

THIN BRICK

MALK-IN BOX

P: 715-386-2323

P: 508-320-3939

CREATIVE MATERIALS CORPORATION

DOUG SALATINO

P: 518-281-8264

EMAIL: DSALATINO@CREATIVEMATERIALSCORP.COM

E: DAVID@VIOLAGROUP.COM

MMM.NORLAKE.COM

KOLPAK

VENDOR CONTACT: PHIL LETVINCHUK

VENDOR CONTACT: DAVID VIOLA

E: PHILL@HATCHJENNINGS.COM WWW.KOLPAK.COM

THERMAL RITE

VENDOR CONTACT: BECKY MURPHY

P: 763-543-0136

E: BECKY.MURPHY@THERMALRITE.COM

APA GRAPHICS
VENDOR CONTACT: MO KIM
P: (404) 355-1355 X 206
F: (404) 355-1359
E: DUNKINORDERS@APACOLORGRAPHICS.COM
WWW.APACOLORGRAPHICS.COM

WALL COVERING (VINYL):

MMM.THERMALRITE.COM

MALL COVERINGS:

DL COUCH
KAITLYN FEASTER- ACCOUNT MANAGER
P: 800.433.0790
E: DUNKINORDERS@DLCOUCH.COM
WWW.DLCOUCH.COM

MOLF GORDON

FAX ORDER FORM TO :718.706.5912

OR

ALFREDO.ORTIZ@WOLFGORDON.COM

WWW.MOLFGORDON.COM

WALL PROTECTION:
IMPACT SPECIALTIES
FOR ASSISTANCE, PLEASE CONTACT CUSTOMER
SERVICE AT
PHONE: 888-424-6287
WWW.IMPACTSPECIALTIES.COM

MATER QUALITY REQUIREMENTS:

MATER BOOSTER SYSTEM

MULTIPLEX FDSER

VENDOR CONTACT: JENNY FORD

P: 812-748-3333

E: JENNIFER.FORD@MTMFS.COM

MMW.MULTIPLEXBEVERAGE.COM

WATER QUALITY:
WATER FILTRATION SYSTEM
3M FILTRATION

ORDERS & WATER TEST KITS
AWS DISTRIBUTING, INC.
JENNIFER BARAN
PHONE: 800-333-2866 (CUNO)
FAX: 630-836-1793
3MFILTERORDERS@SBCGLOBAL.NET
3M SALES NATIONAL ACCOUNT REP:

DAVID RADLIFF

SENIOR ACCOUNT EXECUTIVE
PHONE: 518-281-7754
DPRADLIFF@MMM.COM

3M FIELD OPERATIONS
FRED ABBOTT
PHONE: 508 272 6983

FHABBOTT@MMM.COM

WWW.SOLUTIONS.3M.COM/WPS/PORTAL/

3M/EN_US/3M-PURIFICATION-INC/3MPI-US/

WATER FILTRATION SYSTEM

PENTAIR (EVERPURE)

ORDERS & WATER TEST KITS
1800-842-6193

DUNKINH2OKIT@PENTAIR.COM

JOHN HINER
STRATEGIC ACCOUNT MANAGER
PENTAIR FILTRATION SOLUTIONS
PENTAIR WATER QUALITY SYSTEMS
P: 201-417-5564
E: JOHN.HINER@PENTAIR.COM

AHARONIAN & ASSOCIATES INC. ARCHITECTS

310 George Washington Highway
Suite 100
Smithfield, Rhode Island
0 2 9 1 7

T 4 0 1 - 2 3 2 - 5 0 1 0
F 4 0 1 - 2 3 2 - 5 0 8 0

WWW.ARCH-ENG.COM

DISCLAIMER

OWNERSHIP AND USE OF DOCUMENTS, DRAWINGS AND SPECIFICATIONS ARE INSTRUMENTS OF PROFESSIONAL SERVICE AND SHALL REMAIN THE PROPERTY OF THE ARCHITECT. THESE DOCUMENTS ARE NOT TO BE USED, IN WHOLE OR IN PART, FOR ANY OTHER PROJECTS OR PURPOSES OR BY ANY OTHER PARTIES THAN THOSE PROPERLY AUTHORIZED BY CONTRACT WITHOUT THE EXPRESS WRITTEN AUTHORIZATION OF THE ARCHITECT.

REVISIONS

NUMBER REMARKS DATE

FOR CONSTRUCTION



PALETTE

531 ISLINGTON STREET PORTSMOUTH, NH 0380' Rockingham County

DRAWING TITLE

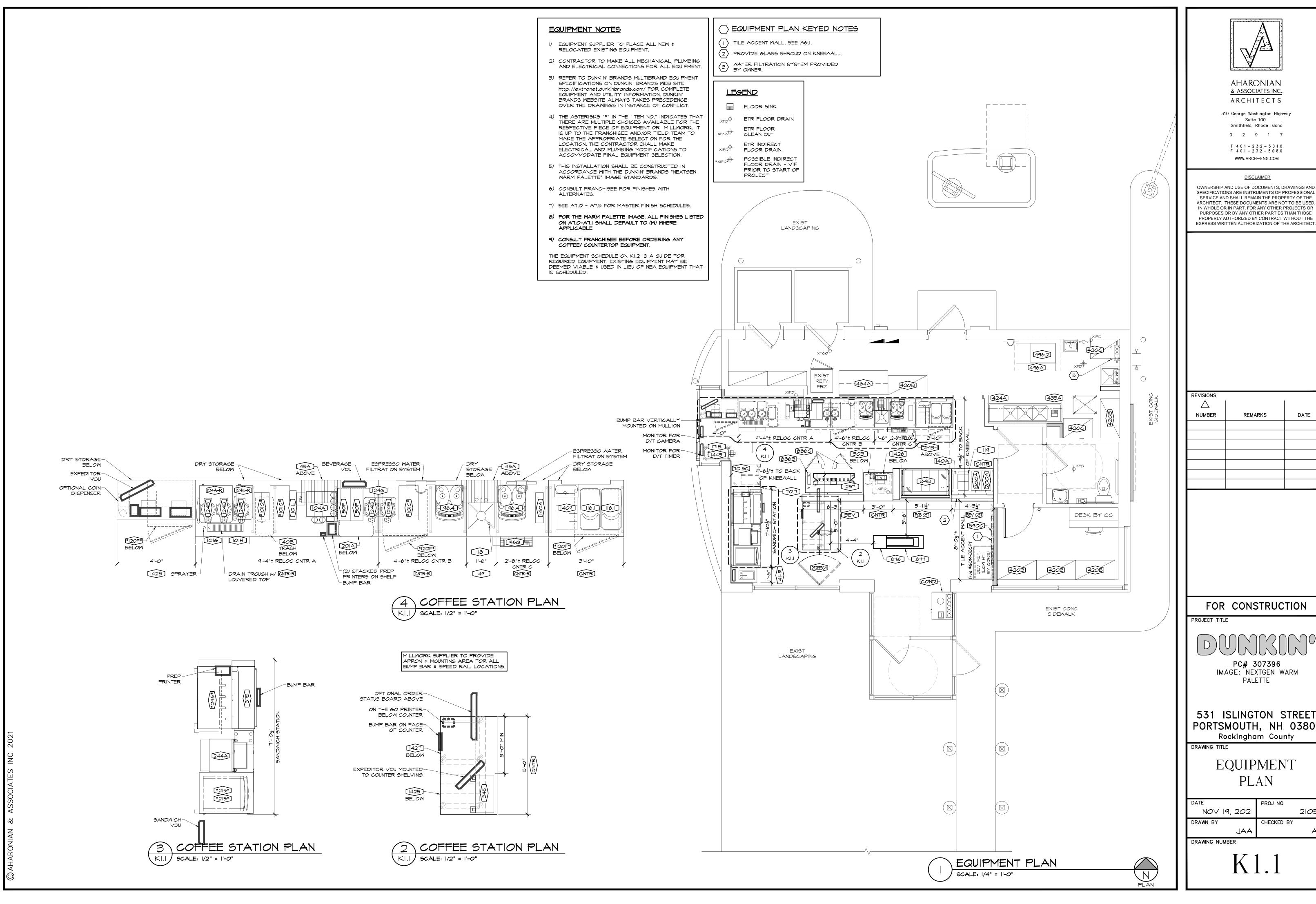
DRAWING NUMBER


NATIONAL ACCTS

DATE	PROJ NO	
NOV 19, 2021		21057
DRAWN BY	CHECKED BY	
ZRA		AH

A7.4

©AHARONIAN & ASSOCIATES INC 202





310 George Washington Highway

0 2 9 1 7 T 4 0 1 - 2 3 2 - 5 0 1 0 F 4 0 1 - 2 3 2 - 5 0 8 0

OWNERSHIP AND USE OF DOCUMENTS, DRAWINGS AND SPECIFICATIONS ARE INSTRUMENTS OF PROFESSIONAL SERVICE AND SHALL REMAIN THE PROPERTY OF THE ARCHITECT. THESE DOCUMENTS ARE NOT TO BE USED, IN WHOLE OR IN PART, FOR ANY OTHER PROJECTS OR PURPOSES OR BY ANY OTHER PARTIES THAN THOSE PROPERLY AUTHORIZED BY CONTRACT WITHOUT THE

DATE

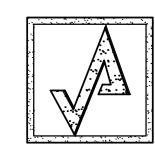
FOR CONSTRUCTION

531 ISLINGTON STREET PORTSMOUTH, NH 03801

> **EQUIPMENT** PLAN

PROJ NO 2105 CHECKED BY

\bigcirc :	EQUI	PMENT SCHEDULE				ELE	CTR	ICAL			
TEM NO	I	DESCRIPTION	MANUFACTURER	MODEL NO	REMARKS	VOLTS	LOAD	СВ	CORD	RECEPT	REMARKS
BEV		TAPS STATION MILLWORK	MILLWORK SUPPLIER			VOLIS	AMPS	CD	PLUG	RECEPT	REMARKS
BEV CST		BEVERAGE STATION MILLMORK	MILLWORK SUPPLIER		SEE PLAN FOR DIMENSIONS - FINISH TO MATCH IMAGE						
NTR	4	CUSTOM STAINLESS STEEL COUNTERS - SEE PLAN FOR DIMS	MILLWORK SUPPLIER								
NTR-R	3	RELOCATED EXISTING STAINLESS STEEL COUNTERS - SEE PLAN FOR DIMS			RELOCATED EXISTING						
COND		NEXTGEN CONDIMENT / TRASH UNIT	MILLWORK SUPPLIER	DWG #COND	39" CONDIMENT STATION - FINISH TO MATCH IMAGE						
DMB-I	4	DIGITAL MENU BOARDS	SAMSUNG	PM49H	49" LED MENU BOARD	**	**	**			**VERIFY ALL ELECT REQTS W/ MAN
-СВ СЅТ		FRONT CASE BAKERY	MILLWORK SUPPLIER		TO ACCOMMODATE (I) 4 TIER x 5 WIDE FRONT LINE						
	<u> </u>			07.4	BAKERY CASE						
10B 11-R		TRASH RECEPTACLE EXISTING HAND SINK W/ SPLASH GUARDS	RUBBERMAID	354	REINSTALLED / RELOCATED EXISTING HAND SINK						
-5A	<u> </u>	WALL MOUNT DRAIN SHELF	WETRO	14241142	REINSTALLED / RELOCATED EXISTING HAND SINK						
9		18"W X 34"D DUMP SINK W/ 12" SPLASH GUARDS	METRO UNIVERSAL	1424NK3 DD-186BT34-001							
		· ·									
OB OF	<u> </u>	TRASH RECEPTACLE FOUR SECTION VERTICAL WIRE RACK CUP ORGANIZER	RUBBERMAID DISPENSE-RITE	TBD WR-CT-4							
		<u> </u>									
0.5C		BAKERY DISPLAY RACK (12 BASKETS)	VULCAN	1015021-0000164		120\		20A/IP	YES	5-15R	
D.7	<u> </u>	REMOVABLE TISSUE BAG AND BOX HOLDER	VULCAN	1014178 DD4T5WTRLY		**	**	**	**	**	
4B		4TIER × 5MIDE FRONT LINE BAKERY CASE									**VERIFY ALL ELECT REQTS W/ MANU
».4	2	COFFEE ART TOUCH ESPRESSO MACHINE		040381-00022EUS		208\	30A	30A/2P	YES	L6-30R	
Q IOC I	 	ESPRESSO SPEED RAIL	MIREFAB	WF 33801 320-FP-7		<u> </u>		1			
1010-1	0		AC DISPENSING			120	3.0	15A/IP	YES	5-I5R	
c* 101C-2		DAIRY DISPENSER	TAYLOR	CO05		115∨	2.2	15A/IP	YES	5-15R	
1010-3	2			SKECDI2-V3-I-KEI		120\	1.8	I5A/IP	YES	5-15R	
NG	<u> </u>	20" SPEED RAIL FOR LIDS	MICROWIRE	AD-HLDR-2							
NΗ	 	13" SUGAR/TEA BAG/ STIRRER HOLDER	MICROWIRE	AD-SH-I				 			
NL NL		MULTI-SMEETENER DISPENSER		AC2-GP-5		120\		I5A/IP		5-15R	
a* O Q-2			CURTIS	DHG-10-020		VIF	VIF	VIF	VIF	VIF	VERIFY ELEC REQTS W/ MANUF
1010-3	<u> </u>	MULTI HOPPER COFFEE GRINDER	BUNN-O-MATIC	35600.0041		120\	11.0	I5A/IP	YES	5-15R	
94A		PUMP / SMIRL STATION	WIREFAB	WF35522							
5.l	2	MAGNABLEND BLENDER / ISLAND OASIS		SB2412-WDD		115∨	10	15A	YES	5-15R	
3		SINK MOUNT RINSE-O-MATIC	VITA-MIX	1442							
1		HOT CHOCOLATE MACHINE	BUNN	38600.0057		120/208	20	20A/IP	YES	L14-20P	
120F-1				406-CA-DHR	RIGHT HAND HINGE	115∨	7.0	20A/IP	YES	5-15R	
F* 120F-2				406-CA-DHL	LEFT HAND HINGE	115∨	7.0	20A/IP	YES	5-15R	
120F-3	0	27"W X 301/2"D UNDERCOUNTER REFRIGERATOR W/ CASTERS	VICTORY	UR-27-SST-AD	DOOR CAN BE RE-HINGED IN FIELD	115∨	5.6	20A/IP	YES	5-15R	
24A-R		RELOC EXISTING TWIN SH BREWER			RELOCATED EXISTING	VIF	VIF	VIF	VIF	VIF	VERIFY ELEC REQTS W/ MANUF
24B	5	1.5 GAL SH SERVER	BUNN-O-MATIC	27850.0209							
4E-R	<u> </u>	RELOC EXISTING SINGLE SH BREWER			RELOCATED EXISTING	VIF	VIF	VIF	VIF	VIF	VERIFY ELEC REQTS W/ MANUF
146	<u> </u>	TMIN SH STAND M/ MIFI	BUNN-0-MATIC	27875.0201		120∨	1.8	15A/IP	YES	5-15R	
OA	2	DOME LID DISPENSER	DISPENSE RITE	MR-4							
В		DRIVE-THRU STAGING MAT	TRYAD	2.1		<u> </u>					
00A	2	ICED COFFEE BREWER IC3-DD	BUNN-0-MATIC	IC3-DBC 45100.0000		120/208	19.5	30A/2P	YES	L14-30R	
PΙΑ		ICE CADDY	CAMBRO	ICS100L157		<u> </u>					
215	2	CONVECTION OVEN	TURBOCHEF BULLET OVEN	ENC-9600-640-30EM		208/240	30.0	30A/2P	YES	6-30R	
261		CONVECTION OVEN	ACP XPRESSCHEF OVEN	MXP22TLT		208/240	27.4	30A/2P	YES	6-30R	
14A	<u> </u>	DOUBLE LANE TOASTER	HATCO	ITQ-1750-2C-DD		208/240		1004/00	V=c	6-30R	
246A-I		SINGLE SIDED HOT HOLDING UNIT	1 4 4 5	· —		200/270		30A/2P	YES	0 -30K	
246A-2			CARTER-HOFFMAN	MZ3435-DD		1204	15.0	30A/2P 20A/IP	-	5-20R	
57	<u> </u>	SINGLE SIDED HOT HOLDING UNIT		MZ3435-DD DHB3PT-33DD		+ +	15.0	+	YES		
<u> </u>	<u> </u>					120		20A/IP	YES YES	5-20R	VERIFY ALL ELEC REQ'TS W/ MANUF.
	1	SINGLE SIDED HOT HOLDING UNIT	PRINCE CASTLE	DHB3PT-33DD		120V 208/240		20A/IP	YES YES	5-20R 6-15R	VERIFY ALL ELEC REQ'TS W/ MANUF.
12EESCH	1	SINGLE SIDED HOT HOLDING UNIT 8-TAP BEVERAGE DISPENSING SYSTEM	PRINCE CASTLE MICROMATIC SENNECA / ELIASON	DHB3PT-33DD MMDD8TAPVI		120V 208/240		20A/IP	YES YES	5-20R 6-15R	VERIFY ALL ELEC REQ'TS W/ MANUF.
2EESCH 5	1	SINGLE SIDED HOT HOLDING UNIT 8-TAP BEVERAGE DISPENSING SYSTEM HAND OFF SWING GATE OMO 25" SHELVING UNIT	PRINCE CASTLE MICROMATIC SENNECA / ELIASON WIREFAB INC.	DHB3PT-33DD MMDD8TAPVI SCPCF-(LH/RH)38DD6	STATION A - PURCHASE ALL PANS & ACCESSORIES AS REQ'D	120V 208/240		20A/IP	YES YES	5-20R 6-15R	VERIFY ALL ELEC REQ'TS W/ MANUF. VERIFY ALL ELEC REQ'TS W/ MANUF
2EESCH 5	1	SINGLE SIDED HOT HOLDING UNIT 8-TAP BEVERAGE DISPENSING SYSTEM HAND OFF SWING GATE OMO 25" SHELVING UNIT	PRINCE CASTLE MICROMATIC SENNECA / ELIASON	DHB3PT-33DD MMDD8TAPVI SCPCF-(LH/RH)38DD6	STATION A - PURCHASE ALL PANS & ACCESSORIES AS REQ'D STATION B - PURCHASE ALL PANS & ACCESSORIES AS REQ'D	20V 208/240 5V	6.5	20A/IP	YES YES	5-20R 6-15R 5-15R	
2EESCH -5	1	SINGLE SIDED HOT HOLDING UNIT 8-TAP BEVERAGE DISPENSING SYSTEM HAND OFF SWING GATE OMO 25" SHELVING UNIT	PRINCE CASTLE MICROMATIC SENNECA / ELIASON WIREFAB INC.	DHB3PT-33DD MMDD8TAPVI SCPCF-(LH/RH)38DD6		20V 208/240 5V	6.5	20A/IP	YES YES	5-20R 6-15R 5-15R 5-15R	VERIFY ALL ELEC REQ'TS W/ MANUF
2EESCH :5		SINGLE SIDED HOT HOLDING UNIT 8-TAP BEVERAGE DISPENSING SYSTEM HAND OFF SWING GATE OMO 25" SHELVING UNIT DD APOD 94" STATION HYBRID	PRINCE CASTLE MICROMATIC SENNECA / ELIASON WIREFAB INC. DUKE	DHB3PT-33DD MMDD8TAPVI SCPCF-(LH/RH)38DD6 WF37038 2448BR 2436BR	STATION B - PURCHASE ALL PANS & ACCESSORIES AS REQ'D	20V 208/240 5V	6.5	20A/IP	YES YES	5-20R 6-15R 5-15R 5-15R	VERIFY ALL ELEC REQ'TS W/ MANUF
2EESCH 5 5 5 2OB		SINGLE SIDED HOT HOLDING UNIT 8-TAP BEVERAGE DISPENSING SYSTEM HAND OFF SWING GATE OMO 25" SHELVING UNIT DD APOD 94" STATION HYBRID 24" X 48" SHELVING	PRINCE CASTLE MICROMATIC SENNECA / ELIASON WIREFAB INC. DUKE METRO	DHB3PT-33DD MMDD8TAPVI SCPCF-(LH/RH)38DD6 WF37038 2448BR	STATION B - PURCHASE ALL PANS & ACCESSORIES AS REQ'D ORDER 5 SHELVES PER UNIT	20V 208/240 5V	6.5	20A/IP	YES YES	5-20R 6-15R 5-15R 5-15R	VERIFY ALL ELEC REQ'TS W/ MANUF
2EESCH 5 5 20B 20C 24A		SINGLE SIDED HOT HOLDING UNIT 8-TAP BEVERAGE DISPENSING SYSTEM HAND OFF SWING GATE OMO 25" SHELVING UNIT DD APOD 94" STATION HYBRID 24" X 48" SHELVING 24" X 36" SHELVING	PRINCE CASTLE MICROMATIC SENNECA / ELIASON WIREFAB INC. DUKE METRO METRO	DHB3PT-33DD MMDD8TAPVI SCPCF-(LH/RH)38DD6 WF37038 2448BR 2436BR DD-3NI8I8I42DI85/	STATION B - PURCHASE ALL PANS & ACCESSORIES AS REQ'D ORDER 5 SHELVES PER UNIT ORDER 5 SHELVES PER UNIT	20V 208/240 5V	6.5	20A/IP	YES YES	5-20R 6-15R 5-15R 5-15R	VERIFY ALL ELEC REQ'TS W MANUF
12EESCH 15 15 20B 20C 24A 35A		SINGLE SIDED HOT HOLDING UNIT 8-TAP BEVERAGE DISPENSING SYSTEM HAND OFF SWING GATE OMO 25" SHELVING UNIT DD APOD 94" STATION HYBRID 24" X 48" SHELVING 24" X 36" SHELVING THREE COMPARTMENT SINK	PRINCE CASTLE MICROMATIC SENNECA / ELIASON WIREFAB INC. DUKE METRO METRO UNIVERSAL	DHB3PT-33DD MMDD8TAPVI SCPCF-(LH/RH)38DD6 WF37038 2448BR 2448BR 2436BR DD-3NI8I8I42DI85/ TSB-I33-B/TSB-I56	STATION B - PURCHASE ALL PANS & ACCESSORIES AS REQ'D ORDER 5 SHELVES PER UNIT ORDER 5 SHELVES PER UNIT	20V 208/240 5V	6.5	20A/IP	YES YES	5-20R 6-15R 5-15R 5-15R	VERIFY ALL ELEC REQ'TS W/ MANUF VERIFY ALL ELEC REQ'TS W/ MANUF
2EESCH 5 5 2OB 2OC 24A 35A		SINGLE SIDED HOT HOLDING UNIT 8-TAP BEVERAGE DISPENSING SYSTEM HAND OFF SWING GATE OMO 25" SHELVING UNIT DD APOD 94" STATION HYBRID 24" X 48" SHELVING 24" X 36" SHELVING THREE COMPARTMENT SINK 90" SINK TRAX SHELVING WORKSTATION	PRINCE CASTLE MICROMATIC SENNECA / ELIASON WIREFAB INC. DUKE METRO METRO UNIVERSAL 195	DHB3PT-33DD MMDD8TAPVI SCPCF-(LH/RH)38DD6 WF37038 2448BR 2436BR DD-3NI8I8I42DI8S/ TSB-I33-B/TSB-I56 WSTI435E	STATION B - PURCHASE ALL PANS & ACCESSORIES AS REQ'D ORDER 5 SHELVES PER UNIT ORDER 5 SHELVES PER UNIT	20V 208/240 15V 15 15	6.5 10.4 3.9	20A/IP I5A/IP I5A/IP	YES YES YES	5-20R 6-15R 5-15R 5-15R 5-15R	VERIFY ALL ELEC REQ'TS W/ MANUF VERIFY ALL ELEC REQ'TS W/ MANUF
2EESCH 5 5 2OB 2OC 24A 35A 44A		SINGLE SIDED HOT HOLDING UNIT 8-TAP BEVERAGE DISPENSING SYSTEM HAND OFF SWING GATE OMO 25" SHELVING UNIT DD APOD 94" STATION HYBRID 24" X 48" SHELVING 24" X 36" SHELVING THREE COMPARTMENT SINK 90" SINK TRAX SHELVING WORKSTATION 60"x30" SS WORKTABLE W/ BACKSPLASH \$ OVERSHELF	PRINCE CASTLE MICROMATIC SENNECA / ELIASON WIREFAB INC. DUKE METRO METRO UNIVERSAL ISS UNIVERSAL	DHB3PT-33DD MMDD8TAPVI SCPCF-(LH/RH)38DD6 WF37038 2448BR 2436BR DD-3NI8I8I42DI85/ TSB-I33-B/TSB-I56 WSTI435E DD-5SLSB30-0SCI2	STATION B - PURCHASE ALL PANS & ACCESSORIES AS REQ'D ORDER 5 SHELVES PER UNIT ORDER 5 SHELVES PER UNIT	20V 20b/240 15V 15 120 **	6.5 10.4 3.9	20A/IP I5A/IP I5A/IP	YES YES YES	5-20R 6-15R 5-15R 5-15R 5-15R	VERIFY ALL ELEC REQ'TS W MANUF VERIFY ALL ELEC REQ'TS W MANUF **VERIFY ALL ELECT REQTS W MAN
2EESCH 5 5 2OB 2OC 24A 35A 44A 16.2		SINGLE SIDED HOT HOLDING UNIT 8-TAP BEVERAGE DISPENSING SYSTEM HAND OFF SWING GATE OMO 25" SHELVING UNIT DD APOD 94" STATION HYBRID 24" X 48" SHELVING 24" X 36" SHELVING THREE COMPARTMENT SINK 90" SINK TRAX SHELVING WORKSTATION 60"x30" SS WORKTABLE W/ BACKSPLASH \$ OVERSHELF ICE MACHINE 1298LB/24HR CAPACITY	PRINCE CASTLE MICROMATIC SENNECA / ELIASON WIREFAB INC. DUKE METRO METRO UNIVERSAL ISS UNIVERSAL HOSHIZAKI AMERICA	DHB3PT-33DD MMDD8TAPVI SCPCF-(LH/RH)38DD6 WF37038 2448BR 2446BR 2436BR DD-3NI8I8I42DI8S/ TSB-I33-B/TSB-I56 WSTI435E DD-5SLSB30-05CI2 KMI30ISAH3	STATION B - PURCHASE ALL PANS & ACCESSORIES AS REQ'D ORDER 5 SHELVES PER UNIT ORDER 5 SHELVES PER UNIT	20V 20b/240 15V 15 120 **	6.5 10.4 3.9	20A/IP I5A/IP I5A/IP	YES YES YES	5-20R 6-15R 5-15R 5-15R 5-15R	VERIFY ALL ELEC REQ'TS W MANUF VERIFY ALL ELEC REQ'TS W MANUF **VERIFY ALL ELECT REQTS W MAN
2EESCH 5 5 5 2OB 2OC 24A 35A 34A 46.2		SINGLE SIDED HOT HOLDING UNIT 8-TAP BEVERAGE DISPENSING SYSTEM HAND OFF SWING GATE OMO 25" SHELVING UNIT DD APOD 94" STATION HYBRID 24" X 48" SHELVING 24" X 36" SHELVING THREE COMPARTMENT SINK 90" SINK TRAX SHELVING WORKSTATION 60"x30" SS WORKTABLE W/ BACKSPLASH & OVERSHELF ICE MACHINE 1298LB/24HR CAPACITY ICE BIN 550 LB CAPACITY	PRINCE CASTLE MICROMATIC SENNECA / ELIASON WIREFAB INC. DUKE METRO METRO UNIVERSAL ISS UNIVERSAL HOSHIZAKI AMERICA HOSHIZAKI AMERICA SPECTAS	DHB3PT-33DD MMDD8TAPVI SCPCF-(LH/RH)38DD6 WF37038 2448BR 2448BR 2436BR DD-3NI8I8I42DI85/ TSB-I33-B/TSB-I56 WSTI435E DD-5SLSB30-0SCI2 KMI30ISAH3 B-700SF	STATION B - PURCHASE ALL PANS & ACCESSORIES AS REQ'D ORDER 5 SHELVES PER UNIT ORDER 5 SHELVES PER UNIT	20V 20b/240 15V 15 120 **	6.5 10.4 3.9	20A/IP I5A/IP I5A/IP	YES YES YES	5-20R 6-15R 5-15R 5-15R 5-15R	VERIFY ALL ELEC REQ'TS W MANUF VERIFY ALL ELEC REQ'TS W MANUF **VERIFY ALL ELECT REQTS W MAN
2EESCH 5 5 2OB 2OC 24A 35A 44A 16.2 16A 16		SINGLE SIDED HOT HOLDING UNIT 8-TAP BEVERAGE DISPENSING SYSTEM HAND OFF SWING GATE OMO 25" SHELVING UNIT DD APOD 94" STATION HYBRID 24" X 48" SHELVING 24" X 36" SHELVING THREE COMPARTMENT SINK 90" SINK TRAX SHELVING WORKSTATION 60"x30" SS WORKTABLE W/ BACKSPLASH & OVERSHELF ICE MACHINE 1298LB/24HR CAPACITY ICE BIN 550 LB CAPACITY SQUARE MERCHANDISER	PRINCE CASTLE MICROMATIC SENNECA / ELIASON WIREFAB INC. DUKE METRO METRO UNIVERSAL ISS UNIVERSAL HOSHIZAKI AMERICA HOSHIZAKI AMERICA SPECTAS	DHB3PT-33DD MMDD8TAPVI SCPCF-(LH/RH)38DD6 WF37038 2448BR 2436BR DD-3NI8I8I42DI85/ T5B-I33-B/T5B-I56 WSTI435E DD-5SL5B30-05CI2 KMI30ISAH3 B-7009F I9I2-369	STATION B - PURCHASE ALL PANS & ACCESSORIES AS REQ'D ORDER 5 SHELVES PER UNIT ORDER 5 SHELVES PER UNIT	20V 20b/240 15V 15 120 **	6.5 10.4 3.9	20A/IP I5A/IP I5A/IP	YES YES YES	5-20R 6-15R 5-15R 5-15R 5-15R	VERIFY ALL ELEC REQ'TS W/ MANUF VERIFY ALL ELEC REQ'TS W/ MANUF **VERIFY ALL ELECT REQTS W/ MAN
12EESCH 15 15 20B 20C 24A 35A 36A 16.2 16A 17		SINGLE SIDED HOT HOLDING UNIT 8-TAP BEVERAGE DISPENSING SYSTEM HAND OFF SWING GATE OMO 25" SHELVING UNIT DD APOD 94" STATION HYBRID 24" X 48" SHELVING 24" X 36" SHELVING THREE COMPARTMENT SINK 90" SINK TRAX SHELVING WORKSTATION 60"x30" SS WORKTABLE W/ BACKSPLASH & OVERSHELF ICE MACHINE 1298LB/24HR CAPACITY ICE BIN 550 LB CAPACITY SQUARE MERCHANDISER WATERFALL MERCHANDISER	PRINCE CASTLE MICROMATIC SENNECA / ELIASON WIREFAB INC. DUKE METRO METRO UNIVERSAL ISS UNIVERSAL HOSHIZAKI AMERICA HOSHIZAKI AMERICA SPECTAS SPECTAS	DHB3PT-33DD MMDD8TAPVI SCPCF-(LH/RH)38DD6 WF37038 2448BR 2436BR DD-3NI8I8I42DI85/ T5B-I33-B/T5B-I56 WSTI435E DD-5SLSB30-05CI2 KMI30ISAH3 B-700SF I9I2-369 2002-043	STATION B - PURCHASE ALL PANS & ACCESSORIES AS REQ'D ORDER 5 SHELVES PER UNIT ORDER 5 SHELVES PER UNIT	20V 20b/240 15V 15 120 **	6.5 10.4 3.9	20A/IP I5A/IP I5A/IP	YES YES YES	5-20R 6-15R 5-15R 5-15R 5-15R	VERIFY ALL ELEC REQ'TS W/ MANUF VERIFY ALL ELEC REQ'TS W/ MANUF **VERIFY ALL ELECT REQTS W/ MAN
12EESCH 15 15 20B 20C 24A 35A 364A 16.2 16A 17		SINGLE SIDED HOT HOLDING UNIT 8-TAP BEVERAGE DISPENSING SYSTEM HAND OFF SWING GATE OMO 25" SHELVING UNIT DD APOD 94" STATION HYBRID 24" X 48" SHELVING 24" X 36" SHELVING THREE COMPARTMENT SINK 90" SINK TRAX SHELVING WORKSTATION 60"X30" SS WORKTABLE W/ BACKSPLASH & OVERSHELF ICE MACHINE 1298LB/24HR CAPACITY ICE BIN 550 LB CAPACITY SQUARE MERCHANDISER MATERFALL MERCHANDISER MIXER CUP STATION	PRINCE CASTLE MICROMATIC SENNECA / ELIASON WIREFAB INC. DUKE METRO METRO UNIVERSAL ISS UNIVERSAL HOSHIZAKI AMERICA HOSHIZAKI AMERICA SPECTAS SPECTAS WIREFAB	DHB3PT-33DD MMDD8TAPVI SCPCF-(LH/RH)38DD6 WF37038 2448BR 2448BR 2436BR DD-3NI8I8I42DI8S/ TSB-I33-B/TSB-I56 WSTI435E DD-5SLSB30-0SCI2 KMI30ISAH3 B-700SF I9I2-369 2002-043 WF35897	STATION B - PURCHASE ALL PANS & ACCESSORIES AS REQ'D ORDER 5 SHELVES PER UNIT ORDER 5 SHELVES PER UNIT	20V 20b/240 15V 15 120 **	6.5 10.4 3.9	20A/IP I5A/IP I5A/IP	YES YES YES	5-20R 6-15R 5-15R 5-15R 5-15R	VERIFY ALL ELEC REQ'TS W/ MANUF VERIFY ALL ELEC REQ'TS W/ MANUF **VERIFY ALL ELECT REQTS W/ MAN
12EESCH 15 15 20B 20C 24A 35A 64A 16.2 16A 17 36B 36C		SINGLE SIDED HOT HOLDING UNIT 8-TAP BEVERAGE DISPENSING SYSTEM HAND OFF SWING GATE OMO 25" SHELVING UNIT DD APOD 94" STATION HYBRID 24" X 48" SHELVING 24" X 36" SHELVING THREE COMPARTMENT SINK 90" SINK TRAX SHELVING WORKSTATION 60"X30" SS WORKTABLE W/ BACKSPLASH & OVERSHELF ICE MACHINE 1298LB/24HR CAPACITY ICE BIN 550 LB CAPACITY SQUARE MERCHANDISER MATERFALL MERCHANDISER MIXER CUP STATION LARGE LID RACK	PRINCE CASTLE MICROMATIC SENNECA / ELIASON WIREFAB INC. DUKE METRO METRO UNIVERSAL 195 UNIVERSAL HOSHIZAKI AMERICA HOSHIZAKI AMERICA SPECTAS SPECTAS WIREFAB WIREFAB	DHB3PT-33DD MMDD8TAPVI SCPCF-(LH/RH)38DD6 WF37038 2448BR 2448BR 2436BR DD-3NI8I8I42DI85/ TSB-I33-B/TSB-I56 WSTI435E DD-5SLSB30-0SCI2 KMI30ISAH3 B-700SF I912-369 2002-043 WF35897 WF35873	STATION B - PURCHASE ALL PANS & ACCESSORIES AS REQ'D ORDER 5 SHELVES PER UNIT ORDER 5 SHELVES PER UNIT SEE PLUMBING DWGS FOR ACCESSORIES	20V 20b/240 15V 15 120 **	6.5 10.4 3.9	20A/IP I5A/IP I5A/IP	YES YES YES	5-20R 6-15R 5-15R 5-15R 5-15R	VERIFY ALL ELEC REQ'TS W/ MANUF VERIFY ALL ELEC REQ'TS W/ MANUF **VERIFY ALL ELECT REQTS W/ MAN
92EESCH 45 75 20B 20C 24A 35A 64A 96.2 96A 77 86B 86C 90C		SINGLE SIDED HOT HOLDING UNIT 8-TAP BEVERAGE DISPENSING SYSTEM HAND OFF SWING GATE OMO 25" SHELVING UNIT DD APOD 94" STATION HYBRID 24" X 48" SHELVING 24" X 36" SHELVING THREE COMPARTMENT SINK 90" SINK TRAX SHELVING WORKSTATION 60"x30" SS WORKTABLE W/ BACKSPLASH & OVERSHELF ICE MACHINE 1298LB/24HR CAPACITY ICE BIN 550 LB CAPACITY SQUARE MERCHANDISER MATERFALL MERCHANDISER MIXER CUP STATION LARGE LID RACK "LOCATION RUNS ON DUNKIN" 60"W	PRINCE CASTLE MICROMATIC SENNECA / ELIASON WIREFAB INC. DUKE METRO METRO UNIVERSAL ISS UNIVERSAL HOSHIZAKI AMERICA HOSHIZAKI AMERICA SPECTAS SPECTAS WIREFAB WIREFAB DGS RETAIL LANE PRINTING	DHB3PT-33DD MMDD8TAPVI SCPCF-(LH/RH)38DD6 WF37038 2448BR 2436BR DD-3NI8I8I42DI85/ TSB-I33-B/TSB-I56 WSTI435E DD-5SLSB30-0SCI2 KMI30ISAH3 B-700SF I912-369 2002-043 WF35897 WF35873 DD-NG-7N	STATION B - PURCHASE ALL PANS & ACCESSORIES AS REQ'D ORDER 5 SHELVES PER UNIT ORDER 5 SHELVES PER UNIT SEE PLUMBING DWGS FOR ACCESSORIES	20V 20b/240 15V 15 120 **	6.5 10.4 3.9	20A/IP I5A/IP I5A/IP	YES YES YES	5-20R 6-15R 5-15R 5-15R 5-15R	VERIFY ALL ELEC REQ'TS W/ MANUF VERIFY ALL ELEC REQ'TS W/ MANUF **VERIFY ALL ELECT REQTS W/ MANUF
12EESCH 45 15 20B 20C 24A 35A 64A 96.2 96A 17 86B 86C 90C 17 109		SINGLE SIDED HOT HOLDING UNIT 8-TAP BEVERAGE DISPENSING SYSTEM HAND OFF SWING GATE OMO 25" SHELVING UNIT DD APOD 94" STATION HYBRID 24" X 48" SHELVING 24" X 36" SHELVING THREE COMPARTMENT SINK 90" SINK TRAX SHELVING WORKSTATION 60"X30" SS WORKTABLE W/ BACKSPLASH & OVERSHELF ICE MACHINE 1298LB/24HR CAPACITY ICE BIN 550 LB CAPACITY SQUARE MERCHANDISER WATERFALL MERCHANDISER MIXER CUP STATION LARGE LID RACK "LOCATION RUNS ON DUNKIN" 60"W ALL IMAGE KIT #I - D/T (17 PIECES)	PRINCE CASTLE MICROMATIC SENNECA / ELIASON WIREFAB INC. DUKE METRO METRO UNIVERSAL ISS UNIVERSAL HOSHIZAKI AMERICA HOSHIZAKI AMERICA SPECTAS SPECTAS WIREFAB WIREFAB DGS RETAIL LANE PRINTING	DHB3PT-33DD MMDD8TAPVI SCPCF-(LH/RH)38DD6 WF37038 2448BR 2436BR DD-3NI8I8I42DI85/ T5B-I33-B/T5B-I56 WSTI435E DD-5SLSB30-0SCI2 KMI30ISAH3 B-700SF I9I2-369 2002-043 WF35897 WF35873 DD-NG-7N DD-0I70	STATION B - PURCHASE ALL PANS & ACCESSORIES AS REQ'D ORDER 5 SHELVES PER UNIT ORDER 5 SHELVES PER UNIT SEE PLUMBING DWGS FOR ACCESSORIES	20V 20b/240 15V 15 120 **	6.5 10.4 3.9	20A/IP I5A/IP I5A/IP	YES YES YES	5-20R 6-15R 5-15R 5-15R 5-15R	VERIFY ALL ELEC REQ'TS W/ MANUF VERIFY ALL ELEC REQ'TS W/ MANUF **VERIFY ALL ELECT REQTS W/ MANUF
92EESCH 45 75 20B 20C 24A 35A 64A 96.2 96A 76 77 86B 86C 90C		SINGLE SIDED HOT HOLDING UNIT 8-TAP BEVERAGE DISPENSING SYSTEM HAND OFF SWING GATE OMO 25" SHELVING UNIT DD APOD 94" STATION HYBRID 24" X 48" SHELVING 24" X 36" SHELVING THREE COMPARTMENT SINK 90" SINK TRAX SHELVING WORKSTATION 60"x30" SS WORKTABLE W/ BACKSPLASH & OVERSHELF ICE MACHINE 1298LB/24HR CAPACITY ICE BIN 550 LB CAPACITY SQUARE MERCHANDISER WATERFALL MERCHANDISER MIXER CUP STATION LARGE LID RACK "LOCATION RUNS ON DUNKIN" 60"W ALL IMAGE KIT #I - D/T (17 PIECES) PUMP & POWDER RACK	PRINCE CASTLE MICROMATIC SENNECA / ELIASON WIREFAB INC. DUKE METRO METRO UNIVERSAL ISS UNIVERSAL HOSHIZAKI AMERICA HOSHIZAKI AMERICA SPECTAS SPECTAS WIREFAB WIREFAB DGS RETAIL LANE PRINTING WIREFAB METRO	DHB3PT-33DD MMDD8TAPVI SCPCF-(LH/RH)38DD6 WF37038 2448BR 2436BR DD-3NI8I8I42DI8S/ TSB-I33-B/TSB-I56 WSTI435E DD-5SLSB30-05CI2 KMI30ISAH3 B-700SF I9I2-369 2002-043 WF35897 WF35873 DD-NG-7N DD-0I70 WF36260	STATION B - PURCHASE ALL PANS & ACCESSORIES AS REQ'D ORDER 5 SHELVES PER UNIT ORDER 5 SHELVES PER UNIT SEE PLUMBING DWGS FOR ACCESSORIES	20V 20b/240 15V 15 120 **	6.5 10.4 3.9	20A/IP I5A/IP I5A/IP	YES YES YES	5-20R 6-15R 5-15R 5-15R 5-15R	VERIFY ALL ELEC REQ'TS W/ MANUF VERIFY ALL ELEC REQ'TS W/ MANUF **VERIFY ALL ELECT REQTS W/ MAN
92EESCH 45 75 72OB 22OC 24A 135A 196A 196A 196A 196A 196A 196A 196A 196		SINGLE SIDED HOT HOLDING UNIT 8-TAP BEVERAGE DISPENSING SYSTEM HAND OFF SWING GATE OMO 25" SHELVING UNIT DD APOD 94" STATION HYBRID 24" X 48" SHELVING 24" X 36" SHELVING THREE COMPARTMENT SINK 90" SINK TRAX SHELVING WORKSTATION 60"X30" SS WORKTABLE W/ BACKSPLASH & OVERSHELF ICE MACHINE 1298LB/24HR CAPACITY ICE BIN 550 LB CAPACITY SQUARE MERCHANDISER MIXER CUP STATION LARGE LID RACK "LOCATION RUNS ON DUNKIN" 60"W ALL IMAGE KIT #I - D/T (IT PIECES) PUMP & POMDER RACK 48" D/T CASH CART	PRINCE CASTLE MICROMATIC SENNECA / ELIASON WIREFAB INC. DUKE METRO METRO UNIVERSAL ISS UNIVERSAL HOSHIZAKI AMERICA HOSHIZAKI AMERICA SPECTAS SPECTAS WIREFAB WIREFAB DGS RETAIL LANE PRINTING WIREFAB METRO	DHB3PT-33DD MMDD8TAPVI SCPCF-(LH/RH)38DD6 WF37038 2448BR 2436BR DD-3NI8I8I42DI85/ TSB-I33-B/TSB-I56 WSTI435E DD-5SLSB30-0SCI2 KMI30ISAH3 B-700SF I912-369 2002-043 WF35897 WF35873 DD-NG-7N DD-0I70 WF36260 DD2448CS	STATION B - PURCHASE ALL PANS & ACCESSORIES AS REQ'D ORDER 5 SHELVES PER UNIT ORDER 5 SHELVES PER UNIT SEE PLUMBING DWGS FOR ACCESSORIES	20V 20b/240 15V 15 120 **	6.5 10.4 3.9	20A/IP I5A/IP I5A/IP	YES YES YES	5-20R 6-15R 5-15R 5-15R 5-15R	VERIFY ALL ELEC REQ'TS W/ MANUF VERIFY ALL ELEC REQ'TS W/ MANUF **VERIFY ALL ELECT REQTS W/ MANUF
257 292EESCH 345 375 420B 420C 424A 435A 464A 496.2 496A 376 377 286B 386C 390C 117 409 423 425 426 427		SINGLE SIDED HOT HOLDING UNIT 8-TAP BEVERAGE DISPENSING SYSTEM HAND OFF SWING GATE OMO 25" SHELVING UNIT DD APOD 94" STATION HYBRID 24" X 48" SHELVING 24" X 36" SHELVING THREE COMPARTMENT SINK 90" SINK TRAX SHELVING WORKSTATION 60"X30" SS WORKTABLE W/ BACKSPLASH & OVERSHELF ICE MACHINE 1298LB/24HR CAPACITY ICE BIN 550 LB CAPACITY SQUARE MERCHANDISER WATERFALL MERCHANDISER MIXER CUP STATION LARGE LID RACK "LOCATION RUNS ON DUNKIN" 60"W ALL IMAGE KIT #I - D/T (IT PIECES) PUMP & POWDER RACK 48" D/T CASH CART 30" UNDERCOUNTER CART	PRINCE CASTLE MICROMATIC SENNECA / ELIASON WIREFAB INC. DUKE METRO METRO UNIVERSAL ISS UNIVERSAL HOSHIZAKI AMERICA HOSHIZAKI AMERICA SPECTAS SPECTAS WIREFAB WIREFAB DGS RETAIL LANE PRINTING MIREFAB METRO METRO METRO METRO	DHB3PT-33DD MMDD8TAPVI SCPCF-(LH/RH)38DD6 WF37038 2448BR 2436BR DD-3NI8I8I42DI85/ TSB-I33-B/TSB-I56 WSTI435E DD-5SLSB30-0SCI2 KMI30ISAH3 B-700SF I912-369 2002-043 WF35897 WF35873 DD-NG-7N DD-0170 WF36260 DD2448CS DD2430CLC	STATION B - PURCHASE ALL PANS & ACCESSORIES AS REQ'D ORDER 5 SHELVES PER UNIT ORDER 5 SHELVES PER UNIT SEE PLUMBING DWGS FOR ACCESSORIES	20V 20b/240 15V 15 120 **	6.5 10.4 3.9	20A/IP I5A/IP I5A/IP	YES YES YES	5-20R 6-15R 5-15R 5-15R 5-15R	VERIFY ALL ELEC REQ'TS W/ MANUF VERIFY ALL ELEC REQ'TS W/ MANUF **VERIFY ALL ELECT REQTS W/ MANUF



310 George Washington Highway Suite 100 Smithfield, Rhode Island 0 2 9 1 7 T 4 0 1 - 2 3 2 - 5 0 1 0 F 4 0 1 - 2 3 2 - 5 0 8 0 WWW.ARCH-ENG.COM

DISCLAIMER

OWNERSHIP AND USE OF DOCUMENTS, DRAWINGS AND SPECIFICATIONS ARE INSTRUMENTS OF PROFESSIONAL SERVICE AND SHALL REMAIN THE PROPERTY OF THE ARCHITECT. THESE DOCUMENTS ARE NOT TO BE USED, IN WHOLE OR IN PART, FOR ANY OTHER PROJECTS OR PURPOSES OR BY ANY OTHER PARTIES THAN THOSE PROPERLY AUTHORIZED BY CONTRACT WITHOUT THE EXPRESS WRITTEN AUTHORIZATION OF THE ARCHITECT.

REVISIONS		
\triangle		
NUMBER	REMARKS	DATE

FOR CONSTRUCTION



PC# 307396 IMAGE: NEXTGEN WARM PALETTE

531 ISLINGTON STREET PORTSMOUTH, NH 03801
Rockingham County

DRAWING TITLE

EQUIPMENT SCHEDULE

DAIL	PROJ NO	
NOV 19, 2021		21057
DRAWN BY	CHECKED BY	
AAL		AH
DRAWING NUMBER		

K1.2

XXX	(P-X)	EG	NUP	YEN:	T PI	PIN	5 50	SHEI	DULE
ITEM NO	FIXTURE	DESCRIPTION	HM HM	MATER HM CM F		MA DIR	MASTE DIR IND		REMARKS
CNTR-R		COFFEE STATION	1173		*	211	*		* RELOCATED EXIST - VERIFY SIZES IN FIELD
41-R	P-2	HAND SINK	*	*		*		*	* RELOCATED EXIST - VERIFY SIZES IN FIELD
49	P-3	DUMP SINK	1/2"	1/2"			2"		
96.4		ESPRESSO MACHINE			3/8"				PROVIDE PRESSURE REDUCING VALVE & MATER SHUT-OFF VALVE W/ 3/8" COMPRESSION FITTING
116.1		ISLAND OASIS BLENDER			3/8"		1"		(I) WATER CONNECTIONS REQUIRED
119		HOT CHOCOLATE MACHINE			1/4"				20-100 PSI. MACHINE SUPPLIED WITH A 1/4" MALE FLARE FITTING
124A-R		TMIN SH BREMER			*				* RELOCATED EXIST - VERIFY SIZES IN FIELD
124E-R		SINGLE SH BREWER			*				* RELOCATED EXIST - VERIFY SIZES IN FIELD
200A		ICED COFFEE BREWER			1/2"				20-90 PSI. MACHINE SUPPLIED WITH 1/4" OD MALE FLARE FITTING
257		8 TAP SYSTEM			*		*		*COORDINATE W/ MANUFACTURER SPECIFICATIONS - SEE 2/PI.2
424A	P-6	3-BAY SINK	3/4"	3/4"		3"		2"	
496.2		ICE MACHINE		**1/2"			3/4"		
	P-I	FLOOR SINK				3"		2"	
	P-4	REINSTALLED EXIST TOILET		*		*		*	* RELOCATED EXIST - VERIFY SIZES IN FIELD
	P-5	GREASE TRAP				3"		2"	

** COLD WATER PIPING CONNECTED TO SEPARATE ICE MACHINE WATER FILTRATION SYSTEM.

LEGI	END			
С	ELBOM DOWN		XIFD	ETR INDIRECT FLOOR DRAIN
0	ELBOW UP	WASTE PIPING	XFD	ETR FLOOR DRAIN
	REQUIRED WASTE IN FLOOR SLAB.	VENT PIPING	XFCO	ETR FLOOR CLEANOUT
	CONTRACTOR TO	==== UNDERSLAB	FCO	FLOOR CLEANOUT
	VERIFY LOCATIONS OF EXIST DRAINS & USE	VENT PIPING	co	CLEANOUT
	EXIST WHERE POSSIBLE		GM	GREASE WASTE LINE
			M	MASTE LINE
			XIFD	POSSIBLE EXISTING INDIRECT FLOOR DRAIN - VIF IF EXISTS PRIOR TO START OF PROJECT.

APPLY.

PLUMBING NOTES
ALL PIPING SHOWN DIAGRAMMATICALLY. EXACT LOCATIONS SHALL BE DETERMINED IN FIELD AFTER CAREFUL COORDINATION WITH OTHER TRADES. ROUTING SHALL BE SUBJECT TO THE ARCHITECT'S APPROVAL. ANY WORK PERFORMED BY THIS CONTRACTOR THAT INTERFERES WITH WORK BY OTHERS AND WAS NOT FIRST COORDINATED SHALL BE REMOVED AND RELOCATED AT THE PLUMBING CONTRACTOR'S EXPENSE.

- 2) REFER TO EQUIPMENT SCHEDULE AND EQUIPMENT SPECIFICATIONS FOR EXACT LOCATIONS & REQUIREMENTS OF PLUMBING CONNECTIONS. THE CONTRACTOR SHALL BE RESPONSIBLE FOR VERIFICATION OF ALL UTILITIES AND THE PLACEMENT OF ALL PLUMBING EQUIPMENT PRIOR TO THE START OF HIS WORK. NO EXTRAS WILL BE ALLOWED DUE TO EQUIPMENT LOCATION CHANGES FROM THAT SHOWN ON THE DRAWINGS.
- 3) PLUMBING CONTRACTOR SHALL SECURE AND PAY FOR ALL REQUIRED PERMITS AND ARRANGE ALL REQUIRED INSPECTIONS. ALL UTILITY WORK, INCLUDING TEMPORARY SHUT DOWN OF SERVICES SHALL BE COORDINATED WITH THE APPROPRIATE AUTHORITY HAVING JURISDICTION.
- 4) IT IS THE INTENT THAT THE WORK SHALL BE COMPLETE IN EVERY ASPECT AND THAT ANY MATERIAL OR WORK NOT SPECIFICALLY MENTIONED OR SHOWN ON THE DRAWINGS BUT NECESSARY TO FULLY COMPLETE THE WORK SHALL BE PROVIDED.
- 5) ALL WORK SHALL COMPLY AND BE PERFORMED IN ACCORDANCE WITH ALL APPLICABLE LOCAL AND STATE CODES AND AUTHORITIES HAVING JURISDICTION AND DUNKIN' DONUTS MINIMUM REQUIREMENTS. IN ALL CASES, THE MOST STRINGENT SHALL
- 6) PROVIDE ALL NECESSARY VALVES, TRAPS AND ANY CONTROL DEVICES REQUIRED FOR PROPER COMPLETION OF UTILITY PIPING.
- 7) ALL WASTE & VENT PIPING SHALL BE STD WEIGHT HUB & SPIGOT CAST IRON PIPE W/ NEOPRENE GASKET FITTINGS. ALL PIPING

SHALL BE PROPERLY PITCHED IN THE DIRECTION OF FLOW.

PVC PIPING & FITTINGS MAY BE SUBSTITUTED IN PLACE OF CAST IRON WHENEVER PERMITTED BY CODE, THE LOCAL AUTHORITY HAVING JURISDICTION & THE OWNER.

- 8) ALL PIPING AND EQUIPMENT SHALL BE PROPERLY SUPPORTED FROM THE STRUCTURE.
- 9) PROVIDE SHUT-OFF VALVES AT ALL FIXTURES AND ON HOT AND COLD WATER PIPING AT WATER HEATER.
- IO) PROVIDE BACKFLOW PREVENTERS IN WATER LINES AS REQUIRED BY LOCAL REGULATORY AUTHORITIES.
- II) DOMESTIC WATER PIPING SHALL BE INSULATED WITH A MINIMUM OF 1/2" FIBERGLASS INSULATION HAVING A VAPOR BARRIER JACKET WITH SEALED JOINTS.
- 12) ALL WATER PIPING SHALL BE CONCEALED WITHIN A WALL OR PIPE CHASE EXCEPT FOR THOSE CHROME PLATED PORTIONS THAT ARE REQUIRED TO MAKE FINAL CONNECTIONS TO PLUMBING FIXTURES.
- 13) ALL WATER SUPPLY PIPING TO FIXTURES OR GROUPS OF FIXTURES MUST INCLUDE WATER HAMMER ARRESTOR'S, SIZED IN ACCORDANCE WITH P.D.I. STANDARDS. AIR CHAMBERS WILL BE ALLOWED AS AN ACCEPTABLE ALTERNATE.
- 14) PROVIDE CHROME PLATED ESCUTCHEONS WHERE PIPES PENETRATE FLOORS, WALLS OR CEILINGS.
- 15) CONDENSATE DRAINS SHALL BE HUB DRAINS, FLOOR DRAIN WITH OPEN FUNNEL TYPE OR FLOOR SINK WITH INTEGRAL TRAP.
- 16) ALL CONDENSATE DRAIN LINES FROM EQUIPMENT TO DRAIN LOCATIONS SHALL BE PVC.
- 17) ALL EQUIPMENT WILL BE FURNISHED WITH TRIM, FAUCETS, ESCUTCHEONS, ETC. PLUMBING CONTRACTOR SHALL PROVIDE ALL ROUGH-IN TRAPS AND MAKE ALL FINAL CONNECTIONS. SEE EQUIPMENT SCHEDULE.
- 18) PLUMBING CONTRACTOR SHALL PROVIDE ALL PIPE HANGERS, AND SUPPORTS IN ACCORDANCE WITH THE LOCAL APPLICABLE CODES.
- 19) PLUMBING CONTRACTOR TO PROVIDE TRAP PRIMERS OR TRAP SEAL ON ALL FLOOR DRAINS AS PER APPLICABLE CODE.
- 20) PLUMBING CONTRACTOR SHALL REPAIR ALL CONSTRUCTION AND FINISHES DAMAGED DURING INSTALLATION OF PLUMBING SUPPLY/ WASTE LINES AND ALL PLUMBING FIXTURES TO LIKE NEW
- 21) ENTIRE INSTALLATION SHALL BE GUARANTEED FREE OF DEFECTS AND CONTRACTOR SHALL REPAIR AND/OR REPLACE ANY DEFECTIVE MATERIALS OR EQUIPMENT AT NO COST TO THE OWNER FOR A PERIOD OF ONE YEAR FROM THE DATE OF ACCEPTANCE BY ARCHITECT.
- 22) ALL WORK SHALL BE SUBJECT TO THE APPROVAL OF THE ARCHITECT / OWNER.
- 23) PLUMBING CONTRACTOR SHALL PROVIDE AERATORS ON ALL HAND SINKS AND LAVATORIES THROUGHOUT THE FACILITY.
- 24) CONTRACTOR SHALL REFER TO ALL DEMO, ARCHITECTURAL & ENGINEERING DRAWINGS FOR FULL EXTENT OF SCOPE OF WORK.

PLUMBING SPECIFICATIONS

- INTERIOR DOMESTIC WATER PIPING
- PIPE: COPPER TUBE, ASTM B88, TYPE K OR L, DRAWN. FOR PIPE 6 INCHES AND LARGER, STAINLESS STEEL ASTM A312, SCHEDULE 10 MAY BE USED. PROVIDED WITH TRAPS.

フVffギ

/3"M-

P-I

96.4

- PEX PIPING & FITTINGS MAY BE SUBSTITUTED IN PLACE OF COPPER WHENEVER PERMITTED BY CODE, THE LOCAL AUTHORITY HAVING JURISDICTION & THE
- 2) FITTINGS FOR COPPER TUBE:
- A) WROUGHT COPPER OR BRONZE CASTINGS CONFORMING TO ANSI BI6.18 AND BI6.2
- B) UNIONS SHALL BE BRONZE, FED SPEC MM-U- 516. SOLDER OR BRAZE JOINTS.
- 3) ADAPTERS: PROVIDE ADAPTERS FOR JOINING SCREWED PIPE TO COPPER TUBING.
- 4) SOLDER: ASTM B32 COMPOSITION SB5 HA OR HB. PROVIDE NONCORROSIVE FLUX.

KEYED PLAN NOTES

SANITARY WASTE LINE TIED TO EXISTING.

(2) VENT PIPING TIED TO EXISTING.

(3) CONNECT EQUIPMENT DRAIN TO FLOOR SINK.

5 CONNECT FIXTURE BACK TO EXIST WASTE PIPING AS REQ'D.

6 CAP *XIFD* IF EXISTS BEYOND FRONT OF MILLWORK KNEEWALL

CONNECT EQUIPMENT DRAIN TO XIFD.

@ SALES AREA SIDE.

4 CONNECT COFFEE STATION DRAIN TROUGH TO FLOOR SINK.

- <u>TRAPS</u>
- PROVIDE ON ALL SANITARY BRANCH WASTE CONNECTIONS FROM FIXTURES OR EQUIPMENT NOT
- 2) EXPOSED BRASS SHALL BE POLISHED BRASS CHROMIUM PLATED WITH NIPPLE AND SET SCREW ESCUTCHEONS.
- 3) CONCEALED TRAPS MAY BE ROUGHCAST BRASS OR SAME MATERIAL AS PIPE CONNECTED TO IT.
- 4) SLIP JOINTS NOT PERMITTED ON SEWER SIDE OF
- 5) TRAPS SHALL CORRESPOND TO FITTINGS, AND SIZE SHALL BE AS REQUIRED BY CONNECTED SERVICE OR

PLUMBING FIXTURE SPECIFICATIONS

- JOSAM MANUFACTURING CO., SERIES No. 49300 W/ HALF GRATE, NICKALOY TOP AND SEDIMENT BUCKET (3" PIPE). SEE 6/PI.2
- HAND SINK REINSTALLED EXISTING HAND SINK

STAINLESS STEEL DUMP SINK SUPPLIED BY MILLWORK SUPPLIER W/ DROP-IN INK BOWL & BULLET FEET. PROVIDE ENCORE KN41-4006 4" DECK FAUCET W/ SWING SPOUT, 3/8" CHROME SUPPLIES W/ ANGLE STOPS, ADJUSTABLE "P" BRASS TRAP TO SUIT DRAIN, TUBING DRAIN

- <u>TOILET</u> REINSTALLED EXISTING TOILET
- GREASE REMOVAL SYSTEM

P-5 JOSAM, MODEL NO. 60106-SA-RT SEMI-AUTOMATIC RECESSED POINT SOURCE GREASE TRAP REMOVAL SYSTEM W/ FLOW CONTROL VALVE 25 GPM, FLUSH FLOOR COVER, REMOVABLE BUCKET & TWIST LOCK HANDLE. 50+ POUNDS GREASE RETENTION CAPACITY. TOP OF COVER SHALL BE FLUSH W/ FLOOR FINISH. EPOXY COATED STEEL.

TO WALL, I 1/4" IN INLET, I 1/2" OUTLET, ESCUTCHEON - CHROME FINISH.

3 BAY SINK THREE COMPARTMENT SINK SUPPLIED BY MILLWORK SUPPLIER. BOWLS 18"XI8"XI4"D, (2) 18" DRAIN BOARDS, (3) TWIST HANDLE LEVER DRAINS, T&S PRERINSE WALL MOUNT UNIT (INCLUDES BRACKET) WITH ADD-A-FAUCET, 12" SPOUT TO SHIP WITH 3 BAY SINK. EACH COMPARTMENT TO HAVE KOHLER No. 8801 BRASS WASTE OUTLET, CHROME PLATED, SATIN FINISH, WITH A 3-1/2" DIAMETER STAINLESS STEEL, PERFORATED, FLUSH STRAINER PLATE, THREADED FOR CONNECTION TO A 2" DRAIN LINE.

> FITTINGS SHALL BE T#S No. B-133 PRE-RINSE SPRAY WITH No. B-107C SPRAY HEAD, No. B-109 WALL BRACKET, No. B-156 ADF ADD-A-FAUCET WITH 12" NOZZLE AND SPECIAL 4" CHROME NIPPLE, No. B-231 SINK MIXING FAUCET FOR THREE COMPARTMENT SINK.

DRAIN SHALL INCLUDE ROTARY WASTE VALVE SIMILAR TO T&S No. B3901 WITH EXTENDED HANDLE AND SNAP-IN STAINLESS STEEL STRAINERS. FITS DRAIN OPENING OF 3-1/2" TO 4-1/2". SEE 5/PI.2

424A P-1 P-5

3"GM-

-∕I"W /∕-I"W

96.4



AHARONIAN & ASSOCIATES INC. ARCHITECTS

310 George Washington Highway Suite 100

Smithfield, Rhode Island 0 2 9 1 7

T 401-232-5010 F 401-232-5080 WWW.ARCH-ENG.COM

DISCLAIMER

OWNERSHIP AND USE OF DOCUMENTS, DRAWINGS AND SPECIFICATIONS ARE INSTRUMENTS OF PROFESSIONAL SERVICE AND SHALL REMAIN THE PROPERTY OF THE ARCHITECT. THESE DOCUMENTS ARE NOT TO BE USED. IN WHOLE OR IN PART, FOR ANY OTHER PROJECTS OR PURPOSES OR BY ANY OTHER PARTIES THAN THOSE PROPERLY AUTHORIZED BY CONTRACT WITHOUT THE EXPRESS WRITTEN AUTHORIZATION OF THE ARCHITECT

REVISIONS **NUMBER** REMARKS DATE

FOR CONSTRUCTION



PC# 307396 IMAGE: NEXTGEN WARM PALETTE

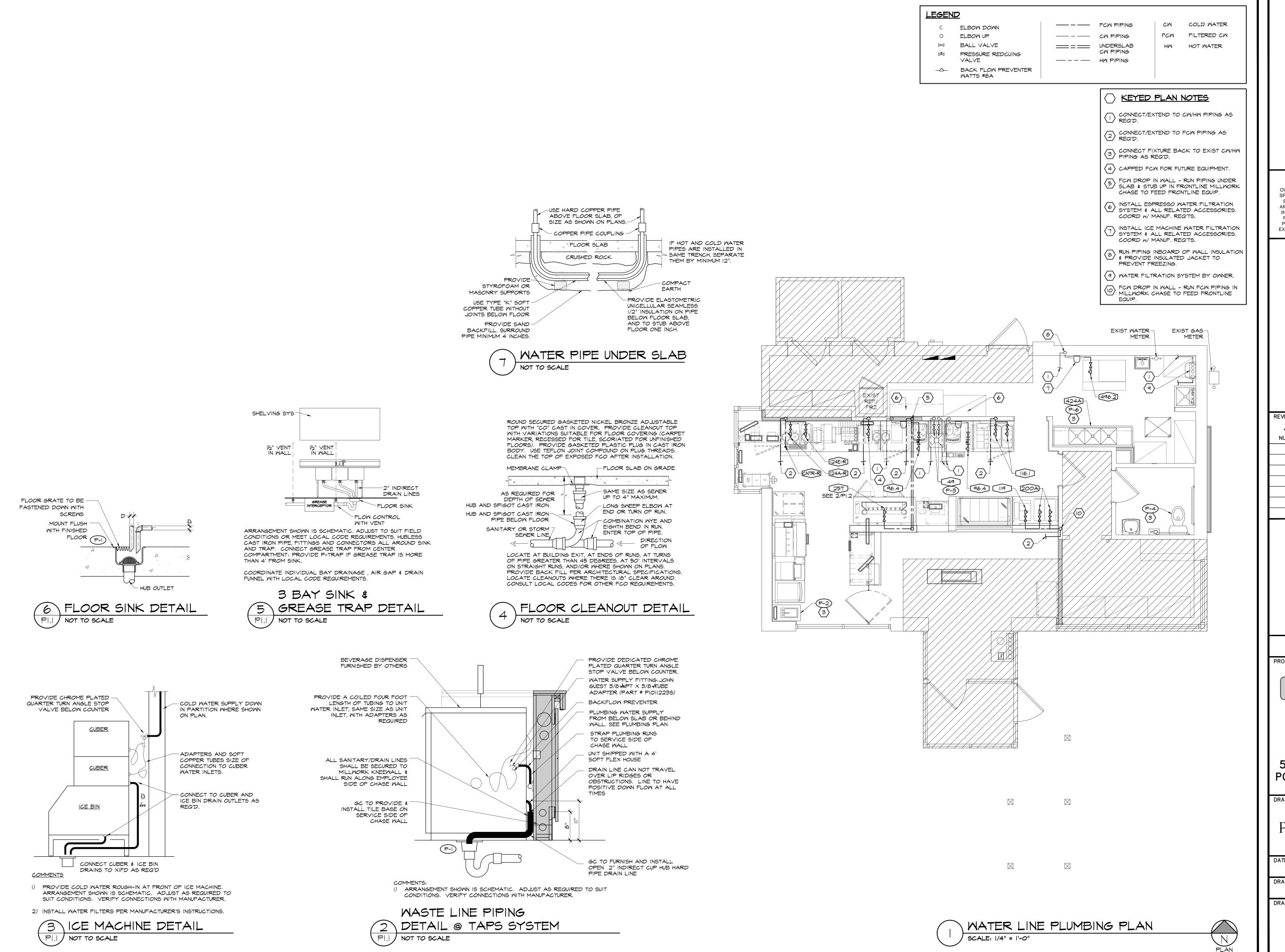
531 ISLINGTON STREET PORTSMOUTH, NH 0380° Rockingham County

DRAWING TITLE WASTE & VENT LINE PLUMBING PLAN & SCHEDULE

DATE	PROJ NO	
NOV 19, 2021		21057
DRAWN BY	CHECKED BY	
ZRA		$A\vdash$

DRAWING NUMBER

MASTE & VENT LINE PLUMBING PLAN SCALE: 1/4" = 1'-0"



310 George Washington Highway Suite 100

Smithfield, Rhode Island

0 2 9 1 7

T 4 0 1 - 2 3 2 - 5 0 1 0
F 4 0 1 - 2 3 2 - 5 0 8 0

WWW.ARCH-ENG.COM

DISCLAIMER

OWNERSHIP AND USE OF DOCUMENTS, DRAWINGS AND SPECIFICATIONS ARE INSTRUMENTS OF PROFESSIONAL SERVICE AND SHALL REMAIN THE PROPERTY OF THE ARCHITECT. THESE DOCUMENTS ARE NOT TO BE USED, IN WHOLE OR IN PART, FOR ANY OTHER PROJECTS OR PURPOSES OR BY ANY OTHER PARTIES THAN THOSE PROPERLY AUTHORIZED BY CONTRACT WITHOUT THE EXPRESS WRITTEN AUTHORIZATION OF THE ARCHITECT.

REVISIONS

NUMBER REMARKS DATE

FOR CONSTRUCTION

PROJECT TITL

DUNKIN

PC# 307396 IMAGE: NEXTGEN WARM PALETTE

531 ISLINGTON STREET PORTSMOUTH, NH 03801
Rockingham County

WATER LINE
PLUMBING PLAN &
DETAILS

DATE PROJ NO

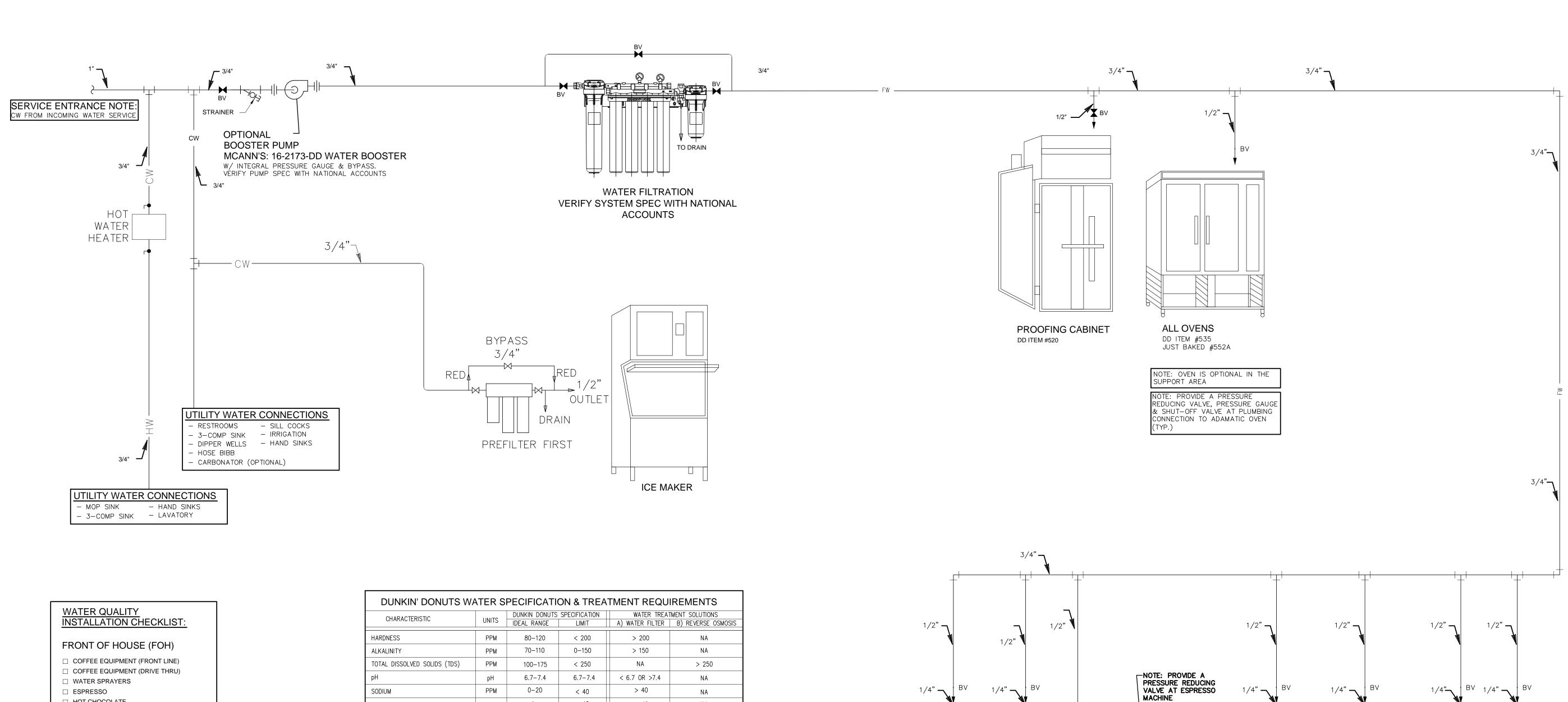
NOV 19, 2021 2105

DRAWN BY CHECKED BY

ZRA AH

DRAWING NUMBER

P1.2



- ☐ HOT CHOCOLATE
- ☐ ICED COFFEE / TEA ☐ ISLAND OASIS
- BACK OF HOUSE (BOH)
- ☐ ICE MAKERS (N/A RO SYSTEMS)
- BAXTER BLODGETT
- □ ADAMATIC □ PROOFER

SYMBOL LEGEND								
DESCRIPTION	SYMBOL							
COLD WATER PIPING (UNFILTERED)	CW							
FILTERED WATER	FW							
RO WATER	RO							
BALL VALVE	▶ BV							
UNION	III							
STRAINER	10/23							
CHECK VALVE	N cv							

CHARACTERISTIC	LINITO	DUNKIN DONUTS	SPECIFICATION	WATER TREATMENT SOLUTIONS			
OHAWA TEMOTIC	UNITS	IDEAL RANGE	LIMIT	A) WATER FILTER	B) REVERSE OSMOSIS		
HARDNESS	PPM	80-120	< 200	> 200	NA		
ALKALINITY	PPM	70–110	0-150	> 150	NA		
TOTAL DISSOLVED SOLIDS (TDS)	PPM	100-175	< 250	NA	> 250		
рН	рН	6.7-7.4	6.7-7.4	< 6.7 OR >7.4	NA		
SODIUM	PPM	0-20	< 40	> 40	NA		
CHLORIDE	PPM	0	< 40	> 40	NA		
CHLORAMINES	PPM	0	0	> 0	NA		
CHLORINE	PPM	0	0	> 0	NA		
TURBIDITY	NTU	0-1	< 1	> 1	NA		
PRESSURE	PSI	> 65 PSI BOOSTER PUMP IS REQU					

* IN ADDITION TO THE ABOVE SPECIFICATIONS, WATER MUST MEET NSF42 AND NSF53 STANDARDS PPM = PARTS PER MILLION

100 PPM = 5.8 GRAINS PER GALLON

1) PRIOR TO CONSTRUCTION, GC SHALL PROVIDE A WATER QUALITY TEST, PERFORMED IN THE CITY IN WHICH THE STORE WILL BE RECEIVING WATER. TESTING TO BE DONE ON A LIVE LINE CONNECTED TO THE SAME SUPPLY LINE FEEDING THE FUTURE STORE.

2) UPON RECEIPT OF THE WATER QUALITY TEST, THE GC SHALL PROVIDE A FILTRATION SYSTEM OR RO SYSTEM THAT WILL TREAT THE INCOMING WATER TO ALLOW IT TO MEET THE REQUIREMENTS IN THE

3) UPON COMPLETE OF CONSTRUCTION, GC SHALL SUBMIT A SECOND WATER QUALITY TEST TAKEN FROM A TREATED WATER OUTLET TO VERIFY THE PROPER WATER QUALITY IS BEING ACHIEVED.

> SEPARATE PURCHASE OF A McCANNS BOOSTER PUMP IS REQUIRED IN ALL STORES WITH TWO EXCEPTIONS: STORES INSTALLING AN EVERPURE RO SYSTEM ARE NOT REQUIRED TO PURCHASE THE PUMP, AS THERE IS A BOOSTER PUMP INTEGRAL TO EVERPURE'S SYSTEM.

STORES WITH AN INCOMING WATER PRESSURE DOCUMENTED TO BE GREATER THAN 65 P.S.I. ARE NOT REQUIRED TO HAVE A BOOSTER PUMP INSTALLED.

BV BV ICED COFFEE TWIN COFFEE SINGLE COFFEE HOT WINTER SOFTENING **ESPRESSO ISLAND OASIS** DD ITEM #101M **BREWER** BEVERAGE CARTRIDGE MACHINE MACHINE **BREWER BREWER** DD ITEM #200A MACHINE DD ITEM #108A DD ITEM #124B DD ITEM #98 DD ITEM #124A DD ITEM #116

- FRONT OF HOUSE (INCLUDING DRIVE THRU)

FOH EQUIPMENT LAYOUT TYPICAL FOR ALL COMBOS W/ DUNKIN' DONUTS PRESENT AND AT ALL DUNKIN' DONUTS INDIVIDUAL STORES. QUANTITY & TYPES OF EQUIPMENT MAY VARY BASED ON DUNKIN' DONUTS FIXTURE LAYOUT.



AHARONIAN & ASSOCIATES INC. ARCHITECTS

310 George Washington Highway Suite 100 Smithfield, Rhode Island 0 2 9 1 7

T 4 0 1 - 2 3 2 - 5 0 1 0 F 4 0 1 - 2 3 2 - 5 0 8 0 WWW.ARCH-ENG.COM

DISCLAIMER

OWNERSHIP AND USE OF DOCUMENTS, DRAWINGS AND SPECIFICATIONS ARE INSTRUMENTS OF PROFESSIONAL SERVICE AND SHALL REMAIN THE PROPERTY OF THE ARCHITECT. THESE DOCUMENTS ARE NOT TO BE USED, IN WHOLE OR IN PART, FOR ANY OTHER PROJECTS OR PURPOSES OR BY ANY OTHER PARTIES THAN THOSE PROPERLY AUTHORIZED BY CONTRACT WITHOUT THE EXPRESS WRITTEN AUTHORIZATION OF THE ARCHITECT.

REVISIONS NUMBER REMARKS DATE

FOR CONSTRUCTION

PROJECT TITLE

PC# 307396 IMAGE: "NEXTGEN WARM PALETTE

531 ISLINGTON STREET PORTSMOUTH, NH 03801 Rockingham County

DRAWING TITLE OPTION #4 WATER FILTRATION SYSTEM DETAIL

PROJ NO NOV 19, 2021 2105 CHECKED BY

DRAWING NUMBER

- I) NO SECTION OF CONDUIT SHALL BE LONGER THAN 100 FEET BETWEEN PULL POINTS.
- 2) NO SECTION OF CONDUIT SHALL CONTAIN MORE THAN TWO 90 DEGREE BENDS, OR EQUIVALENT, BETWEEN PULL POINTS (eg., OUTLET BOXES, TELECOMMUNICATIONS CLOSETS OR PULL BOXES). IF THERE IS A REVERSE (U-SHAPED) BEND IN THE SECTION, A PULL BOX SHALL BE
- 3) THE INSIDE RADIUS OF A BEND IN CONDUIT SHALL BE AT LEAST 6 TIMES THE INTERNAL DIAMETER. BENDS IN THE CONDUIT SHALL NOT CONTAIN ANY KINKS OR OTHER DISCONTINUITIES THAT MAY HAVE A DETRIMENTAL EFFECT ON THE CABLE SHEATH DURING CABLE PULLING OPERATIONS.
- 4) ANY SINGLE CONDUIT RUN EXTENDING FROM A TELECOMMUNICATIONS CLOSET SHALL NOT SERVE MORE THAN THREE OUTLET BOXES.
- 5) CONDUITS PROTRUDING / PENETRATING THROUGH THE FLOOR IN THE TELECOMMUNICATIONS CLOSETS SHALL BE TERMINATED 3-INCHES ABOVE THE FLOOR ADJACENT TO WALLS. PROTRUSIONS / PENETRATIONS SHALL BE LOCATED TO AVOID CREATING A TRIPPING HAZARD WITHIN THE CLOSETS. FIRESTOP ALL PROTRUSIONS / PENETRATIONS THRU FIRE RATED ASSEMBLIES.
- 6) WHERE A TELECOMMUNICATIONS CONDUIT IS TO BE INSTALLED TO A DEVICE EXPOSED TO THE WEATHER, CARE SHALL BE TAKEN TO PREVENT THE INGRESS OF MOISTURE. CARE SHALL ALSO BE TAKEN TO ENSURE THAT MOISTURE WILL NOT COLLECT IN LOW POINTS. FREEZE AND DAMAGE THE CABLE. NONMETALLIC CONDUIT SHALL BE UV RESISTANT AND MARKED ACCORDINGLY.
- 7) CONDUITS SHALL BE REAMED TO ELIMINATE SHARP EDGES. METALLIC CONDUIT SHALL BE TERMINATED WITH AN INSULATED BUSHING.
- 8) REFER TO ANSI/TIA/EIA-606 FOR ADMINISTRATION OF THE CONDUIT SYSTEM IDENTIFICATION.
- 9) ALL CONDUITS SHALL BE PROVIDED WITH PULL STRINGS.
- 10) JUNCTION BOXES SHALL BE NO SMALLER THAN 2-INCHES WIDE, 3" HIGH AND 2.5" DEEP. THIS WILL ACCOMMODATE ONE OR TWO 3/4" CONDUITS. WHERE A LARGER CONDUIT IS REQUIRED, THE BOX SHALL BE INCREASED ACCORDINGLY. A MAXIMUM 1-1/4" CONDUIT WILL REQUIRE A 4-11/16" \times 4-11/16" \times 2-1/2" BOX.
- CONDUIT TYPES SHALL BE ELECTRICAL METALLIC TUBING (EMT) OR RIGID METAL CONDUIT. LOCATIONS SUBJECT TO MOISTURE SHALL BE RIGID PVC. FLEXIBLE CONDUIT SHALL NOT BE USED FOR TELE/DATA RACEWAYS.
- 12) CONDUIT REQUIREMENTS FOR SUPPORT, END PROTECTION AND CONTINUITY SHALL COMPLY WITH APPROPRIATE ELECTRICAL CODES.
- 13) CONDUIT AND BOXES FOR TELE/DATA WIRING SHALL BE DEDICATED TO THOSE SYSTEMS. POWER WIRING SHALL BE KEPT OUT OF CONDUIT AND BOXES DEDICATED TO TELE/DATA WIRING.
- 14) CONDUIT SIZE FOR MAXIMUM NUMBER OF CABLES. SEE TABLE BELOW.

Conduit	١	1a×imur	n numbe	er of c	ables b	oased 1	upon al	lonable	∍ fill	
Trade Size	ade Cable Outside Diameter in Inches									
0,20	0.13 0.18 0.22 0.24 0.29 0.31 0.37 0.53 0									0.70
1/2"	1		0	0	0	0	0	0	0	0
3/4"	6	5	4	3	2	2	ı	0	0	0
["	8	8	7	6	3	3	2	I	0	0
I-I/4"	16	14	12	10	6	4	3	1	ı	1
I-I/2"	20	18	16	15	7	6	4	2	ı	
2"	30	26	22	20	14	12	7	4	3	2
2-1/2"	45	40	36	30	17	14	12	6	3	3
3"	70	60	50	40	20	20	17	7	6	6
3-1/2"	-	-	_	_	-	-	22	12	7	6
4"	ı	ı	_	-	ı	-	30	14	12	7

POS - COMMUNICATIONS NOTES

<u>GENERAL NOTES</u>

- I) FINAL ELECTRICAL DRAWINGS SHALL BE PROVIDED TO POS VENDOR THAT IS SELECTED BY FRANCHISEE.
- 2) ALL POS POMER MIRING SHALL BE 3-MIRE W/ ISOLATED GROUND AND SHALL BE TERMINATED WITHIN 4 FEET OF THE DEVICE.
- PROVIDE HUBBELL #5362 IVORY IG RECEPTACLES FOR ALL POS DEVICES. LABEL RECEPTACLES "POS ONLY".
- 4) LOW VOLTAGE WIRE SHALL BE CATEGORY #5 CABLE RUN IN 1-1/2" RIGID CONDUIT WITH PULL STRING FOR POS EQUIPMENT ONLY AND MUST BE TERMINATED WITH RJ-45 JACKS.
- 5) A 12" MINIMUM SEPARATION MUST BE MAINTAINED BETWEEN LOW VOLTAGE WIRES AND POWER WIRING TO AVOID ELECTRICAL INTERFERENCE.
- 6) ALL ELECTRICAL / DATA OUTLETS ARE SHOWN SCHEMATICALLY BASED ON EQUIPMENT REQUIREMENTS. VERIFY IN FIELD.
- 7) ALL CONDUIT TO BE 3/4" UNLESS NOTED OTHERWISE OR REQUIRED BY QUANTITY OF CABLES.
- <u>VDU NOTES</u>

COORDINATE YOU HEIGHT WITH EQUIPMENT AND SIGNAGE.

SEE INTERIOR ELEVATIONS. TELEPHONE / DATA NOTES

HIGH-SPEED INTERNET ACCESS IS REQUIRED. IT SHALL BE THE FRANCHISEE'S RESPONSIBILITY TO COORDINATE ANY UPGRADE OR INSTALLATION AS MAY BE REQ'D.

PROVIDE 3/4" CONDUIT AND PULL STRINGS FROM RECEPTACLES TO 6" ABOVE CEILING. VERIFY EXACT REQUIREMENTS WITH TELEPHONE EQUIPMENT SUPPLIER AND INSTALLER.

POWER NOTES

PASS & SEYMOUR

- OUTLETS ARE SHOWN FOR POSITIONING PURPOSES ONLY. COORDINATE ALL EQUIPMENT UTILITY INFORMATION SHOWN ON THIS DWG WITH THE DUNKIN' BRANDS EQUIPMENT SCHEDULE AND EQUIPMENT MANUFACTURER'S CUT SHEETS.
- 2) ALL ELECTRIC INFORMATION SHOWN ON THIS DWG IS REQUIRED FOR EQUIPMENT ONLY. ALL CONVENIENCE POWER LOCATIONS SHALL BE COORDINATED WITH THE FRANCHISEE. TYPICAL LOCATIONS FOR ADDITIONAL OUTLETS: FRONT AND BACK LINE COUNTERS, OFFICE, ABOVE CEILING IN SALES AREA AND VESTIBULE, ROOF FOR HOLIDAY LIGHTING; PROVIDE IN ACCORDANCE WITH LOCAL CODES
- 3) ALL OUTLETS SHOWN SHALL BE MOUNTED @ 18" AF UNLESS NOTED OTHERWISE.
- 4) VERIFY FINAL PLACEMENT OF RACEWAYS, OUTLETS AND DEVICES WITH ARCHITECT'S DWGS AND EQUIP SUPPLIER'S RECOMMENDATIONS PRIOR TO INSTALLATION, PROVIDE OUTLET BOXES, DEVICES, COVER PLATES AND FLANGES AS REQUIRED.
- 5) CONVENIENCE OUTLETS: NEMA TYPE 5-20R, SPECIFICATION GRADE (HUBBELL #5352) DUPLEX RECEPTACLES WITH COVER PLATES. COLOR: IVORY. ACCEPTABLE MANUFACTURERS: HUBBELL LEVITON
- 6) ISOLATED GROUND DEVICES (IG) AND GROUND FAULT INTERRUPT (GFI) DEVICES: 20 AMPS RATED W/ DEDICATED INSULATED GREEN GROUND WIRE. THE GROUND WIRE SHALL BE RUN CONTINUOUS AND UNSPLICED BETWEEN DEVICE AND PANEL GROUND BUS.
- COMBINATION POWER DEVICE: HUBBEL #USBI5x2W (WHITE) / NP26W (WHITE) COMBINATION USB CHARGER W/ TAMPER RESISTANT RECEPTACLE; 2 POLE 3 WIRE 15 AMP 125V; 5V DC
- PROVIDE EZ CONTROLS 24-HOUR, 7-DAY TIME CLOCK TO CONTROL SIGNS, LIGHTING AND OTHER CYCLIC LOADS IDENTIFIED BY OWNER'S REPRESENTATIVE. PROVIDE CONTACTORS AS REQUIRED. VERIFY WIRING REQUIREMENTS M/ MANUF. VERIFY LOCATION M/ FRANCHISEE.
- 9) INSTALLATION: PROVIDE DROPS FROM JUNCTION BOXES TO DEVICES AS INDICATED. ADDITIONAL JUNCTION BOXES MAY BE REQUIRED BEYOND THOSE SHOWN.
- 10) EQUIPMENT EXPOSED TO WEATHER SHALL BE WEATHERPROOF.
- II) IT IS THE ELECTRICAL CONTRACTOR'S RESPONSIBILITY TO VERIFY CONSTRUCTION METHODS AND REQUIREMENTS OF THE OTHER CONSTRUCTION DOCUMENTS AND INTENDED ROUTING OF WIRING TO THE VARIOUS ITEMS OF EQUIPMENT IN THE VARIOUS LOCATIONS IN ORDER TO DETERMINE WIRING METHOD (UNDERGROUND OR OVERHEAD). ALL WIRING SHALL BE CONCEALED IN ALL AREAS. NO WIRING SHALL BE EXPOSED IN ANY PORTIONS OF THE BUILDING. SEE SPECIFICATIONS
- 12) EC SHALL VERIFY CONSTRUCTION OF ALL EQUIPMENT AND CABINETS AND VERIFY EXACT LOCATIONS AND METHODS OF CONNECTIONS AND PROVIDE ALL NECESSARY ACCESSORIES, EQUIPMENT, DEVICES AND WIRING METHODS IN ORDER TO CONNECT THE EQUIPMENT.
- 13) WHERE WIRING IS REQUIRED TO BE UNDER THE SLAB, SCHEDULE 40 PVC SHALL BE USED.
- 14) WHERE OVERHEAD THE WIRING METHOD MAY BE TYPE M/C CABLE OR EMT AND WIRE.
- 15) ALL SITE WIRING SHALL BE IN SCHEDULE 40 PVC.
- 16) COORDINATE ALL STUB UPS OF CONDUITS WITH THE GENERAL CONTRACTOR AND VARIOUS VENDORS OF THE EQUIPMENT.
- 17) VERIFY ALL INFORMATION PRIOR TO START OF CONSTRUCTION SO THAT ALL UNDERGROUND WIRING WILL BE ABLE TO BE ROUGHED-IN TO COMPLY WITH CONSTRUCTION
- 18) ALL RECEPTACLES AND EQUIPMENT CONNECTIONS SHALL BE CONCEALED FROM VISUAL SIGHT BUT SHALL BE ACCESSIBLE IN ORDER TO BE USED AS EQUIPMENT DISCONNECTS, VERIFY EXACT LOCATIONS ON SITE WITH EQUIPMENT BEING INSTALLED AND OTHER DRAWINGS AND DETAILS.
- 19) IT IS THE ELECTRICAL CONTRACTOR'S RESPONSIBILITY TO VERIFY ALL WIRING REQUIREMENTS OF THE ACTUAL EQUIPMENT TO BE INSTALLED AND REPORT ANY DISCREPANCIES TO THE ARCHITECT.
- 20) ALL WIRING DEVICES SHALL BE FLUSH MOUNT TYPE. WHERE REQUIRED TO BE SURFACE MOUNTED WITHIN CABINET WORK, PROVIDE OLD WORK OUTLET BOXES. WHERE FLUSH MOUNTING IS AVAILABLE PROVIDE FLUSH MOUNT BOXES.
- 21) ALL WIRING DEVICE PLATES FOR EQUIPMENT SHALL BE TYPE 302 (NON MAGNETIC HIGH NICKEL CONTENT) STAINLESS
- 22) ALL ELECTRICAL FIELD CONNECTIONS AND RELATED INTERCONNECTIONS TO THE EXHAUST HOOD & FANS SHALL BE PROVIDED AS REQUIRED BY ELECTRICAL CONTRACTOR.
- 23) ALL RECEPTACLES LOCATED IN THE KITCHEN AREAS RATED 125 VOLT, SINGLE-PHASE, 15 AND 20 AMPERES SHALL HAVE GROUND-FAULT CIRCUIT-INTERRUPTER PROTECTION PER NEC, ARTICLE 210.8(B). WHERE A SPECIFIC RECEPTACLE IS NOT AVAILABLE WITH GFCI PROTECTION THEN A GFCI CIRCUIT BREAKER SHALL BE USED ON THE CIRCUIT SERVING THAT RECEPTACLE.

GENERAL ELECTRICAL NOTES

I) COMPLETE SYSTEMS:

- A) PROVIDE LABOR, MATERIALS, EQUIPMENT AND TRANSPORTATION TO RECEIVE, INSTALL, ADJUST AND PUT INTO OPERATION COMPLETE ELECTRICAL SYSTEMS IN ACCORDANCE WITH THE INTENT OF THE CONTRACT DOCUMENTS.
- B) PROVIDE PRODUCTS NOT MENTIONED BUT OBVIOUSLY NECESSARY AND INCIDENTAL TO THE COMPLETION OF THIS WORK.
- C) CONTRACTOR SHALL REFER TO ALL DEMO, ARCHITECTURAL \$ ENGINEERING DRAWINGS FOR FULL EXTENT OF SCOPE OF WORK.

2) UTILITIES:

- A) COORDINATE WITH ALL UTILITY SERVICES.
- B) NOTIFY UTILITIES OF COMMENCEMENT OF WORK
- C) MAKE ALL ARRANGEMENTS FOR TEMPORARY SERVICES.
- D) POWER CONSUMED SHALL BE PAID FOR BY THE OWNER.
- E) PROVIDE ALL WORK AND MATERIALS NECESSARY TO COMPLY WITH
- ALL UTILITY REGULATIONS AND REQUIREMENTS. F) COORDINATE INTERRUPTING CAPACITY OF ELECTRIC PANELS AND ALL
- BREAKERS W/ UTILITY CO. G) PROVIDE TYPE WRITTEN DIRECTORIES FOR ALL PANELS PER CIRCUIT

- A) OBTAIN ALL NECESSARY PERMITS REQUIRED TO PERFORM THE WORK.
- B) PAY ALL ASSOCIATED FEES FOR PERMITS AND OTHER MUNICIPAL AND GOVERNING REQUIREMENTS.
- C) ELECTRICAL CONTRACTOR TO PROVIDE LOAD LETTER W/ BUILDING PERMIT APPLICATION.

ALL WORK DONE SHALL BE PERFORMED BY QUALIFIED ELECTRICIANS, UNDER THE SUPERVISION AND DIRECTION OF A SUPERINTENDENT HAVING SUCCESSFUL EXPERIENCE INSTALLING AND SUPERVISING EQUIPMENT AND SYSTEMS OF SIMILAR TYPE AND SIZE AS INDICATED BY CONTRACT DOCUMENTS.

5) REGULATIONS:

ALL WORK SHALL BE PERFORMED IN ACCORDANCE WITH CURRENT RULES, REGULATIONS AND INDUSTRY STANDARDS OF THE NATIONAL ELECTRICAL CODE, UL, IPCEA, NEMA, NFPA, OSHA, NATIONAL ELECTRICAL SAFETY CODE, ADA AND ANY LOCAL CODES, LAWS OR ORDINANCES. IN THE EVENT THAT A DISCREPANCY IS FOUND IN THE CONTRACT DOCUMENTS, THE ARCHITECT SHALL BE NOTIFIED IMMEDIATELY.

6) COSTS AND CONDITIONS:

- A) EXAMINE AND BECOME FAMILIAR WITH ALL CONTRACT DOCUMENTS IN THEIR ENTIRETY.
- B) SURVEY THE PROJECT AND BECOME FAMILIAR WITH EXISTING CONDITIONS AND SCOPE OF WORK.
- C) ALL COSTS SUBMITTED SHALL BE BASED ON A THOROUGH KNOWLEDGE OF ALL WORK AND MATERIALS REQUIRED.
- D) ANY ADDITIONAL COSTS DUE TO FAILURE TO COMPLY WITH THIS REQUIREMENT SHALL BE THE RESPONSIBILITY OF THE CONTRACTOR.

7) SPECIFICATIONS:

- A) BECOME FAMILIAR WITH ALL SPECIFICATIONS, DESIGN CRITERIA AND EQUIPMENT REQUIREMENTS PRIOR TO ANY EQUIPMENT PURCHASE OR INSTALLATION.
- B) REFERENCE SPECIFICATIONS FOR DEVICES, MATERIALS AND WORKMANSHIP REQUIREMENTS. ADDITIONAL REQUIREMENTS ARE GIVEN IN THESE NOTES AND THE DRAWINGS.
- C) THERE SHALL BE NO DEVIATION FROM SPECIFICATIONS WITHOUT THE WRITTEN APPROVAL OF THE ENGINEER.

8) COORDINATION:

- A) COORDINATE WORK WITH ALL OTHER TRADES. GIVE SPECIAL CONSIDERATION TO COORDINATING INSTALLATION OF LIGHTING, SPRINKLER PIPING AND DUCTWORK.
- B) COORDINATE WALL OUTLET LOCATIONS WITH MILLWORK.
- C) COORDINATE WALL SWITCHES WITH DOOR SWINGS.
- D) VERIFY EXACT LOCATION, COLOR AND FINISH OF OUTLETS AND DEVICES WITH INTERIOR DESIGNER, ARCHITECT OR DESIGNATED TENANT REPRESENTATIVE PRIOR TO INSTALLATION.

9) PRODUCTS:

- A) ALL PRODUCTS SHALL BE NEW, SPECIFICATION GRADE. PRODUCTS OF A SIMILAR NATURE SHALL BE OF THE SAME TYPE AND MANUFACTURER.
- B) PROVIDE THE STANDARD PRODUCTS OF MANUFACTURERS REGULARLY ENGAGED IN THE PRODUCTION OF SPECIFIED PRODUCTS, UNLESS OTHERWISE REQUIRED BY DRAWINGS.
- C) ALL PRODUCTS SHALL BE CONSTRUCTED AND INSTALLED IN ACCORDANCE WITH NATIONALLY RECOGNIZED AND ACCEPTED STANDARDS AND PROCEDURES.

10) COMPATIBILITY:

ALL NEW ELECTRICAL DISTRIBUTION EQUIPMENT SHALL MATCH AND BE COMPATIBLE WITH EXISTING EQUIPMENT, BY MANUFACTURER, TYPE, APPLICATION AND SHORT CIRCUIT RATING.

II) IDENTIFICATION:

- A) ALL ELECTRICAL DISTRIBUTION EQUIPMENT, TRANSFORMERS, PANEL BOARDS AND OTHER ENCLOSED EQUIPMENT SHALL BE IDENTIFIED AS INDICATED IN THE CONTRACT DOCUMENTS.
- B) SAID IDENTIFICATION SHALL CONSIST OF PERMANENTLY ATTACHED ENGRAVED LAMINATED PLASTIC NAMEPLATES.
- C) EACH BRANCH CIRCUIT OVERCURRENT PROTECTION DEVICE SHALL BE IDENTIFIED BY CIRCUIT NUMBER AND SCHEDULED INSIDE PANEL DOOR.
- D) EACH BRANCH CIRCUIT SPLICE OR TERMINATION SHALL BE IDENTIFIED BY PANEL AND CIRCUIT DESIGNATION SHOWN ON THE JUNCTION OR OUTLET BOX, OR UPON INDIVIDUAL WIRES IN CASES WHERE MORE THAN ONE OF EACH PHASE CONDUCTOR OCCUR.

MINIMUM #12 AMG, SOLID, CU, SOFT DRAWN OF 98% CONDUCTIVITY, UNLESS NOTED OTHERWISE. LIGHTING: MINIMUM OF #12 THHN GAUGE FOR 20 AMPERE CIRCUITS. ALL EXPOSED WIRING SHALL BE RUN IN WIREMOLD.

12) WIRING:

13) INSULATION: A) ALL WIRE SHALL BE THHN/THWN 600 VOLT INSULATION AND SHALL BE PROVIDED FROM THE PANEL BOARD CIRCUIT BREAKER TO THE EQUIPMENT CONNECTIONS COORDINATE INSULATION TYPES WITH

CONDITIONS, NEC REQUIREMENTS AND CONDUIT FILL REQUIREMENTS.

ALL CONDUCTORS CARRYING GREATER THAN 50 VOLTS SHALL BE

- B) ALL WIRING SIZES ARE BASED ON 60 C OR 75 C INSULATION, ACCORDING TO CURRENT RATING, REGARDLESS OF ACTUAL INSULATION USED.
- C) TYPE "MC" CABLE IS ACCEPTABLE ONLY WITH TYPE THHN INSULATION.

14) HOME RUNS: PROVIDE MINIMUM # 10 AWG WIRING ON ALL HOME RUNS GREATER THAN

15) NEUTRALS:

- A) SIZE ALL NEUTRALS FULL UNLESS SPECIFICALLY REDUCED ON PLANS.
- B) ALL WIRING INSTALLED UNDER THIS CONTRACT, PRIOR TO TURNING OVER THE WORK AS A COMPLETE UNIT, SHALL BE TESTED FOR PROPER CONNECTIONS, SHORT CIRCUITS AND GROUNDS.

16) GROUNDING:

- A) ALL CIRCUITS SHALL BE RUN WITH A #12 AWG INSULATED GREEN COPPER GROUND WIRE, UNLESS OTHERWISE NOTED.
- B) USE OF CONDUIT AS A GROUND IS UNACCEPTABLE.
- C) AT TRANSFORMERS: PROVIDE GROUNDING ELECTRODE CONDUCTORS FROM ALL SEPARATELY DERIVED SYSTEMS.
- D) GROUND TO BUILDING STEEL, EARTH OR METALLIC COLD WATER PIPE, PER NEC 250-26, 250-50, AND 250-80.

- A) FLEXIBLE METAL CONDUIT, ENT, ALUMINUM CONDUIT, NM, NMC AND SNM ARE NOT ACCEPTABLE.
- B) CONDUIT OVER 2" IN DIAMETER OR EXPOSED TO WEATHER OR EXPOSED TO POTENTIAL DAMAGE SHALL BE GALVANIZED RIGID STEEL
- C) CONDUIT ROUTING SHOWN IS SYMBOLIC AND DIAGRAMMATIC. INSTALL CONDUIT TO FIT ACTUAL FIELD CONDITIONS.

18) CONDUIT FITTINGS: ALL FITTINGS SHALL BE COMPRESSION OR THREADED TYPE.

LINE AND RISER DIAGRAMS.

USE OF SET SCREW FITTINGS IS NOT ACCEPTABLE. 19) CIRCUIT BREAKERS:

B) 120/240 VOLT CIRCUIT BREAKERS SHALL BE RATED AT 10,000 AIC

A) ALL BRANCH CIRCUIT OVERCURRENT PROTECTION DEVICES SHALL BE

20 AMPERE INVERSE TIME TYPE CIRCUIT BREAKERS UNLESS NOTED

- C) ALL 277/480 VOLT CIRCUIT BREAKERS SHALL BE RATED AT 14,000 AIC MINIMUM, UNLESS NOTED OTHERWISE. REFERENCE ELECTRICAL ONE
- D) MULTI-POLE BREAKERS SHALL BE INTEGRAL UNITS. USE OF HANDLE TIES IS NOT ACCEPTABLE.

22) PENETRATIONS:

PROVIDE LATERAL BRACING FOR CONDUIT, BUSWAYS, GENERATORS, TRANSFORMERS AND OTHER FLOOR MOUNTED ELECTRICAL EQUIPMENT, BUS DUCT, SMITCHBOARDS AS REQUIRED BY LOCAL CODE.

SLAB OR PARTITION. WHERE CONFLICTS OCCUR, NOTIFY ARCHITECT OR

ALL FUSES 600 AMPERES OR LESS SHALL BE UL LISTED, CLASS RKI OR J, LOW-PEAK, DUAL ELEMENT, TIME DELAY, 600 VOLT. ACCEPTABLE MANUFACTURERS: BUSSMAN, GOULD, SHAWMUT.

SUPERIOR MANNER TO THE SPECIFIED ITEM.

COORDINATE FLOOR PENETRATIONS WITH STRUCTURAL ENGINEER. ALL PENETRATIONS THROUGH FIRE-RATED ASSEMBLIES AND PARTITIONS SHALL BE FIRE PROOFED TO THE SAME OR GREATER RATING THAN THAT OF THE

INTERIOR DESIGNER.

- 23) ALTERNATES & SUBSTITUTIONS:
- A) SUBMIT TO ARCHITECT FOR APPROVAL B) THE CONTRACTOR SHALL BEAR THE BURDEN OF SHOWING PROOF THAT ALTERNATES REQUESTED FOR SUBSTITUTION PERFORM IN AN EQUAL OR
- C) INFORMATION SUBMITTED FOR ARCHITECT'S CONSIDERATION SHOULD INCLUDE PERFORMANCE CHARACTERISTICS, ILLUSTRATION OF FIELD APPLICATION. AND COMPARISON OF THE SPECIFIED ITEM TO THE INTENDED ALTERNATE. "ALTERNATE" REFERS TO A LUMINAIRE, FIXTURE, DEVICE, EQUIPMENT ITEM OR MANUFACTURER OTHER THAN THAT

SPECIFIED ON THE DRAWINGS OR IN THE SPECIFICATIONS. 24) SHOP DRAWINGS & SUBMITTALS:

- A) SUBMIT MANUFACTURERS' STANDARD PRODUCT INFORMATION, PERFORMANCE SPECIFICATIONS, PHYSICAL DIMENSIONS AND OTHER INFORMATION NECESSARY FOR ENGINEER TO INSURE COMPLIANCE WITH
- B) SHOP DRAWINGS SHALL BE SUBMITTED FOR APPROVAL PRIOR TO

ORDERING AND INSTALLING ANY EQUIPMENT.

25) PROJECT RECORD DOCUMENTS: A) UPON COMPLETION OF WORK, PREPARE LIGHTING AND POWER PROJECT

DRAWINGS SHALL INCLUDE ALL BRANCH CIRCUIT WORK, ANY PANEL

RECORD DOCUMENTS ("AS-BUILTS") ON BOND PAPER. B) SUBMIT THREE COMPLETED DRAWING SETS TO ARCHITECT. ARCHITECT TO REVIEW AND PROVIDE OWNER WITH COPY. "AS-BUILT"

BOARD INFORMATION AVAILABLE, FINAL SWITCHING, ETC.

27) CLEANING:

26) INSPECTION: CONTRACTOR SHALL OBTAIN AND PAY FOR BOTH ROUGH AND FINAL UNDERWRITERS OR OTHER APPROVED INSPECTION AGENCY CERTIFICATE OF "ELECTRICAL INSPECTION". THESE CERTIFICATES SHALL BE PRESENTED WITH REQUEST FOR FINAL PAYMENT.

DURING CONSTRUCTION, CONTRACTOR SHALL REMOVE ALL DEBRIS AND

STORE AT LOCATION AS DIRECTED BY OWNER. NO ITEMS SHALL BE LEFT AS TO CAUSE A HAZARD DURING WORKING HOURS. COORDINATE WITH OWNER AREAS THAT WORK CAN BE DONE IN.

MARRANT ALL MATERIALS, EQUIPMENT AND INSTALLATION FOR A PERIOD OF ONE YEAR FROM DATE OF ACCEPTANCE BY OWNER.

29) SEE PI.I FOR ADDITIONAL RESPONSIBILITIES OF ELECTRICAL CONTRACTOR

30) SEE AI.3 FOR LIGHTING SPECIFICATIONS & LAYOUT.

IN RELATION TO PLUMBING SYSTEMS.

POWER & POS LEGEND

TERMINAL

ROUTER

SITE CONTROL

(SELF-MOUNTING)

RECEIPT PRINTER

BACK-OF-HOUSE PC

RADIANT ONLY

PREP PRINTER

VDU

FAX

UPS

SM

DTC

DTT

VS

DR

CD

MMS

CAM

OSB

SM

DMB

DMB

TEMP

DPB

VOIP

UPS

MODEM

SMITCH

ORDER TAKER

DRIVE THROUGH

VERIFONE SWITCH

PAYMENT TERMINAL

CASH DRAWER

COIN DISPENSER

MANAGER'S WORKSTATION

SECURITY SYSTEM CAMERA

PRICE CONFIRMATION DISPLAY

DIGITAL MENU BOARD SWITCH

DRIVE THRU EXTERIOR DIGITAL

OTT VOICE OVER-IP VOIP (PHONE)

(GROUND FAULT CIRCUIT INTERRUPTER)

DVR SECURITY SYSTEM

ORDER STATUS BOARD

DIGITAL MENU BOARD

TEMP WIRELESS DIAL UP

CONFIRMATION BOARD

DRIVE THRU ORDER

DRIVE THRU DIGITAL

SINGLE POLE SMITCH

DUPLEX RECEPTACLE

MOUNT @ 3'-2 1/2" AF

QUAD RECEPTACLE

TELEPHONE OUTLET,

DATA OUTLET, RJ45

VIDEO DISPLAY UNIT

JUNCTION BOX

RJ45, BOX

PRINTER

UG CONDUIT

BUMP BAR

GFCI GROUND FAULT CIRCUIT

NEMA RECEPTACLE WITH GFCI

INTERRUPTER RECEPTACLE

ISOLATED GROUND RECEPTACLE

COMBO POWER RECEPTACLE

PREVIEW BOARD

KIOSK SWITCH

MENU BOARD

TERMINAL

CONSOLE

TIMER

POINT OF SALES

VIDEO DISPLAY UNIT

AHARONIAN & ASSOCIATES INC. ARCHITECTS

310 George Washington Highway Suite 100 Smithfield, Rhode Island 0 2 9 1 7

T 401-232-5010

F 401-232-5080

WWW.ARCH-ENG.COM

<u>DISCLAIMER</u>

OWNERSHIP AND USE OF DOCUMENTS, DRAWINGS AND SPECIFICATIONS ARE INSTRUMENTS OF PROFESSIONAL SERVICE AND SHALL REMAIN THE PROPERTY OF THE ARCHITECT, THESE DOCUMENTS ARE NOT TO BE USED. IN WHOLE OR IN PART, FOR ANY OTHER PROJECTS OR PURPOSES OR BY ANY OTHER PARTIES THAN THOSE PROPERLY AUTHORIZED BY CONTRACT WITHOUT THE EXPRESS WRITTEN AUTHORIZATION OF THE ARCHITECT

REVISIONS

NUMBER REMARKS DATE

FOR CONSTRUCTION

PROJECT TITLE

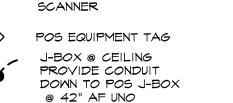
IMAGE: NEXTGEN WARM

PC# 307396

531 ISLINGTON STREET PORTSMOUTH, NH 0380

Rockingham County DRAWING TITLE

GENERAL ELECTRICAL NOTES



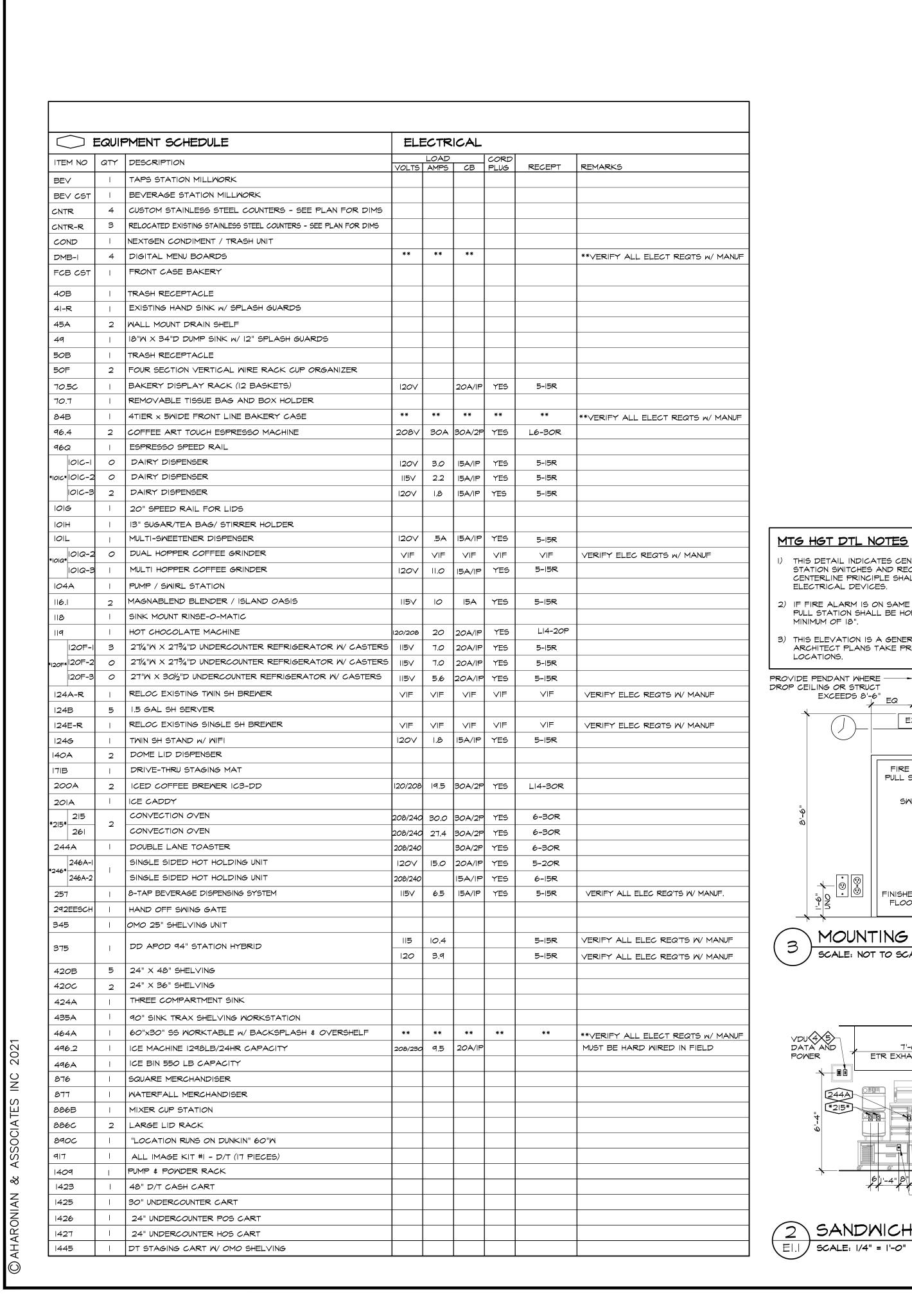
POINT OF SALE TERMINAL

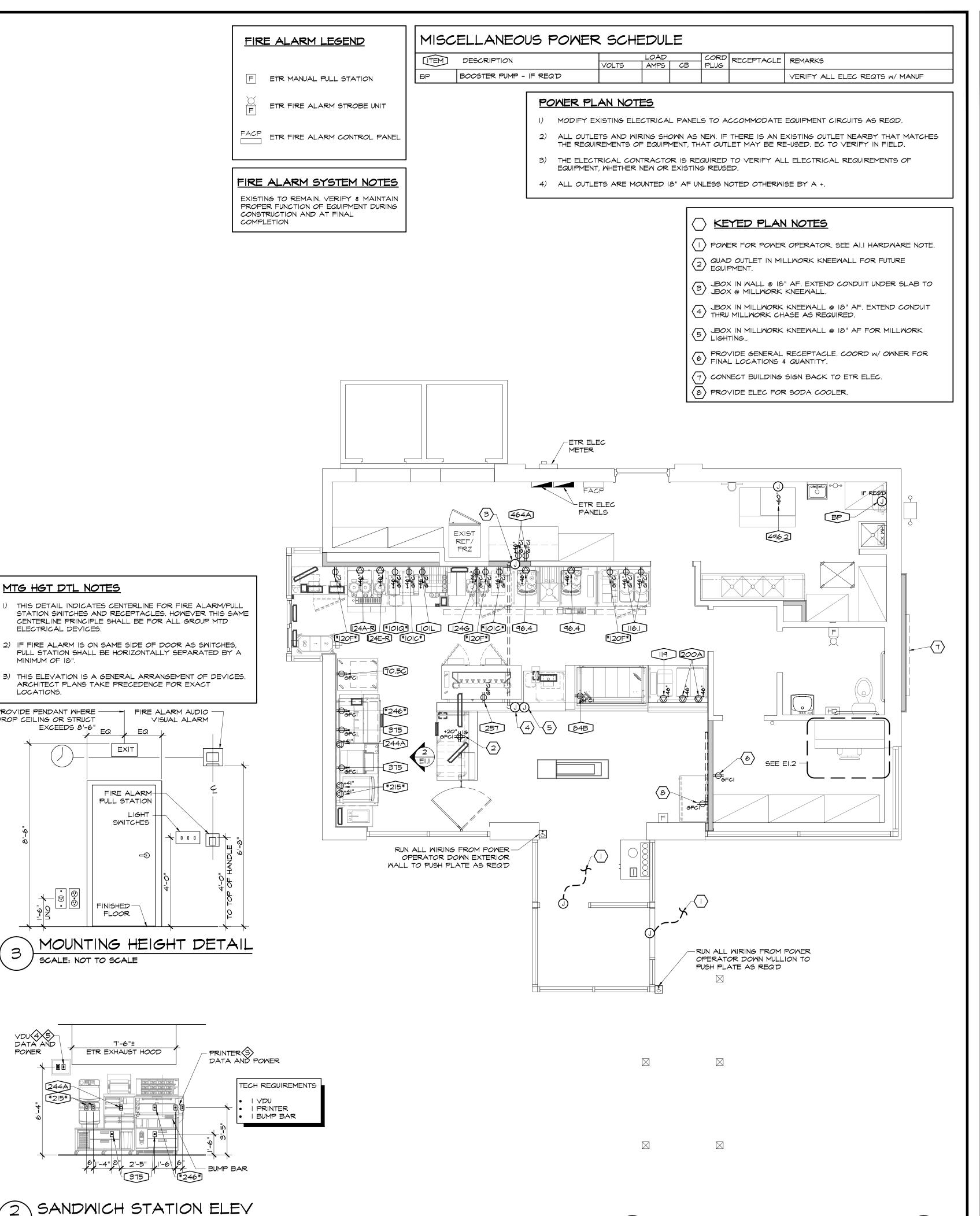
PROJ NO NOV 19, 202

DRAWING NUMBER

CHECKED BY

2105





EQ

EXIT

FIRE ALARM PULL STATION

SWITCHES

FINISHED -

ETR EXHAUST HOOD

SCALE: NOT TO SCALE

AHARONIAN & ASSOCIATES INC. ARCHITECTS

310 George Washington Highway Suite 100

Smithfield, Rhode Island 0 2 9 1 7 T 401-232-5010 F 401-232-5080

DISCLAIMER

WWW.ARCH-ENG.COM

OWNERSHIP AND USE OF DOCUMENTS, DRAWINGS AND SPECIFICATIONS ARE INSTRUMENTS OF PROFESSIONAL SERVICE AND SHALL REMAIN THE PROPERTY OF THE ARCHITECT. THESE DOCUMENTS ARE NOT TO BE USED, IN WHOLE OR IN PART, FOR ANY OTHER PROJECTS OR PURPOSES OR BY ANY OTHER PARTIES THAN THOSE PROPERLY AUTHORIZED BY CONTRACT WITHOUT THE EXPRESS WRITTEN AUTHORIZATION OF THE ARCHITECT.

REVISIONS NUMBER REMARKS DATE

FOR CONSTRUCTION

PC# 307396

IMAGE: NEXTGEN WARM PALETTE

531 ISLINGTON STREET PORTSMOUTH, NH 0380 Rockingham County

DRAWING TITLE POWER PLAN, SCHEDULES & DETAILS

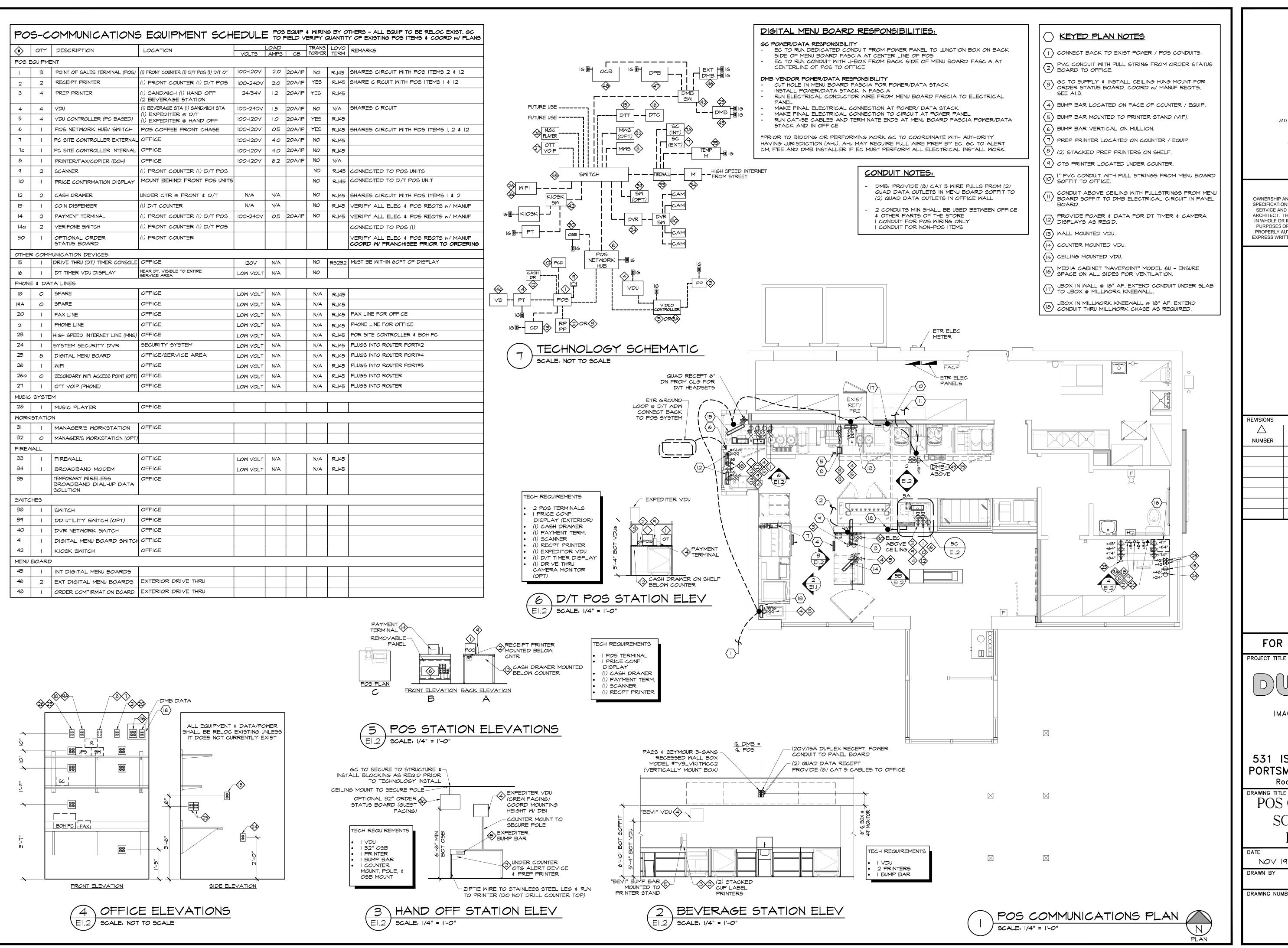
PROJ NO NOV 19, 2021 2105 CHECKED BY

DRAWING NUMBER

N

PLAN

POWER PLAN SCALE: 1/4" = 1'-0"





310 George Washington Highway Suite 100 Smithfield, Rhode Island

0 2 9 1 7 T 401-232-5010 F 401-232-5080 WWW.ARCH-ENG.COM

DISCLAIMER

OWNERSHIP AND USE OF DOCUMENTS, DRAWINGS AND SPECIFICATIONS ARE INSTRUMENTS OF PROFESSIONAL SERVICE AND SHALL REMAIN THE PROPERTY OF THE ARCHITECT. THESE DOCUMENTS ARE NOT TO BE USED, IN WHOLE OR IN PART, FOR ANY OTHER PROJECTS OR PURPOSES OR BY ANY OTHER PARTIES THAN THOSE PROPERLY AUTHORIZED BY CONTRACT WITHOUT THE EXPRESS WRITTEN AUTHORIZATION OF THE ARCHITECT

REVISIONS **NUMBER** REMARKS DATE

FOR CONSTRUCTION

PC# 307396 IMAGE: NEXTGEN WARM PALETTE

531 ISLINGTON STREET PORTSMOUTH, NH 0380° Rockingham County

POS COMM PLAN SCHEDULE & DETAILS

PROJ NO NOV 19, 2021 2105 CHECKED BY DRAWING NUMBER