# **Portsmouth, New Hampshire**

#### Water & Sewer Rate Study April 2006

Weston & Sampson Engineers, Inc. in association with Woodcock & Associates, Inc.

Portsmouth, New Hampshire Water & Sewer Rate Study April 2006

> Patrick J. Connelly, P.E. Weston & Sampson Engineers, Inc. *and* Christopher P.N. Woodcock Woodcock & Associates, Inc.

## Purpose of Water & Sewer Rate Study

- Review and update both water and sewer rate structure and rates (previous rate study was in 1995)
- Assure rate structures promote sustainable water & sewer practices
- Assure equitable sharing of water and sewer costs
- Assure capability to pay for needed improvements and operations

Weston & Sampson in association with Woodcock & Asso<mark>ciates</mark>

#### Providing Safe, Sufficient, Reliable, Sustainable and Equitable Water and Sewer Infrastructure...



#### ... is hard to reach.

#### **Capital Improvement Needs**


- Increasing Water Quality Regulations
- Increasing Water & Sewer Demands
- Reliability & Security of Water Sources, Treatment Plant and Distribution System
- Reliability & Security of Sewerage Collection and Treatment System

#### Water Quality Regulations Federal Safe Drinking Water Act

- Disinfectants/Disinfection Byproducts Rule, Stages 1 & 2 (D/DBPR)
- Enhanced Surface Water Treatment Rule (ESWTR)
- Long Term 2 ESWTR (LT2ESWTR)
- Groundwater Rule (GWR)
- Filter Backwash Rule (FBR)
- Lead and Copper Rule (LCR)
- Total Coliform Rule (TCR)

Weston & Sampson in association with Woodcock & Asso<mark>ciates</mark>

# Capital Improvement Needs



# Water

#### **Capital Improvement Needs**

- Waterline Replacement
- Water Source Augmentation
- Madbury Water Treatment Plant
- Residuals Management and Solids Handling
- Storage Tank Replacements
- New Storage Tank and Pressure Improvements

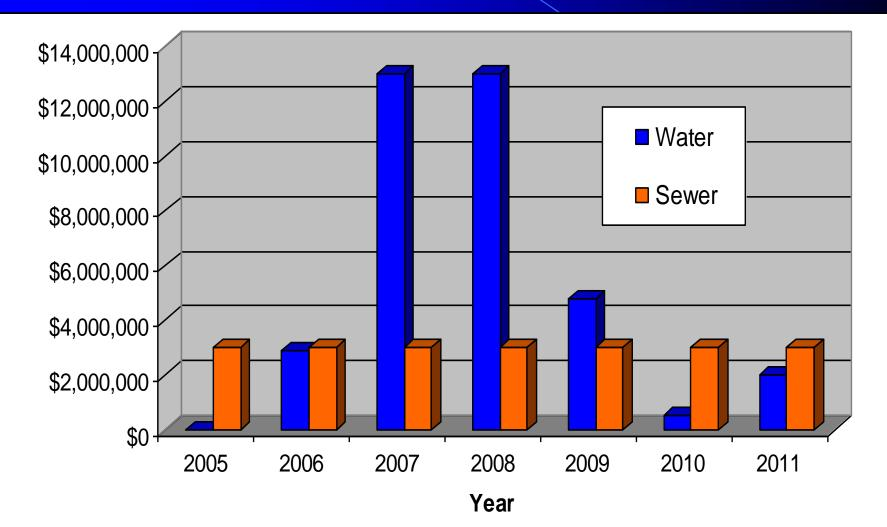


#### **Capital Improvement Needs**

- Combined Sewer Overflow Long Term Control Plan (LTCP)
- Sewer Collection System Improvements
- Wastewater Treatment Plant Improvements
  - Peirce Island plant upgrade
  - Pease plant upgrade

Weston & Sampson in association with Woodcock & Asso<mark>ciates</mark>

### Water & Sewer Capital Improvement Project Timeline



# Water & Sewer Rates and Rate Structure



# Rate Structure Design Issues

- Capital Improvements Plan
- Anticipated Growth (Impact Fees)
- Use of Reserves
- Control Rate Increases
- Minimize Spikes in Rates
- Consider Rate Structure & Funding Alternatives

# Rate Structure Funding Alternatives

- Two-Step Rate Structure (increasing block rate)
- Second Meter Irrigation Rates
- Seasonal Rates
- Higher Bulk/Wholesale Rates outside Portsmouth
- Eliminate Minimum Water Charge
- Fire Protection Charges
- New Water Connection Fee / Impact Fee
- Field Service & Office Charges
- SRF Loans & Grants
- Public/Private Partnerships

#### **2006 Water & Sewer Rates**

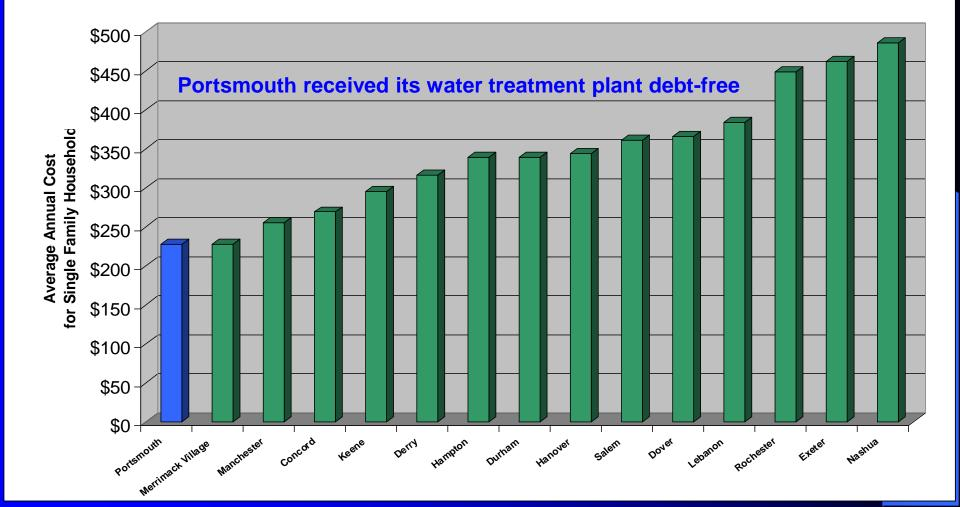
- Water Rate = \$1.67 per 100 cubic feet (ccf)
- Average Cost for Single-Family Household = \$232 per year
- Sewer Rate = \$4.70 per 100 cubic feet (ccf)
- Average Cost for Single-Family Household = \$564 per year

(100 cubic feet of water = 748 gallons)

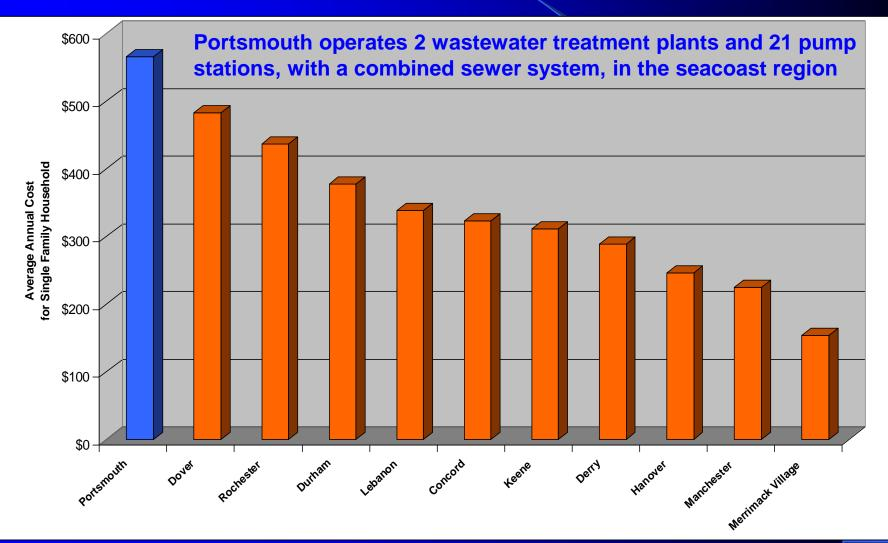
# How do Portsmouth's Water & Sewer Rates compare with other communities?



# Comparison of <u>Water</u> Rates with Other Communities



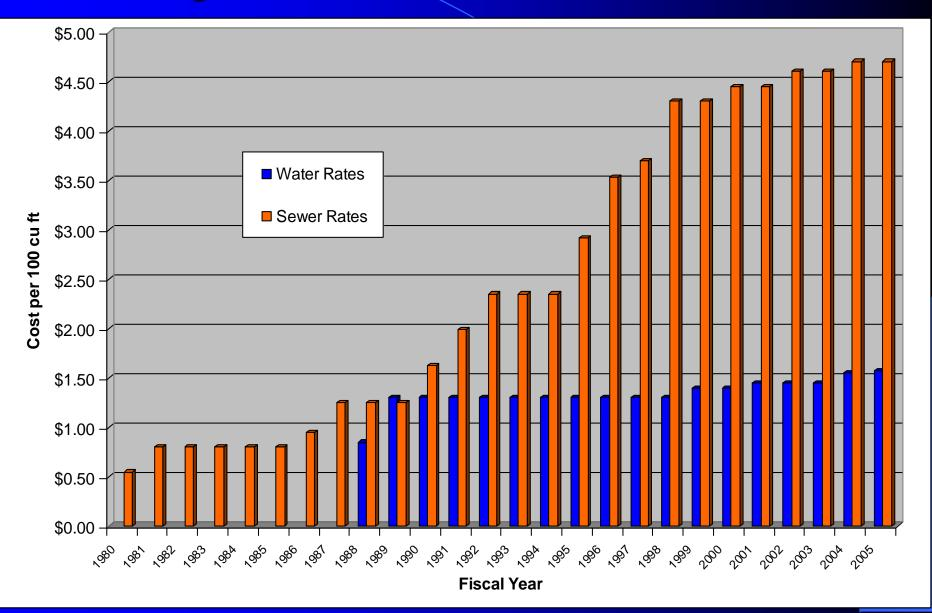
# Comparison of <u>Sewer</u> Rates with Other Communities



# How have Portsmouth's Water & Sewer Rates increased in the past?



## **History of Water & Sewer Rates**



# What does the Water & Sewer Rate Study Recommend?



#### **Recommendations for Water**

- Two-Step Rate Structure (increasing block rate)
- Higher Rates for Second Meter Irrigation
- Higher Bulk/Wholesale Rates outside Portsmouth
- Eliminate Minimum Use (pay for water that is actually used)
- Impact Fee / New Connection Fees
- Maintain Reserves at approx. 25% of Costs
- Obtain SRF Loans & Grants when available
- Opportunities for Public/Private Partnerships

Weston & Sampson in association with Woodcock & Asso<mark>ciates</mark>

### Anticipated Water Rates based on Recommendations Water Rates (\$ per 100 cubic feet)

Year	<u>0 – 800 cf / month</u>	<u>&gt; 800 cf / month</u>
2005	\$ 1.57	\$ 1.57
2006	\$ 1.67	\$ 1.67
2007 *	\$ 2.02	\$ 2.19
2008	\$ 2.38	\$ 2.57
2009	\$ 2.78	\$ 3.01
2010	\$ 3.28	\$ 3.55
2011	\$ 3.62	\$ 3.92
2012	\$ 3.79	\$ 4.10

\* If the new rate structure is implemented in 2007

#### Annual Water Cost based on Recommendations

**Projected Annual Water Costs for an average single-family household \*** 

Year	<u>Current</u>	<b>Recommended</b>
2005	\$ 223	
2006	\$ 232	
2007 **		\$ 290
2008		\$ 341
2009		\$ 399
2010		\$ 471
2011		\$ 520
2012		\$ 544

\* Based on using approx. 7,500 gallons per month

\*\* If the new rate structure is implemented in 2007

## Recommendations for Sewer

- Two-Step Rate Structure (increasing block rate)
- Higher Bulk/Wholesale Rates outside Portsmouth
- Impact Fee / New Connection Fees
- Increase BOD / TSS wastewater strength surcharge
- Maintain Reserves at approx. 25% of Costs
- Obtain SRF Loans & Grants when available
- Opportunities for Public/Private Partnerships

Weston & Sampson in association with Woodcock & Asso<mark>ciates</mark>

### Anticipated Sewer Rates based on Recommendations Sewer Rates (\$ per 100 cubic feet)

Year	<u>0 – 800 cf / month</u>	<u>&gt; 800 cf / month</u>
2005	\$ 4.70	\$ 4.70
2006	\$ 4.70	\$ 4.70
2007 *	\$ 4.75	\$ 5.51
2008	\$ 5.25	\$ 6.09
2009	\$ 5.83	\$ 6.75
2010	\$ 6.49	\$ 7.52
2011	\$ 7.19	\$ 8.34
2012	\$ 7.39	\$ 8.57

\* If the new rate structure is implemented in 2007

#### Annual Sewer Cost based on Recommendations

Projected Annual Sewer Costs for an average single-family household \*

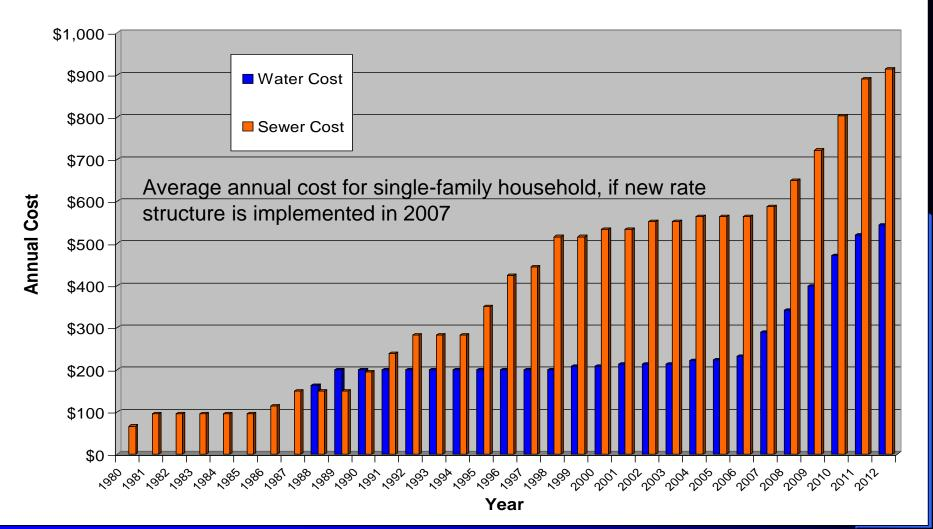
Year	<u>Current</u>	<b>Recommended</b>
2005	\$ 564	
2006	\$ 564	
2007 **	e de la companya de l	\$ 588
2008		\$ 650
2009		\$ 722
2010		\$ 804
2011		\$ 890
2012		\$ 915

\* Based on using approx. 7,500 gallons per month

\*\* If the new rate structure is implemented in 2007

#### Annual Water & Sewer Costs for Average Single-Family Household

(Average Annual Costs are based on approx. 7,500 gallons per month of water usage)



## Impact Fee / New Water Connection Fee

- One-time charge to new connections
- Also known as "Connection Fee" or "System Development Charge"
- Typically used to help pay for capital projects related to growth
- Fees must be consistent, defensible and proportionate to the proposed impact of the new connection
- Fees are often based on water meter size

# Implementation Timeline for Recommendations

- Impact fees -- immediately
- Ordinance changes by January 2007
- New rate structure FY2008 Budget
- Rate increases FY2008 Budget











Weston & Sampson in association with Woodcock & Asso<mark>ciates</mark>