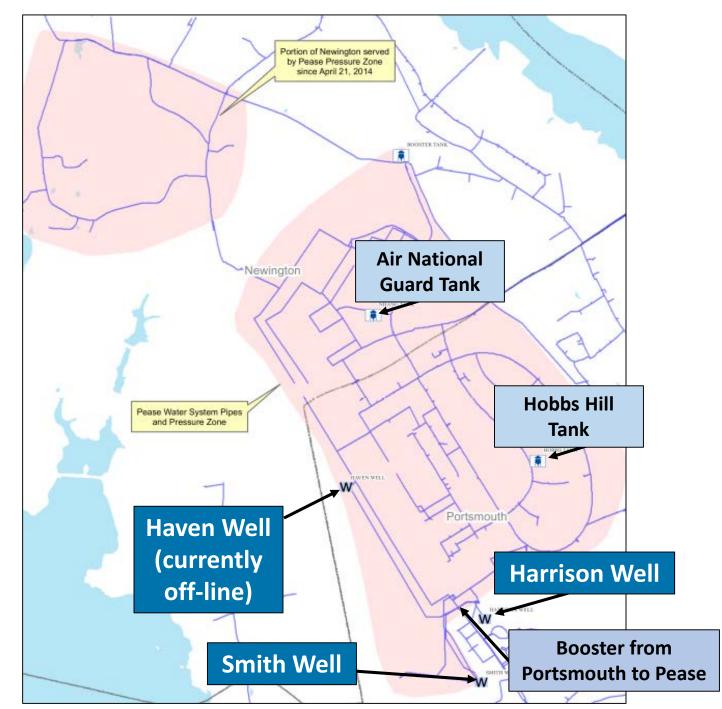




#### Pease Tradeport Water System: Drinking Water Treatment System Update Weston & Sampson with the City of Portsmouth

Pease RAB March 22, 2017 Pease Tradeport Water System


- 3 Wells
- 2 Storage Tanks
- Booster from Portsmouth to Pease
- 30 Miles of water main
- 0.4 to 1.0 Million Gallons per Day Usage



## Well Treatment – Progress

- Preliminary Design Complete (Feb. 2016)
- Piloting Complete (Sept. 2016)
  - Pilot Report on City Website
- Demonstration filters for Harrison and Smith Wells Current (Online Sept. 2016)
- Additional preliminary design and assessment of other municipal treatment systems – Current
- ECT<sub>2</sub> performing a pilot study on resins Current
- Design of treatment system upgrades for all three wells (8 to 12 months) – Pending next agreement with Air Force
- Construction start Anticipated in late 2017

#### Harrison/Smith Well Filters



### Filter Performance


- Sampling for PFASs utilizing the same method and laboratory as the Air Force's sampling (Maxxam Analytics)
- 11 rounds of sampling since September 22, 2016
  - PFOS ND (Non Detect is <  $0.0033 \mu g/L$ )
  - PFOA ND (Non Detect is <0.0053  $\mu$ g/L)
- Over 8,000 Bed Volumes tested (roughly 42,000,000 gallons)
- Recent retesting of the Haven Well for water quality considerations

## Filter Performance Summary

Sample	PFOA (ppb)	PFOS (ppb)	Combined (ppb)
Harrison (average – since Sept. 2016)	0.003 (ND)	0.0235	0.027
Smith (average)	0.0015 (ND)	0.011	0.013
Carbon Filters (11 sample rounds)	ND	ND	ND

ppb = parts per billion =  $\mu g/L$ 

#### City Website (http://www.cityofportsmouth.com/publicworks/phwn.html) Well sample results and information



# Looking Ahead

- Continued sampling and assessment of Harrison/Smith filter performance
- Evaluation of available system data throughout the U.S.
- Explore other potential treatment technologies
- Basis of Design to be submitted in May
- Continued monitoring of PFCs in wells (Air Force)
- Aquifer mitigation work (Air Force project)

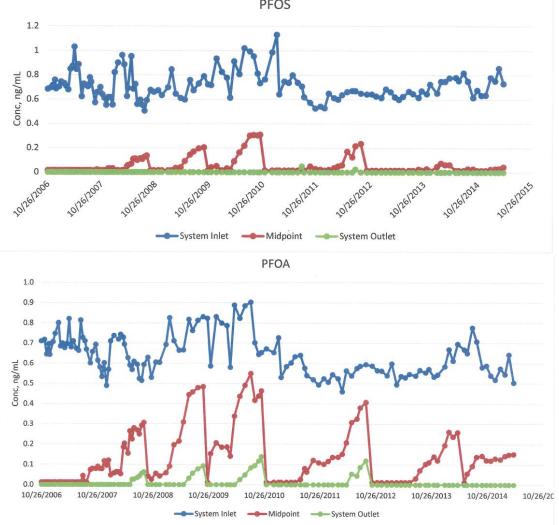
# Similar systems around the U.S.

- Research on municipal drinking water systems with the same general groundwater quality indicates GAC as the preferred treatment alternative
  - GAC only 9/13 utilities
  - GAC and resin 1/13 utilities
  - Point of use (carbon) 1/13 utilities
  - No treatment 1/13 utilities
  - No information 1/13 utilities
- No readily available data on the long term effectiveness of alternative media
- Preliminary performance data on some resin media

#### Similar systems around the U.S.

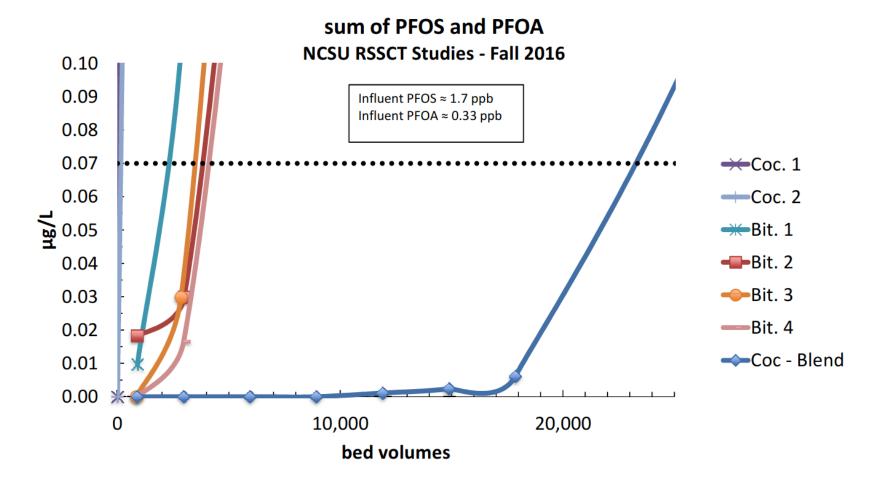
- Aqua America System (PA) All PFAS<0.07  $\mu$ g/L No treatment
- Barnstable (MA) PFOA: 0.18 μg/L, PFOS: 0.11 μg/L Carbon Filters, In Design
- Bennington (VT) PFOA: 1.0 μg/L Point of Use, 2016
- Hoosick Falls (NY) PFOA: 0.45 μg/L Carbon Filters, 2016
- Horsham (PA) PFOS:1.0 μg/L Carbon and Resin Filters, 2016
- Issaquah (WA) PFOS: 0.40 μg/L, PFHxS: 0.18 μg/L Carbon Filters, 2016
- Little Hocking (OH) PFOA:0.37-21 μg/L Carbon Filters, 2007
- Merrimack Valley District (NH) PFOA: 0.09 μg/L Carbon Filters, In Design
- New Castle (DE) PFOS:2.3 μg/L, PFOA:0.44 μg/L Carbon Filters, 2016
- **Oakdale (MN)** PFBA:1.7 μg/L, PFOS:0.71 μg/L, PFOA:0.64 μg/L Carbon Filters, 2006
- Oatman (AZ) PFOS:0.30  $\mu$ g/L, PFOA:0.032  $\mu$ g/L No information
- Suffolk County Water Authority (NY) PFOS:1.7 μg/L, PFOA:0.33 μg/L Carbon Filters, 2016
- West Morgan-East Lawrence (AL) PFOA: 0.15 μg/L, PFOS: 0.12 μg/L Carbon Filters, 2016

# Full Scale GAC Treatment (Oakdale, MN)



Note: ng/mL=µg/L=ppb

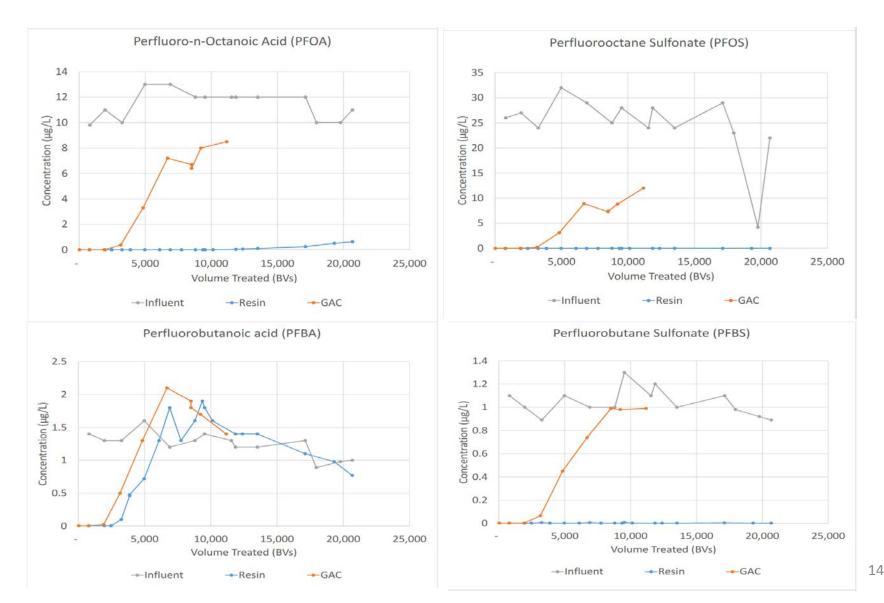
# Carbon Comparison Pilot Study (SCWA, NY)



# Coconut GAC Treatment (Western State)

Full Scale Coconut GAC Treatment 1 0.9 0.8 0.2 0.1 0 6/29/2016 8/18/2016 10/7/2016 11/26/2016 3/6/2017 5/10/2016 1/15/2017 ——— Treated (PFBS, PFHpA, PFHxS, PFNA, PFOS, PFOA)

# Site 8 Resin Pilot (Preliminary Results)



#### Questions Submitted to the City Prior to Meeting



Weston & Sampson

- Q: What is the influent and effluent data for ALL PFCS in the Smith & Harrison wells since the GAC filters were installed? This detailed info should be provided in a clear and concise way, all on the same document/chart. And this info should be posted on the city's website moving forward in the same spreadsheet with influent data on one line and effluent data on the line underneath for people to see how effective the filters are working. The community should not have to look in two different places to see pre and post treatment data.
- A: The following slides provide a summary.

#### Pease PFC Demonstration Project Data

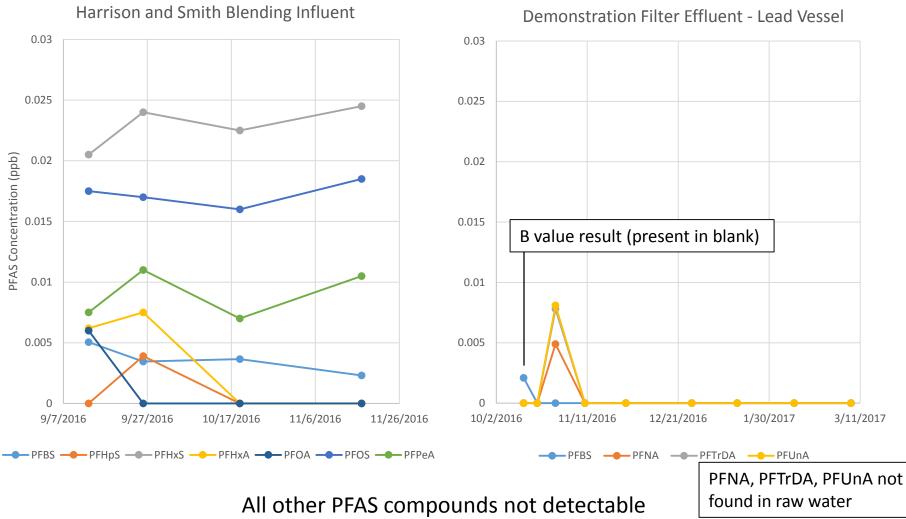
between  between <t< th=""><th></th><th><u> </u></th><th></th><th></th><th colspan="5"></th><th>-</th><th><u> </u></th><th></th><th></th><th colspan="2"></th><th colspan="7"></th></t<>		<u> </u>								-	<u> </u>																
between  between <t< th=""><th></th><th>Sample ID</th><th>Collection Date</th><th>Fluorotelomer (6:2 FTS</th><th>:2 Fluorotelomer (8:2 FTS</th><th>N-Ethyl perfluorooctane sulfonamide (EtFOSA)</th><th>N-Ethyl perfluorooctane sulfonamidoethanol (EtFOSE)</th><th>N-Methyl Perfluorooctane Sulfonamide (MEFOSA)</th><th>hyl Perfluoro nidoethanol</th><th>utanesulfonic (PFBS)</th><th>Perfluorobutanoic acid (PFBA)</th><th>Perfluorodecane sulfonate (PFDS)</th><th>orodecanoic acid</th><th>Perfluorododecanoic acid (PFDoA)</th><th>oheptane s (PFHpS)</th><th>luoroheptanoic ( (PFHpA)</th><th>rohexanesulfonic (PFHxS)</th><th>fluorohexanoic ac (PFHxA)</th><th>acid</th><th><u>.</u></th><th>ooctane sulfonami (PFOSA)</th><th>rooctanesulfonic (PFOS)</th><th>Perfluoropentanoic acid (PFPeA)</th><th>loic</th><th>Perfluorotridecanoic acid (PFTrDA)</th><th></th><th>PFOS+PFOA</th></t<>		Sample ID	Collection Date	Fluorotelomer (6:2 FTS	:2 Fluorotelomer (8:2 FTS	N-Ethyl perfluorooctane sulfonamide (EtFOSA)	N-Ethyl perfluorooctane sulfonamidoethanol (EtFOSE)	N-Methyl Perfluorooctane Sulfonamide (MEFOSA)	hyl Perfluoro nidoethanol	utanesulfonic (PFBS)	Perfluorobutanoic acid (PFBA)	Perfluorodecane sulfonate (PFDS)	orodecanoic acid	Perfluorododecanoic acid (PFDoA)	oheptane s (PFHpS)	luoroheptanoic ( (PFHpA)	rohexanesulfonic (PFHxS)	fluorohexanoic ac (PFHxA)	acid	<u>.</u>	ooctane sulfonami (PFOSA)	rooctanesulfonic (PFOS)	Perfluoropentanoic acid (PFPeA)	loic	Perfluorotridecanoic acid (PFTrDA)		PFOS+PFOA
between two weed in the serie of t	USEPA Health Advisory (HA):		-	-	-	-	-	-	-	-	-	-	-	-	-	-	-	0.07	-	-	0.07	-	-	-	-	0.07	
network  i  1 3 mode  1.0  1.0  1.0  1.0  0.00  0.000 </th <th>Method</th> <th>d Detectio</th> <th>n Limit (MDL)</th> <th>0.0065</th> <th>0.0055</th> <th>0.0053</th> <th>0.0049</th> <th>0.0040</th> <th>0.0061</th> <th>0.0019</th> <th>0.0066</th> <th>0.0043</th> <th>0.0066</th> <th>0.0057</th> <th>0.0036</th> <th>0.0047</th> <th>0.0040</th> <th>0.0046</th> <th>0.0053</th> <th>0.0046</th> <th>0.0058</th> <th>0.0033</th> <th>0.0036</th> <th>0.0052</th> <th>0.0032</th> <th>0.0037</th> <th></th>	Method	d Detectio	n Limit (MDL)	0.0065	0.0055	0.0053	0.0049	0.0040	0.0061	0.0019	0.0066	0.0043	0.0066	0.0057	0.0036	0.0047	0.0040	0.0046	0.0053	0.0046	0.0058	0.0033	0.0036	0.0052	0.0032	0.0037	
Seen Mon  See Mon	Reporte	d Detectio	on Limit (RDL)	0.020	0.020	0.020	0.020	0.020	0.020	0.020	0.020	0.020	0.020	0.020	0.020	0.020	0.020	0.020	0.020	0.020	0.020	0.020	0.020	0.020	0.020	0.020	
Intrace viel  2  28-set-16  60  Mo  Mo <th>Harrison Well</th> <th></th> <th>13-Sep-16</th> <th>ND</th> <th>ND</th> <th>NA</th> <th>NA</th> <th>NA</th> <th>NA</th> <th>0.0029 B</th> <th>ND</th> <th>NA</th> <th>NA</th> <th>NA</th> <th>ND</th> <th>ND</th> <th>0.0260 E</th> <th>3 0.0071 J</th> <th>0.006 J</th> <th>ND</th> <th>ND</th> <th>0.022 B</th> <th>0.008 B</th> <th>NA</th> <th>NA</th> <th>NA</th> <th>0.028</th>	Harrison Well		13-Sep-16	ND	ND	NA	NA	NA	NA	0.0029 B	ND	NA	NA	NA	ND	ND	0.0260 E	3 0.0071 J	0.006 J	ND	ND	0.022 B	0.008 B	NA	NA	NA	0.028
best  best <th< th=""><th>Smith Well</th><th></th><th>19-Sep-16</th><th>ND</th><th>ND</th><th>NA</th><th>NA</th><th>NA</th><th>NA</th><th>0.0072 J</th><th>0.0067 J</th><th>NA</th><th>NA</th><th>NA</th><th>ND</th><th>ND</th><th>0.0150</th><th>J 0.0053 J</th><th>0.006 J</th><th>ND</th><th>ND</th><th>0.013 J</th><th>0.007 J</th><th>NA</th><th>NA</th><th>NA</th><th>0.019 J</th></th<>	Smith Well		19-Sep-16	ND	ND	NA	NA	NA	NA	0.0072 J	0.0067 J	NA	NA	NA	ND	ND	0.0150	J 0.0053 J	0.006 J	ND	ND	0.013 J	0.007 J	NA	NA	NA	0.019 J
Image: Net in the ories  Net  Net  Net	Harrison Well		26-Sep-16	ND		NA	NA	NA	NA	0.0040	ND	NA	NA	NA	0.0042 J	ND	0.0340	0.0100 J	ND	ND	ND	0.024	0.014 J	NA	NA		0.024
best  best  i i  i  i <th>Smith Well</th> <th></th> <th></th> <th>ND</th> <th>ND</th> <th>NA</th> <th>NA</th> <th>NA</th> <th>NA</th> <th>0.0029 J</th> <th>ND</th> <th></th> <th>NA</th> <th>NA</th> <th>0.0036 J</th> <th>ND</th> <th>0.0140</th> <th>J 0.0050 J</th> <th>ND</th> <th>ND</th> <th>ND</th> <th>0.010 J</th> <th>0.008 J</th> <th>NA</th> <th>NA</th> <th></th> <th>0.010 J</th>	Smith Well			ND	ND	NA	NA	NA	NA	0.0029 J	ND		NA	NA	0.0036 J	ND	0.0140	J 0.0050 J	ND	ND	ND	0.010 J	0.008 J	NA	NA		0.010 J
Name  Intervented  No.  No. No. No.			-					NA								0.0057		0.0059 J							NA		0.022
Sinter Streps  Sinter S	Smith Well			ND		NA	NA	NA	NA	0.0035 J		NA	NA	NA	ND		0.0130			ND	ND	0.010 J	0.005 J	NA	NA	NA	0.010 J
Image: Network with with with with with with with with	Harrison Well		17-Nov-16			NA	NA	NA	NA	0.0026	0.0072 J		NA	NA		0.0059	J 0.0350		0.006 J			0.026	0.013 J	NA	NA		0.032
Shift Weth  Ind  Ind Ind  Ind  I	Smith Well		17-Nov-16	ND	ND	NA	NA	NA	NA	0.0020 J	ND	NA	NA	NA	ND	ND	0.0140	J ND	ND		ND	0.011 J	0.008 J	NA	NA	NA	0.011 J
Shim Wate (op)  Vis  Vis Vis  Vis  <			-																								0.034
Phier 2 Effuent  St  22 Sep-16  ND  ND<	Smith Well			ND	ND	NA	NA	NA	NA	ND	ND	NA	NA	NA	ND	ND	0.0150	J 0.0065 J	ND	ND	ND	0.012 J	0.0059 J	NA	NA	NA	0.012 J
Phi 2  Obs Out-16  ND							-											-									0.012 J
Price 2 Bfluert  PV1-25  IAD		S1																									ND
Phi 1 - 25  Pl - 25  1 + Oc - 16  ND  ND ND  ND  ND																											
Pite 1 Bflief  Pit-100  14-Oct-16  ND																	-										ND
File 2 2fluer  PV-200  14-Oct-16  ND  N																											ND
Flier 1 25%  P1 25  20 - Oct 16  ND																											ND
Filter 2 Huent  V2-10  O2-Oct-16  ND  N	Filter 1 - 25%	_		ND	ND	ND	ND	ND	ND	ND	ND	ND	ND	ND	ND	ND	ND	ND	ND	ND	ND	ND	ND	ND	ND	ND	ND
Filter 1-25%  P1-22  28-Oct-16  ND  ND<	Filter 1 Effluent	PV1-100	20-Oct-16	ND	ND	ND	ND	ND	ND	ND	ND	ND	ND	ND	ND	ND	ND	ND	ND	ND	ND	ND	ND	ND	ND	ND	ND
Filter 1  Ph1  28-Oct-16  ND	Filter 2 Effluent	PV2-100	20-Oct-16	ND	ND	ND	ND	ND	ND	ND	ND	ND	ND	ND	ND	ND	ND	ND	ND	ND	ND	ND	ND	ND	ND	ND	ND
Filter 2 Effluent  V2-100  28-Oct-16  ND  <	Filter 1 - 25%	PV1-25	28-Oct-16	ND	ND	ND	ND	ND	ND	ND	ND	ND	ND	0.0082 J	ND	ND	ND	0.0062 J	ND	0.0052 J	ND	ND	ND	ND	0.0082 J	0.0084 J	ND
Filter 1-25%  PV1-25  10-Nov-16  ND	*****														-												ND
Filter 1 Efflore  PV1-100  10-Nov-16  ND  <	-					140					· · · · ·				· · · · ·		-		110	THE .					140		ND
Filter 1-25%  PV1-25  28-Nov-16  ND																											
Filter 1 Efflower  PV1-100  28-Nov-16  ND							-																				ND
Filter 1-25%  PV1-25  27-Dec-16  ND																											ND
Filter 1 Effluent  PV1-00  27-Dec-16  ND  <							_																				ND
Filter 1-25%  PV1-25  16-Jan-17  ND																											ND
Filter 1-25%  PV1-25  10-Feb-17  ND				ND	ND	ND	ND	ND	ND		ND	ND		ND	ND		ND	ND	ND	ND	ND	ND	ND	ND	ND	ND	ND
Filter 1 Effuent  PV1-00  10-Feb-17  ND  ND <t< th=""><th>Filter 1 Effluent</th><th>PV1-100</th><th>16-Jan-17</th><th>ND</th><th>ND</th><th>ND</th><th>ND</th><th>ND</th><th>ND</th><th>ND</th><th>ND</th><th>ND</th><th>ND</th><th>ND</th><th>ND</th><th>ND</th><th>ND</th><th>ND</th><th>ND</th><th>ND</th><th>ND</th><th>ND</th><th>ND</th><th>ND</th><th>ND</th><th>ND</th><th>ND</th></t<>	Filter 1 Effluent	PV1-100	16-Jan-17	ND	ND	ND	ND	ND	ND	ND	ND	ND	ND	ND	ND	ND	ND	ND	ND	ND	ND	ND	ND	ND	ND	ND	ND
Fitter 1 - 25% PV1-25 07-Mar-17 ND	Filter 1 - 25%	PV1-25	10-Feb-17	ND	ND	ND	ND	ND	ND	ND	ND	ND	ND	ND	ND	ND	ND	ND	ND	ND	ND	ND	ND	ND	ND	ND	ND
	Filter 1 Effluent	PV1-100	10-Feb-17	ND	ND	ND	ND	ND	ND	ND	ND	ND	ND	ND	ND	ND	ND	ND	ND	ND	ND	ND	ND	ND	ND	ND	ND
Filter 1 Effuent [PV1-100] 07-Mar-17] ND   ND   ND   ND   ND   ND   ND   ND			-																								ND
	Filter 1 Effluent	PV1-100	07-Mar-17	ND	ND	ND	ND	ND	ND	ND	ND	ND	ND	ND	ND	ND	ND	ND	ND	ND	ND	ND	ND	ND	ND	ND	ND

Notes:

Grey text indicates the parameter was not analyzed or not detected. All concentrations in µg/L - micrograms per liter (ppb) J - The result is an estimated value. B - Detected in Blank.

USEPA - Environmental Protection Agency NA - Not Analysed or Not Applicable ND - Not detected — - No Health Advisory available - Denotes 'B' value, detected in blank - Denotes raw water influent sample - Denotes short chain compound

## Influent and Effluent Charts



New Hampshire Health Advisory of 0.07 ppb combined PFOS+PFOA

- Q: Will the Haven well also be using GAC? Or are there plans for another treatment alternative? And when can the community anticipate the Haven well will be back online?
- A: Recently obtained two more sets of samples on Haven
  - Results are shown in the previous graph and table
  - Additional data on the UCMR constituents is provided in a handout
  - WSE is evaluating any modifications or additions to GAC filtration system, however, GAC will be an integral component of the final treatment process.
  - Haven Well will not be turned on until the full treatment plant is constructed, mid- to late-2018 at the earliest.

- Q: If the standards for PFOS, PFOA, and other PFCs lower in the future (and they may given current pending state legislation and ongoing science), how will the city and Air Force respond to the new standards? How will that impact the current treatment systems?
- A: The basis of the current treatment design would not be impacted by reasonable changes or lowering of the water quality standards
  - Lower standards would result in more frequent carbon changeouts.
  - The City will continue to work with the State and the EPA in holding the Air Force to their commitment to providing aquifer restoration and returning the 3 wells to their usable capacity.

- Q: Are the GAC filters filtering out short chain PFCs? Concerns were raised this summer that GAC was not effective on short chain PFCs. Although the short chain PFCs do not have PHAs associated with them (yet), the community is concerned that they are possibly being exposed to PFCs that aren't being filtered through their drinking water on Pease. Keep in mind the Pease population already has high levels of PFCs in their blood and want to prevent any additional exposure to ALL PFCs in their drinking water regardless of PHAs.
- A: The current GAC media in the filters is removing all PFAS (long- and short-chain) to non-detect levels.
  - A variety of GAC media are being tested and reviewed to optimize PFAS removals and carbon bed life. The final design and operating criteria (i.e. filter media changeout frequency) will intend to treat and remove PFAS in the most effective and efficient manner.
  - The intent of the final design is to assure that all water will meet EPA and NHDES drinking water standards.

- Q: What are the levels of ALL PFCs being detected at the tap samples since the GAC filters were installed?
- A: We are only measuring water after treatment, not at the tap. The Air Force has discontinued that sampling program since the GAC filters went online.
  - All water samples leaving the filters are at non-detect levels.

• **Q**: Given all the contaminants found in the ground water outside site 39/Building 227 (PCE, TCE, DCE, 1,4 dioxane), how could those possibly impact the drinking water wells? And how far away is site 39 to the Smith, Harrison, and Haven wells?

and

- **Q**: Is it too risky to turn the Haven well back on post treatment given the significant contamination and history of contamination?
- A: The Haven Well water quality, absent the PFAS concentrations, meets all current standards.
- The Haven Well and the treatment system will be a very closely monitored source, not only at the well but through a surrounding sentry well monitoring network.
- Continued cleanup efforts are being designed for a continual water quality improvement. This approach has been successfully applied to a multiple plume restoration issue at Otis AFB on Cape Cod.
- Approximate distance between site 39 and wells:
  - Haven: 0.25 miles
  - Harrison: 1.0 miles
  - Smith: 1.3 miles

• **Q**: Have other potential well sites/water source alternatives been explored instead of re-opening the Haven well?

• A: The City's 2012 Water System Master Plan addressed long-range water supply need through:

1 – Integrated management of surface and groundwater supplies to optimize water sustainability

2 – Water efficiency efforts – outreach, water efficiency rebates, rate structures to promote efficiency

3 – **Upgrades to existing Madbury well field** - including the replacement of Well 4 and current permitting of Well 5

4 – Additional groundwater supply - The next phase of this work will be to test wells after this summer at a location that has been identified as a potential large groundwater withdrawal site. If this water is found to be adequate both in quality and quantity then the City will proceed with the next phase of the project – a Large Groundwater Withdrawal Permit.

#### Thank You



