

City of Portsmouth
Weston & Sampson's Design Studio
Gene Bolinger, RLA
Cheri Ruane, RLA







Today's Presentation

- 1. Introduction
- 2. The Preferred Plan
- 3. Usage & Capacity
- 4. Costs & Funding
- 5. Phasing
- 6. Conclusion







1. Introduction

- A. The Master Plan
- B. A Park First Approach





The Master Plan | What it Means?

- What it represents? | What it doesn't represent?
 - And what happens next?





Park First Approach

A waterfront park for the people of Portsmouth





A waterfront park for the people of Portsmouth







A waterfront park for the people of Portsmouth







A venue for all arts









• A venue for all arts







• A venue for all arts





• A venue for all arts








Front line defense to the impacts of climate change





Front line defense to the impacts of climate change







Front line defense to the impacts of climate change







Design Tenets

- 1. Recognition of City-owned nature of the park
- 2. Use "for park and recreational purposes" per the trust
- 3. Pedestrian through-route accessibility at all times
- 4. Maximize waterfront connection
- 5. Integrate coastal resilience/adaptation strategies
- 6. Maintain and enhance maritime historical connection
- 7. Integrate into the neighborhood
- 8. Ensure presence for theater, dance, music and visual arts (including public art)
- 9. Maintain different areas for a variety of park experiences
- 10. Plan for gatherings (informal and formal)
- 11. Maintain a Public Forum area
- 12. Include meaningful invitations for youth to play






Prescott Park Master Plan







Prescott Park







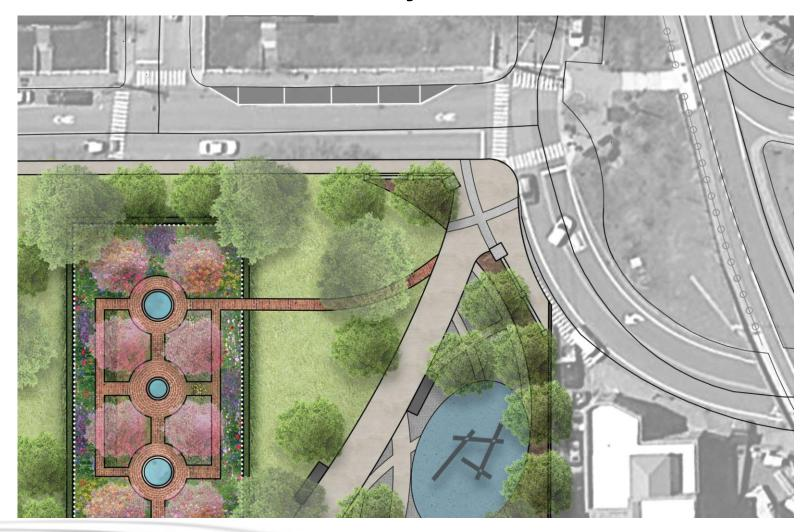
Four Tree Island







Park Entrance at Marcy Street & State Street







Park Entrance at Marcy Street & State Street







Public Art & Play



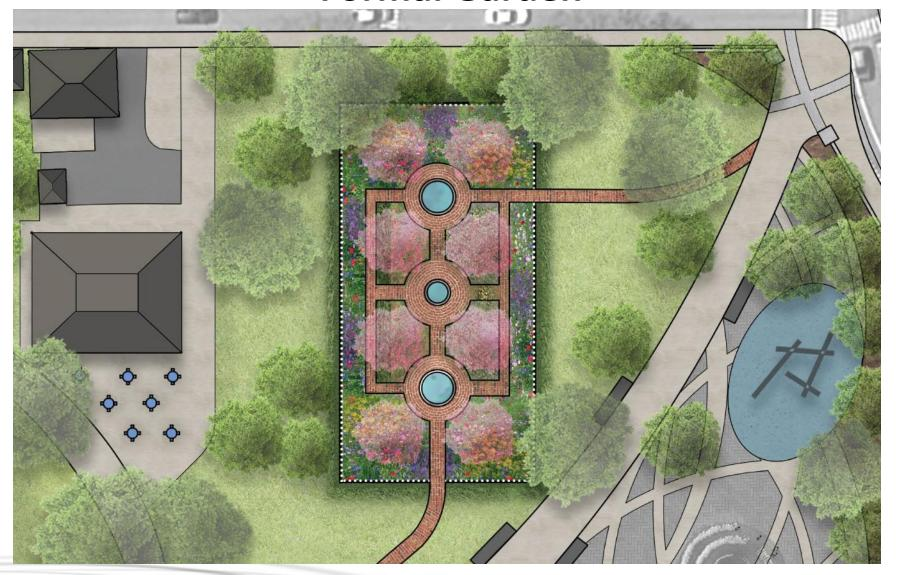








Formal Garden









Formal Garden

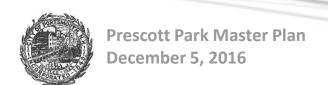






Formal Garden





Hovey Fountain Entrance on Marcy Street







Hovey Fountain Entrance on Marcy Street







Liberty Pole Entrance














Display Gardens







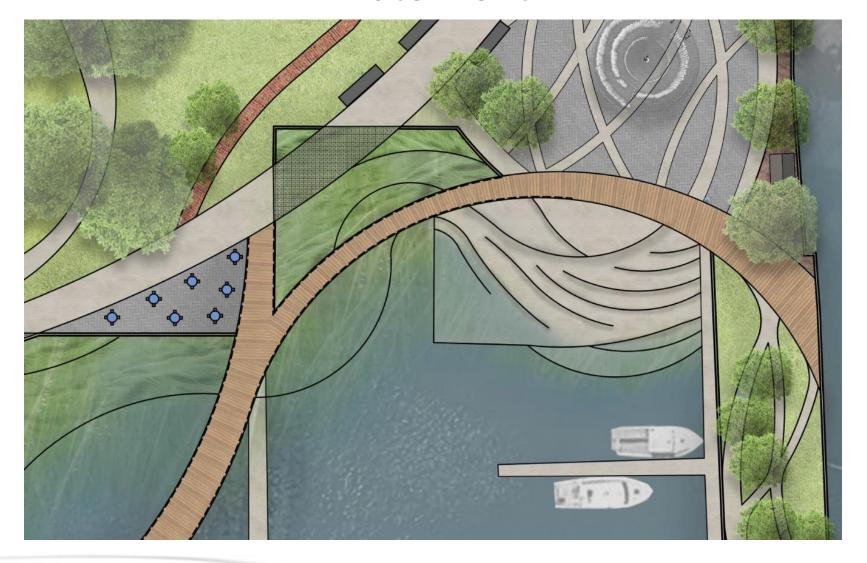
Display Gardens







Waterfront







Waterfront







The Bowl







Stage Facility













Stage Facility

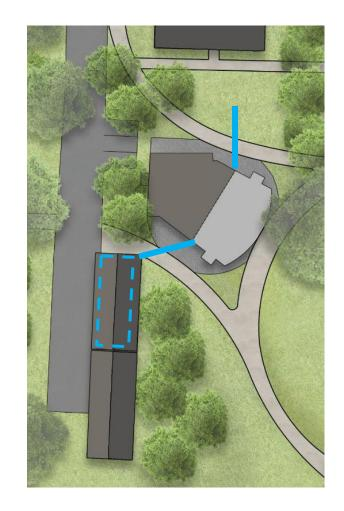




Stage Facility

Portable Stage Considerations

- Back stage area includes ADA access
- Will require use of a portion of the first floor of the Shaw Warehouse for dressing rooms and bathrooms.
- Screening at the sides of the stage
- Set up and take down
- Off-season storage
- Portable sound booth





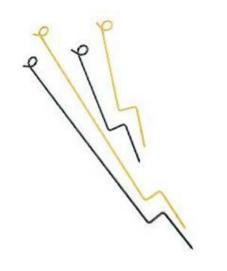
Crowd Control









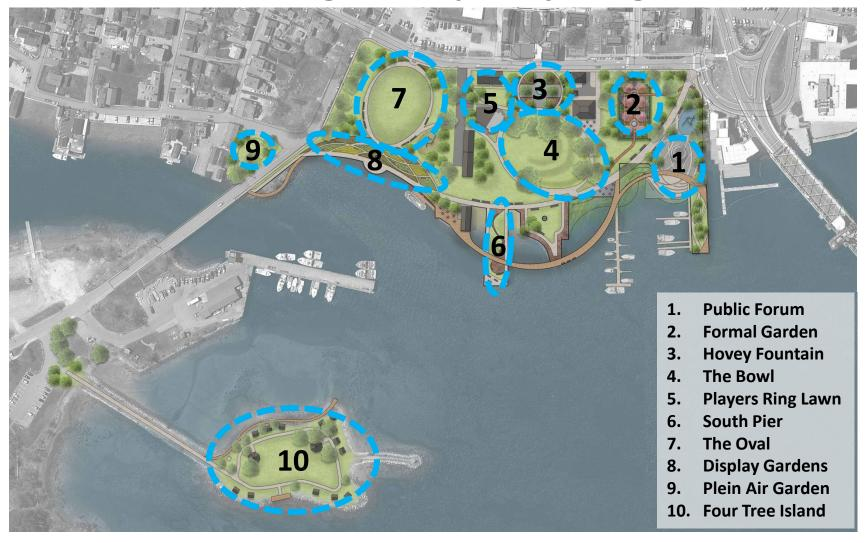








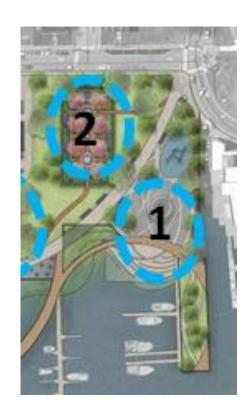
Park Usage & Capacity Diagrams







Public Forum & Formal Garden



Formal Garden

Photography permitting only

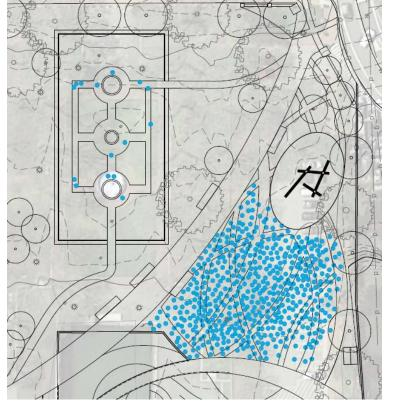
12,000 SF

10 person capacity

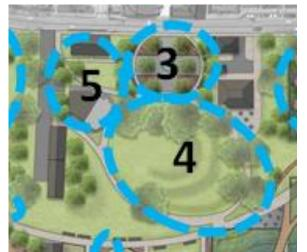
Public Forum

10,000 SF

500 person capacity







Hovey Garden

5,500 SF

50 person capacity

The Bowl

32,000 SF

1,200 person capacity

Players Ring Lawn


2,700 SF

100 person capacity

Hovey Garden, The Bowl & Players Ring Lawn



DESIGN STUDIO



7 9 8

The Great Lawn, Display Gardens & Plein Air Garden

The Great Lawn

29,000 SF

600 person capacity

Display Gardens

2,000 SF

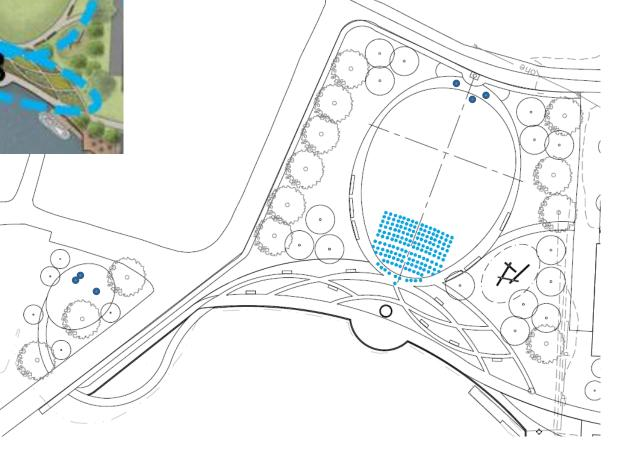
40 person capacity

Plein Air Garden

3,700 SF

30 person capacity

Prescott Park Master Plan December 5, 2016

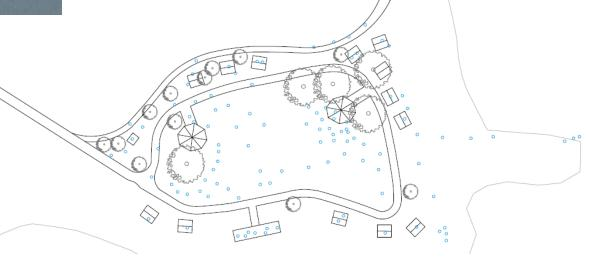




Four Tree Island



Four Tree Island
63,000 SF
200 person capacity








- Costs will be significant (whatever plan is adopted)
- Maintenance has been deferred
- Infrastructure needs are great





Areas and quantities are large
 9-10 Acres | 1,500 LF +/- of street edge | 1,700 LF +/- of river edge
 40,000-80,000 SF of pavements





Costs may be correspondingly large
 Simple Lawn = \$2/SF | Asphalt = \$5/SF | Concrete = \$8-10/SF
 Mid-level Pavement = \$18/SF | High End Pavement = \$25/SF







Total Potential Renovation Cost \$10-\$50/SF

Prescott Park Proper: 320,000 SF

Four Tree Island: 68,000 SF





Phasing

Key Considerations

Urgency of Repair | Community Preferences | Geography Building Momentum | Funding Sources | Funding Amount Scope of Work | Type of Construction







Phasing







Phasing











Style Sheet





Conclusion Questions / Answers



