TJ NOONAN HOERMAN RESIDENCE

Quote #: 3RMUWJP

A Proposal for Window and Door Products prepared for: **Job Site:** 00000

Shipping Address: BROCKS PLYWOOD SALES 298 NORTH MAIN ST ROCHESTER, NH 03867



JOE LASSONDE BROCKS PLYWOOD SALES 298 N MAIN STREET ROCHESTER, NH 03867 Phone: (603) 332-4065

Email: jlassonde@brocksonline.com

This report was generated on 2/27/2020 9:37:12 AM using the Marvin Order Management System, version 0003.01.01 (Current). Price in USD. Unit availability and price are subject to change. Dealer terms and conditions may apply.

Project Description:

56 DENNETT STREET - PORTSMOUTH, NH.

THIS PROPOSAL FEATURES MARVIN ELEVATE REPLACEMENT WINDOWS (FORMERLY KNOW AS INTEGRITY WOOD ULTREX). A FEW MARVIN SIGNATURE CLAD ULTIMATE UNITS WERE USED WHERE ELEVATE UNITS COULD NOT MEET THE DESIRED SPEC.

Featuring products from:

MARVIN®

UNIT SUMMARY

The following is a schedule of the windows and doors for this project. For additional unit details, please see Line Item Quotes.

Additional charges, tax or Terms and Conditions may apply. Detail pricing is per unit.

NUME	BER OF LINES: 20		TOTAL UNIT QTY: 23	
LINE 1	Mark Unit Dining Room Inside Left	PRODUCT LINE Elevate	ITEM Double Hung Insert IO 27 9/16" X 52 3/4" Entered as	QTY 1
2	DINING ROOM INSIDE RIGHT	Elevate	Inside Opening 27 9/16" X 52 3/4" Double Hung Insert IO 27 1/2" X 52 3/4" Entered as	1
3	REAR OF DINING ROOM	Elevate	Inside Opening 27 1/2" X 52 3/4" Double Hung Insert IO 30 3/4" X 44 3/4" Entered as	1
4	HALF BATH	Elevate	Inside Opening 30 3/4" X 44 3/4" Casement RO 29" X 55" Entered as	1
5	LIVING ROOM RIGHT	Elevate	FS 28" X 54 1/2" Double Hung Insert IO 28 1/8" X 54 7/8" Entered as	1
6	LIVING ROOM LEFT	Elevate	Inside Opening 28 1/8" X 54 7/8" Double Hung Insert IO 28 1/4" X 54 7/8" Entered as	1
7	FAMILY ROOM	Ultimate	Inside Opening 28 1/4" X 54 7/8" Casement Narrow Frame IO 35" X 37 5/8"	1
8	FAMILY ROOM SIDE	Elevate	Entered as Inside Opening 35" X 37 5/8" Double Hung Insert IO 19 1/2" X 44 3/4"	1
9	KITCHEN	Elevate	Entered as Inside Opening 19 1/2" X 44 3/4" Glider RO 59 1/2" X 27 3/4" Entered as	1
10	MASTER BEDROOM LEFT	Elevate	FS 58 1/2" X 27 1/4" Double Hung Insert IO 28 1/8" X 44 3/8" Entered as	1
11	MASTER BEDROOM RIGHT	Elevate	Inside Opening 28 1/8" X 44 3/8" Double Hung Insert IO 28 1/8" X 44 3/8" Entered as	1
12	2ND FLOOR HALLWAY	Elevate	Inside Opening 28 1/8" X 44 3/8" Double Hung Insert IO 28 1/8" X 44 3/8" Entered as	1
13	GUEST BEDROOM LEFT	Elevate	Inside Opening 28 1/8" X 44 3/8" Double Hung Insert IO 28 1/2" X 44 3/8" Entered as Inside Opening 28 1/2" X 44 3/8"	1
OMS Ve	er. 0003.01.01 (Current)		Processed on: 2/27/2020 9:37:12 AM	

14	guest Bedroom Right	Elevate	Double Hung Insert IO 28 1/8" X 44 3/8" Entered as	1
15	GUEST BEDROOM CLOSET	Elevate	Inside Opening 28 1/8" X 44 3/8" Double Hung Insert IO 23 1/2" X 44 3/8" Entered as	1
16	3/4 BATH	Elevate	Inside Opening 23 1/2" X 44 3/8" Double Hung Insert IO 27" X 43 1/2" Entered as	1
17	MASTER BATH	Elevate	Inside Opening 27" X 43 1/2" Double Hung Insert IO 27" X 43 1/2" Entered as Inside Opening 27" X 43 1/2"	1
18	3RD FLOOR FULL BATH	Elevate	Double Hung Insert IO 31 1/4" X 36 3/4" Entered as Inside Opening 31 1/4" X 36 3/4"	1
19	3RD FLOOR BED	Elevate	Double Hung Insert IO 31 1/4" X 36 3/4" Entered as Inside Opening 31 1/4" X 36 3/4"	1
20	GABLE ENDS 3RD FLOOR	Ultimate	Double Hung Insert G2 IO 18" X 30 3/4" Entered as Inside Opening 18" X 30 3/4"	4

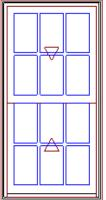
LINE ITEM QUOTES

The following is a schedule of the windows and doors for this project. For additional unit details, please see Line Item Quotes. Additional charges, tax or Terms and Conditions may apply. Detail pricing is per unit.

Line #1	Mark Unit: DINING ROOM INSIDE LEFT			
Qty: 1				
Oty: 1	Stone White Exterior White Interior Elevate Double Hung Insert Inside Opening 27 9/16" X 52 3/4" 8 Degree Frame Bevel Top Sash Stone White Exterior White Interior IG Low E2 w/Argon Stainless Perimeter and Spacer B 7/8" SDL - With Spacer Bar - Stainle Rectangular 3W2H Stone White Exterior White Interior IG Low E2 w/Argon Stainless Perimeter and Spacer B 7/8" SDL - With Spacer Bar - Stainle Rectangular 3W2H Stone White Exterior White Interior IG Low E2 w/Argon Stainless Perimeter and Spacer B 7/8" SDL - With Spacer Bar - Stainle Rectangular 3W2H Stone White Ext - White Int White Weather Strip Package 1 Brass Sash Lock Evering Aluminum Screen 1 Brass Sash Lock	ar ess ess enot be accurately represented epresentative for exact specif		
				Initiala roguined
				Initials required

Seller:

Line #2 Oty: 1	Mark Unit: DINING ROOM INSIDE RIGHT		
MARVIN®	Stone White Exterior White Interior Elevate Double Hung Insert Inside Opening 27 1/2" X 52 3/4" 8 Degree Frame Bevel		
	Top Sash Stone White Exterior White Interior		
	IG Low E2 w/Argon Stainless Perimeter and Spacer B 7/8" SDL - With Spacer Bar - Stainle Rectangular 3W2H Stone White Ext - White Int		



As Viewed From The Exterior Entered As: IO FS 27 1/8" X 53 1/8" IO 27 1/2" X 52 3/4" Egress Information Width: 23 15/32" Height: 21 5/64" Net Clear Opening: 3.43 SqFt

Bottom Sash Stone White Exterior White Interior IG Low E2 w/Argon Stainless Perimeter and Spacer Bar 7/8" SDL - With Spacer Bar - Stainless Rectangular 3W2H Stone White Ext - White Int White Weather Strip Package 1 Brass Sash Lock Exterior Aluminum Screen Stone White Surround Charcoal Fiberglass Mesh 3 1/4" Jambs Thru Jamb Installation Existing Sill Angle 8 1" Frame Expander ***Frame Expander Ship Loose ***Note: Divided lite cut alignment may not be accurately represented in the OMS drawing. Please consult your local representative for exact specifications. ***Note: Unit Availability and Price is Subject to Change

Initials required



	Mark Unit: REAR OF DINING ROOM		
Qty: 1			
MARVIN ©		ar 255 not be accurately represented in the epresentative for exact specification:	

Seller: _____

Line #4	Mark Unit: HALF BATH		
Oty: 1 MARVIN © As Viewed F Entered As: FS FS 28" X 54 1/2" RO 29" X 55" Egress Information	Stone White Exterior White Interior Elevate Casement - Stationary Frame Size 28" X 54 1/2" Standard CN Width 29 Rough Opening 29" X 55" Stone White Exterior White Interior IG - 1 Lite Low E2 w/Argon Stainless Perimeter Bar 4 9/16" Jambs Thru Jamb Installation ***Note: Unit Availability and F	Price is Subject to Change	Initials required Seller: Buyer:
No Egress Informatio	Mark Unit: LIVING ROOM RIGHT		
MARVIN Constraints As Viewed R As Viewed R Entered As: 10 FS 27 3/4" X 55 1/4" IO 28 1/8" X 54 7/8" Egress Information Width: 24 3/32" He Net Clear Opening: 3	Elevate Double Hung Insert Inside Opening 28 1/8" X 54 7/8 8 Degree Frame Bevel Top Sash Stone White Exterior White Interior IG Low E2 w/Argon Stainless Perimeter and 7/8" SDL - With Spacer Ba Rectangular 3W2H Stone White Exterior White Interior IG Low E2 w/Argon Stainless Perimeter and 7/8" SDL - With Spacer Ba Rectangular 3W2H Stone White Exterior White Interior IG Low E2 w/Argon Stainless Perimeter and 7/8" SDL - With Spacer Ba Rectangular 3W2H Stone White Ext - White Ir White Weather Strip Packag 1 Brass Sash Lock Evtraior A luming Screen	Spacer Bar r - Stainless nt Spacer Bar r - Stainless nt je	

***Note: Divided lite cut alignment may not be accurately represented in the OMS drawing. Please consult your local representative for exact specifications. ***Note: Unit Availability and Price is Subject to Change


Initials required

Seller: _____

Buyer: _____

Seller: _____

Line #7 Qty: 1	Mark Unit: FAMILY ROOM		
MARVIN (Stone White Clad Exterior Painted Interior Finish - White - Pine Interi Back Prime Ultimate Casement Narrow Frame - Statio Inside Opening 35" X 37 5/8" 8 Degree Frame Bevel Stone White Clad Sash Exterior Painted Interior Finish - White - Pine IG Low E2 w/Argon	nary	



As Viewed From The Exterior

Entered As: IO FS 34 5/8" X 37 9/16" IO 35" X 37 5/8" **Egress Information**

No Egress Information available.

Stainless Perimeter and Spacer Bar 7/8" SDL - With Spacer Bar - Stainless Victorian Prairie - Special Cut 4W4H 13 Rect Lites 6 35/64" X 7 9/32" Corner DLO Stone White Clad Ext - Painted Interior Finish - White - Pine Int Ogee Interior Glazing Profile Standard Bottom Rail White Weather Strip Solid Wood Covers 2 3/16" Jambs No Installation Method ***Note: The overall frame depth will be 1 1/16" larger than the jamb size shown above. For example, a 3 1/4" overall frame depth will have a 2 3/16" jamb.

***Note: Unit Availability and Price is Subject to Change

Initials required

Seller: ____

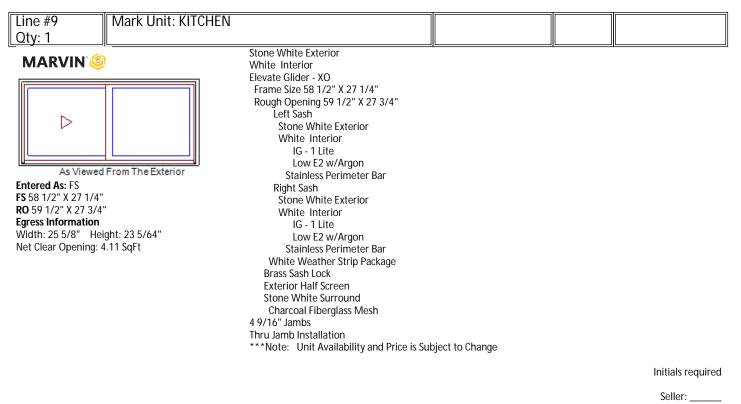
Buyer: ____

Line #8 Qty: 1	Mark Unit: FAMILY ROOM SIDE		
		ess ar ess not be accurately representer epresentative for exact specif	Initials required
			in iteration of the second second

Seller: ____

OMS Ver. 0003.01.01 (Current) Product availability and pricing subject to change.

Architectural Project Number:



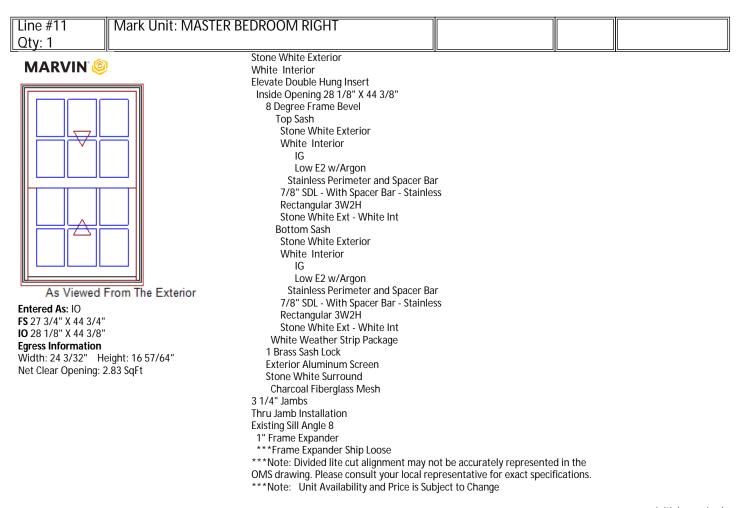
Line #10	Mark Unit: MASTER BEDROOM LEFT		
Qty: 1	Stone White Exterior		
MARVIN 🧐	White Interior		
	Elevate Double Hung Insert		
	Inside Opening 28 1/8" X 44 3/8"		
	8 Degree Frame Bevel		
	Top Sash		
	Stone White Exterior		
	White Interior		
	IG Low 52 w/Argon		
	Low E2 w/Argon Stainless Perimeter and Spacer I	Dor	
	7/8" SDL - With Spacer Bar - Stain		
	Rectangular 3W2H	633	
	Stone White Ext - White Int		
	Bottom Sash		
	Stone White Exterior		
	White Interior		
	IG		
	Low E2 w/Argon	_	
As Viewed F	From The Exterior Stainless Perimeter and Spacer I		
Entered As: IO	7/8" SDL - With Spacer Bar - Stain Rectangular 3W2H	less	
FS 27 3/4" X 44 3/4"	Stone White Ext - White Int		
IO 28 1/8" X 44 3/8"	White Weather Strip Package		
Egress Information	1 Pross Sash Lock		
Width: 24 3/32" He	Eight: 16.57/64" Exterior Aluminum Screen		
Net Clear Opening: 2	Stone White Surround		
	Charcoal Fiberglass Mesh		
	3 1/4" Jambs		
	Thru Jamb Installation		
	Existing Sill Angle 8		
	1" Frame Expander		
	***Frame Expander Ship Loose		

***Note: Divided lite cut alignment may not be accurately represented in the OMS drawing. Please consult your local representative for exact specifications. ***Note: Unit Availability and Price is Subject to Change

Initials required

Seller: _____

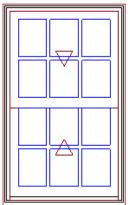
Buyer: _____



Initials required

Seller: _____

Stone White Exterior White Interior Elevate Double Hung Insert Inside Opening 28 1/8" X 44 3/8" 8 Degree Frame Bevel Top Sash Stone White Exterior White Interior	Line #12 Oty: 1	Mark Unit: 2ND FLOOR HALLWAY		
Low E2 w/Argon	MARVIN	White Interior Elevate Double Hung Insert Inside Opening 28 1/8" X 44 3/8" 8 Degree Frame Bevel Top Sash Stone White Exterior White Interior IG		



As Viewed From The Exterior Entered As: IO FS 27 3/4" X 44 3/4" IO 28 1/8" X 44 3/8" Egress Information Width: 24 3/32" Height: 16 57/64" Net Clear Opening: 2.83 SqFt

Stainless Perimeter and Spacer Bar 7/8" SDL - With Spacer Bar - Stainless Rectangular 3W2H Stone White Ext - White Int Bottom Sash Stone White Exterior White Interior IG Low E2 w/Argon Stainless Perimeter and Spacer Bar 7/8" SDL - With Spacer Bar - Stainless Rectangular 3W2H Stone White Ext - White Int White Weather Strip Package 1 Brass Sash Lock Exterior Aluminum Screen Stone White Surround Charcoal Fiberglass Mesh 3 1/4" Jambs Thru Jamb Installation Existing Sill Angle 8 1" Frame Expander ***Frame Expander Ship Loose ***Note: Divided lite cut alignment may not be accurately represented in the OMS drawing. Please consult your local representative for exact specifications. ***Note: Unit Availability and Price is Subject to Change

Initials required

Seller: _____

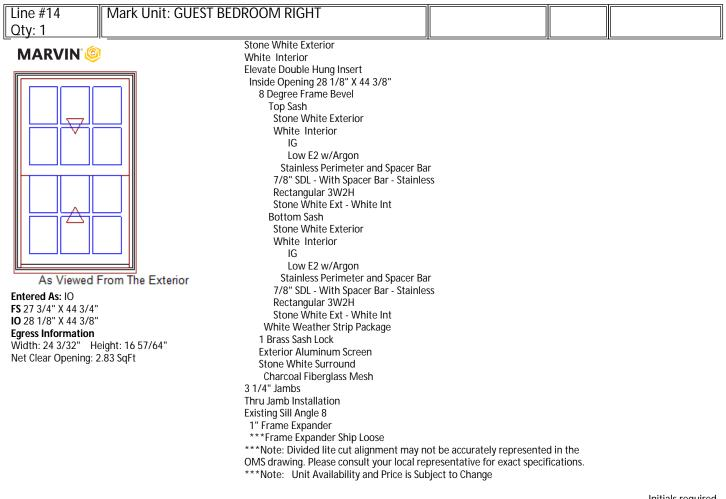
Line #13	Mark Unit: GUEST BEDROOM LEFT		
Qty: 1			
	 Elevate Double Hung Insert Inside Opening 28 1/2" X 44 3/8" 8 Degree Frame Bevel Top Sash Stone White Exterior White Interior IG Low E2 w/Argon Stainless Perimeter and Spacer 7/8" SDL - With Spacer Bar - Stai Rectangular 3W2H Stone White Exterior White Interior IG Low E2 w/Argon Stainless Perimeter and Spacer 7/8" SDL - With Spacer Bar - Stai Rectangular 3W2H Stone White Exterior White Interior IG Low E2 w/Argon Stainless Perimeter and Spacer 7/8" SDL - With Spacer Bar - Stai Rectangular 3W2H Stone White Ext - White Int White Weather Strip Package 1 Brass Sash Lock Exterior Aluminum Screen Stone White Surround Charcoal Fiberglass Mesh 3 1/4" Jambs Thru Jamb Installation Existing Sill Angle 8 1" Frame Expander ***Frame Expander ***Frame Expander Ship Loose ***Note: Divided lite cut alignment ma OMS drawing. Please consult your local 	nless Bar nless y not be accurately represente representative for exact speci	

***Note: Unit Availability and Price is Subject to Change

Initials required

Seller: _____

Buyer: _____



Initials required

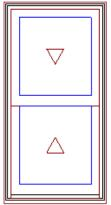
Seller: _____

Line #15 Qty: 1	Mark Unit: GUEST BEDROOM CLOSET			
MARVIN®	Stone White Exterior White Interior Elevate Double Hung Insert Inside Opening 23 1/2" X 44 3/8" 8 Degree Frame Bevel Top Sash Stone White Exterior White Interior IG - 1 Lite Low E2 w/Argon	<u> </u>	[]	<u> </u>
	Stainless Perimeter Bar Bottom Sash			

Initials required

Seller:

Buyer: ____



As Viewed From The Exterior

Entered As: IO FS 23 1/8" X 44 3/4" IO 23 1/2" X 44 3/8" Egress Information Width: 19 15/32" Height: 16 57/64" Net Clear Opening: 2.28 SqFt

Line #16 Mark Unit: 3/4 BATH Qty: 1 Stone White Exterior MARVIN® White Interior Elevate Double Hung Insert Inside Opening 27" X 43 1/2" 8 Degree Frame Bevel Glass Add For All Sash Top Sash Stone White Exterior White Interior IG - 1 Lite Tempered Low E2 w/Argon Stainless Perimeter Bar Bottom Sash Stone White Exterior White Interior IG - 1 Lite Tempered Low E2 w/Argon Stainless Perimeter Bar White Weather Strip Package 1 Brass Sash Lock As Viewed From The Exterior **Exterior Aluminum Screen** Entered As: IO Stone White Surround FS 26 5/8" X 43 7/8" Charcoal Fiberglass Mesh IO 27" X 43 1/2" 3 1/4" Jambs **Egress Information** Thru Jamb Installation Width: 22 31/32" Height: 16 29/64" Net Clear Opening: 2.62 SqFt **Existing Sill Angle 8** 1" Frame Expander ***Frame Expander Ship Loose ***Note: Unit Availability and Price is Subject to Change

Stone White Exterior White Interior IG - 1 Lite Low E2 w/Argon Stainless Perimeter Bar White Weather Strip Package

***Frame Expander Ship Loose

***Note: Unit Availability and Price is Subject to Change

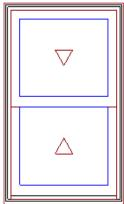
1 Brass Sash Lock Exterior Aluminum Screen Stone White Surround Charcoal Fiberglass Mesh

3 1/4" Jambs Thru Jamb Installation **Existing Sill Angle 8** 1" Frame Expander

Initials required

Seller: ____

Line #17 Oty: 1	Mark Unit: MASTER BATH		
	Stone White Exterior		,
	White Interior Elevate Double Hung Insert		



As Viewed From The Exterior Entered As: IO FS 26 5/8" X 43 7/8" IO 27" X 43 1/2" Egress Information Width: 22 31/32" Height: 16 29/64" Net Clear Opening: 2.62 SqFt

Inside Opening 27" X 43 1/2" 8 Degree Frame Bevel Glass Add For All Sash Top Sash Stone White Exterior White Interior IG - 1 Lite Tempered Low E2 w/Argon Stainless Perimeter Bar Bottom Sash Stone White Exterior White Interior IG - 1 Lite Tempered Low E2 w/Argon Stainless Perimeter Bar White Weather Strip Package 1 Brass Sash Lock Exterior Aluminum Screen Stone White Surround Charcoal Fiberglass Mesh 3 1/4" Jambs Thru Jamb Installation Existing Sill Angle 8 1" Frame Expander ***Frame Expander Ship Loose ***Note: Unit Availability and Price is Subject to Change

Initials required

Seller: _____

Buyer: _____

Line #18	Mark Unit: 3RD F	LOOR FULL BATH		
Qty: 1				
	J[L			
MARVIN®	ה	Stone White Exterior		
IVIAK V IIN 唆	<u>1</u>	White Interior		
		Elevate Double Hung Insert		
]	Inside Opening 31 1/4" X 36 3/4"		
		8 Degree Frame Bevel		
		Glass Add For All Sash		
		Top Sash		
		Stone White Exterior		
		White Interior		
		IG - 1 Lite		
	, IM	Tempered Low E2 w/Argon		
		Stainless Perimeter Bar		
		Bottom Sash		
		Stone White Exterior		
		White Interior		
		IG - 1 Lite		
		Tempered Low E2 w/Argon		
	, IM	Stainless Perimeter Bar		
		White Weather Strip Package		
As Viewed	From The Exterior	1 Brass Sash Lock		
		Exterior Aluminum Screen		
Entered As: 10		Stone White Surround		
FS 30 7/8" X 37 1/8"		Charcoal Fiberglass Mesh		
IO 31 1/4" X 36 3/4"		3 1/4" Jambs		
Egress Information		Thru Jamb Installation		
Width: 27 7/32" H	eignt: 13 5/64	Existing Sill Angle 8		
Net Clear Opening: 2	2.47 SQFT	1" Frame Expander		
		***Frame Expander Ship Loose		
		***Note: Unit Availability and Price is S	ubiect to Change	
		······································	,	
				Initials required

Seller: _____

Buyer: _____

Page 14 of 17

		1]
Line #19 Mark Unit: 3RI	D FLOOR BED		
Oty: 1			
	Charles Millette Fastanian		
MARVIN 🧐	Stone White Exterior		
	White Interior		
	Elevate Double Hung Insert		
	Inside Opening 31 1/4" X 36 3/4"		
	8 Degree Frame Bevel		
	Glass Add For All Sash		
	Top Sash		
	Stone White Exterior		
Ť III	White Interior		
	IG - 1 Lite		
Tempered Low E2 w/Argon			
	Stainless Perimeter Bar		
	Bottom Sash		
	Stone White Exterior		
	White Interior		
	IG - 1 Lite		
	Tempered Low E2 w/Argon		
	Stainless Perimeter Bar		
	White Weather Strip Package 1 Brass Sash Lock		
As Viewed From The Exterior			
Entered As: IO	Exterior Aluminum Screen		
FS 30 7/8" X 37 1/8"	Stone White Surround		
IO 31 1/4" X 36 3/4"	Charcoal Fiberglass Mesh		
Egress Information	3 1/4" Jambs		
Width: 27 7/32" Height: 13 5/64"	Thru Jamb Installation		
Net Clear Opening: 2.47 SqFt	Existing Sill Angle 8		
Hot oldar oponing. 2.47 oqi t	1" Frame Expander		
	***Frame Expander Ship Loose		
	***Note: Unit Availability and Price is Sul	bject to Change	

Initials required

Seller: _____

Line #20	Mark Unit: GABLE ENDS 3RD FLOOR		
Qty: 4			
	Stone White Clad Exterior		
MARVIN 🧐	Painted Interior Finish - White - Pine Interior		
	Back Prime		
	Ultimate Double Hung Insert G2		
	Inside Opening 18" X 30 3/4"		
	8° Degree Frame Bevel		
	Glass Add For All Sash/Panels		
	Top Sash		
	Stone White Clad Sash Exterior		
	Painted Interior Finish - White - Pine S	ash Interior	
	IG		
	Tempered Low E2		
	Stainless Perimeter and Spacer Bar		
	7/8" SDL - With Spacer Bar - Stainless		
	Rectangular - Special Cut 2W2H		
	Stone White Clad Ext - Painted Interior	r Finish - White - Pine Int	
	Ogee Interior Glazing Profile		
	Bottom Sash		
	Stone White Clad Sash Exterior		
As Viewed F	rom The Exterior Painted Interior Finish - White - Pine S	ash Interior	
Entered As: IO	IG		
FS 17 5/8" X 31 1/64	Tempered Low E2		
IO 18" X 30 3/4"	Stainless Perimeter and Spacer Bar		
Egress Information	7/8" SDL - With Spacer Bar - Stainless		
Width: 13 15/16" +	eight: 10 29/64" Rectangular - Special Cut 2W1H	r Finish White Dine Int	
	Stone White Clad Ext - Painted Interior	r Finish - White - Pine Int	
OMS Ver. 0003.01	D1 (Current) Processed on: 2/27/2020 9:37:12	AM	Page 15 of 17

Net Clear Opening: 1.01 SqFt

Ogee Interior Glazing Profile White Interior Weather Strip Package White Exterior Weather Strip Package Brass Sash Lock Brass Top Sash Strike Plate Assembly Color Aluminum Screen Stone White Surround Charcoal Fiberglass Mesh ***Screen/Combo Ship Loose

3 1/4" Jambs ***Note: Unit Availability and Price is Subject to Change

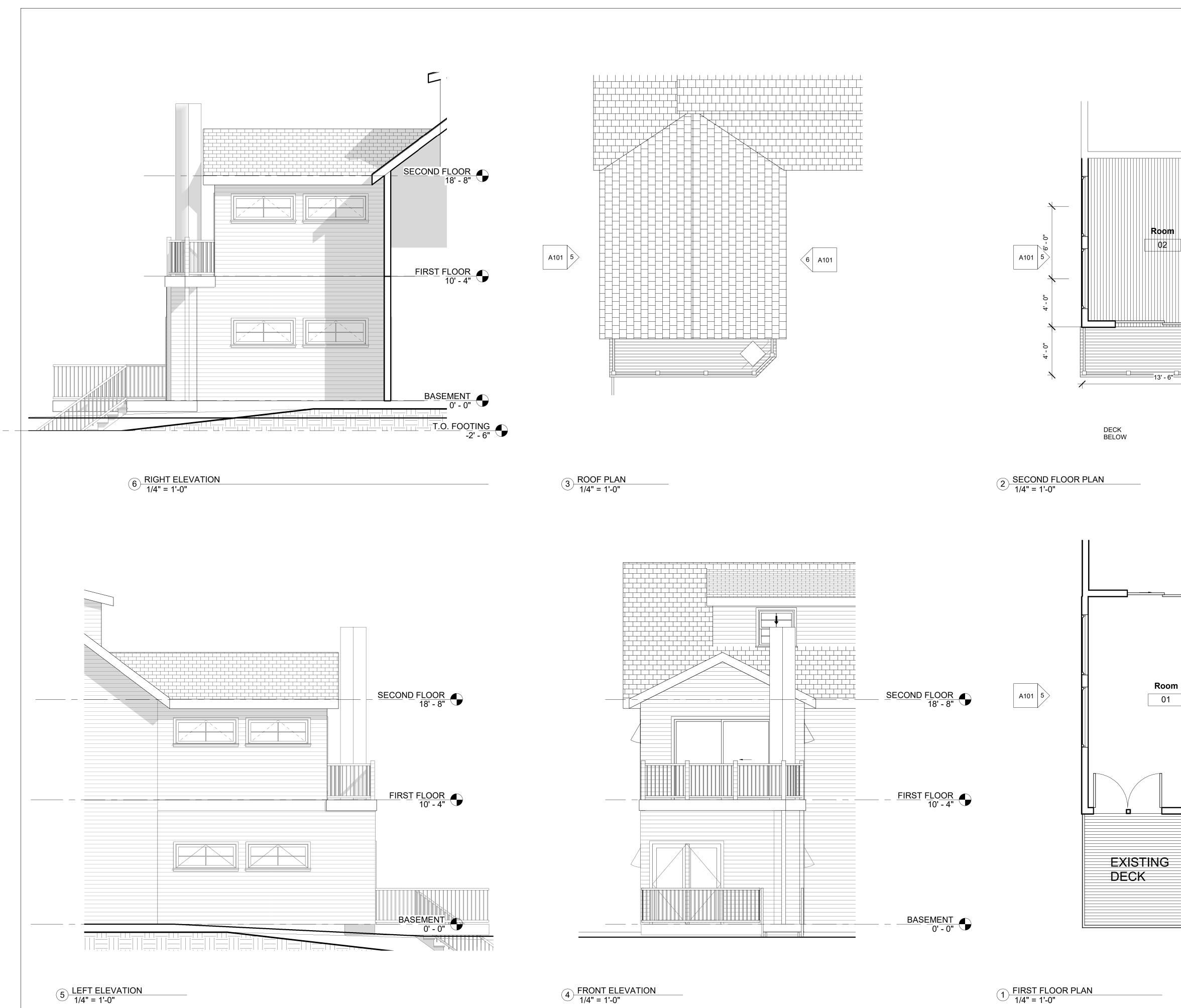
Initials required

Seller: ____

PURCHASE APPROVAL/SIGN OFF

I have reviewed all line item quotes in detail and agree that the product specifications and pricing are accurate, and I approve the project for order. I acknowledge that additional charges, tax or Terms and Conditions may apply.

BUYER:			
Signature:	 	 	
Title:	 	 	
Date:	 	 	
SELLER:			
Signature:	 	 	
Title:	 	 	
Date:	 		




ARCHITECT SAAK DESIGN, P ARCHITECTURE URBAN DESIGN (603) 969-6711 NICK@ISAAKDESIGN www.isaakdesign	& .сом
CONSULTANT: CONSULTANT Address Address	
Phone e-mail CONSULTANT: CONSULTANT	
Address Address Phone e-mail CONSULTANT:	
CONSULTANT Address Address Phone e-mail	
ISSUE:	
HOERMA RESIDENC	
FIRST FLO PLAN	
Project number Date Drawn by	2006 02.16.20 NI
N N Checked by A101	NI


11:11

ö

Existing Conditions: 56 Dennett St.



Existing Conditions: 56 Dennett St.



Existing Conditions: 56 Dennett St.

